1 2		Chapter 13. Livelihoods and Poverty
3 4		nating Lead Authors Olsson (Sweden), Maggie Opondo (Kenya), Petra Tschakert (USA)
5 6 7 8 9	<b>Lead A</b> Arun A (Sudan)	uthors grawal (USA), Siri Eriksen (Norway), Shiming Ma (China), Tom Mitchell (UK), Sumaya Zakieldeen
10 11 12		Editors Piguet (Switzerland), Rita Sharma (India)
13 14 15 16		eer Chapter Scientist aijser (Sweden)
17 18	Conten	
19 20		ze Summary
21 22	13.1.	Scope, Delineations, and Definitions: Livelihoods, Poverty, and Inequality
23 24 25 26	13.2.	Livelihoods, Poverty, and Inequality: Salient Features 13.2.1. Livelihoods 13.2.1.1.Dynamic Livelihoods 13.2.1.2.Multiple Stressors
27 28 29 30 31		<ul> <li>13.2.2. Dimensions of Poverty</li> <li>13.2.2.1. Framings</li> <li>13.2.2.2. Measuring Poverty</li> <li>13.2.2.3. Geographic Distribution and Trends of the World's Poor</li> <li>13.2.2.4. Spatial and Temporal Scales of Poverty</li> </ul>
32 33 34		<ul><li>13.2.3. Inequality and Marginalization</li><li>13.2.4. Interactions between Livelihoods, Poverty, Inequality, and Climate Change</li></ul>
35 36 37 38 39 40 41	13.3.	Assessment of Climate Change Impacts on Livelihoods and Poverty 13.3.1. Evidence of Observed Climate Change Impacts on Livelihoods and Poverty 13.3.1.1.Impacts on Livelihood Assets and Human Capabilities 13.3.1.2.Impacts on Livelihood Dynamics 13.3.1.3.Impacts on Poverty Dynamics: Transient and Chronic Poverty 13.3.1.4.Critical Thresholds, Poverty Traps, and Transformations 13.3.1.5.Implications for Inequality
42 43 44 45 46		<ul> <li>13.3.2. Understanding Future Impacts of Climate Change on Livelihoods and Poverty</li> <li>13.3.2.1. Anticipated Impacts on Economic Growth, Agricultural Productivity, and Living Space</li> <li>13.3.2.2. Implications for Livelihood Assets and Poverty Dynamics</li> <li>13.3.2.3. Critical Thresholds, Poverty Traps, and Impacts on Transient and Chronic Poverty</li> <li>13.3.3. Implications for Development, Sustainability, and Justice</li> </ul>
47 48 49 50 51 52 53 54	13.4.	<ul> <li>Assessment of Impacts of Climate Change Responses on Livelihoods and Poverty</li> <li>13.4.1. Mitigation Responses</li> <li>13.4.1.1. The Clean Development Mechanism (CDM) – Focus on Reforestation and Carbon Sequestration</li> <li>13.4.1.2. Reduction of Emissions from Deforestation and Forest Degradation (REDD+)</li> <li>13.4.1.3. Voluntary Carbon Offsets</li> <li>13.4.1.4. Biofuel Production and Large-Scale Land Acquisitions</li> </ul>

1		13.4.2.	Adaptation Responses
2 3			13.4.2.1. Insurance Schemes 13.4.2.2. Humanitarian Aid as Part of Climate Change Adaptation
4			13.4.2.3. Household and Community Responses
5			15.4.2.5. Household and Community Responses
6 7	13.5.	Evidenc Respons	e of the Interaction between Poverty Alleviation Measures, Climate Change, and Climate Change
8			Millennium Development Goals
8 9			Social Protection Programs
10			Energy Access and Poverty Reduction
11		15.5.5.	Lifergy Access and Foverty Reduction
12	13.6.	Synthes	is and Research Gaps
13			
14	Frequ	ently Aske	d Questions
15	D C		
16	Refer	ences	
17			
18	<b>F</b>	- 4 G	
19 20	Exect	itive Sumn	nary
20	This	hanter disc	usses the concepts of livelihoods, poverty, and inequality, recognizing that poverty and the lives of
21			with climate change in multi-faceted and cross-scalar ways. It examines how current and projected
23	1		limate change and responses to climate change affect livelihoods and poverty. The IPCC Fourth
24	-		ort stated that poor and marginalized populations are likely to suffer and will continue to suffer
25			y from the impacts of climate change. The lack of an in-depth assessment justifies this new chapter.
26		r	y
27	There	e is ample o	evidence that poor people's lives and livelihoods are already affected by climate change. Many
28	of the	e experienc	ed climate impacts, particularly in terms of increased rainfall and temperature variability,
29		•	imatic events not easily detected by standard meteorological observations (high confidence).
30			nge affects poor people's lives directly through gradual shifts in seasonality and extreme weather mpacts on food production, and indirectly by affecting access to food. [13.2.4, 13.3.1]
31 32			any changes may be too subtle to be detected by aggregated (e.g. monthly) observations. [13.3.1]
33			changes are in the form of distribution over time and in magnitude. The time series of climatic
34			are often short and/or incomplete and geographically sparse. [13.3.11, 13.3.1.2]
35	0	USCI Vations	are orten short and/or meoniplete and geographicarly sparse. [15.5.11, 15.5.1.2]
36	Clim	ate change	worsens existing poverty and exacerbates livelihood vulnerability among the poor and
37			hile triggering new vulnerabilities as well as some few possible opportunities. Climate change
38			constitute an additional burden to the poor and act as a threat multiplier, overlaying deep-
39		•	I causes of poverty and inequality that shape vulnerabilities (high confidence).
40			people are equally affected by impacts of climate change, and not all vulnerable populations are
41	р	oor. The in	terplay between climatic and non-climatic stressors determines vulnerability. [13.2.1.2, 13.3.1]
42	• L	ivelihoods	of socially and geographically marginalised persons exposed to persistent inequalities at the inter-
43	S	ection of ag	e, gender, class, and ethnicity are experiencing disproportionate harm from the impacts of climate
44	с	hange. This	s includes many women, children, the elderly, and indigenous populations. [13.2.3, 13.3.1.5]
45	• \	Very scarce	evidence exists that demonstrates positive impacts of climate change on the poor. [13.3.1.4]
46			
47		-	is <i>likely</i> to create new poor and make many transient poor become chronic poor. This applies
48			me countries and middle- to high-income countries (high confidence).
49			e of poverty and inequality in middle- to higher-income countries, impacts of climate change on the
50	-		creased, although comprehensive evidence is absent. [13.2.2.3, 13.2.4, 13.3.1.4, 13.3.1.5]
51			transient to chronic poverty are likely to occur for individuals, households, and populations that face
52	n	nultiple stre	essors, chronic deprivation, and successive erosion of livelihood assets. [13.2.2.4, 13.3.1.3, 13.3.1.4]

The large majority of poor people lack effective response options, which puts them precariously close to
 poverty traps, while more affluent and powerful groups may benefit from climate change and policy responses.
 [13.3.1.5]

# Future impacts of climate change will *likely* slow down the pace of poverty reduction in rural and urban areas across the globe, further erode food security, and jeopardize sustainable development (high confidence).

- Poor countries are expected to experience even greater poverty as a result of future climatic changes, including
- large proportions of the urban poor in developing countries shifting into chronic poverty. [13.3.2.1, 13.3.2.2]
- Most of the world's poor will live in lower middle-income countries while new poverty pockets emerge in high-income nations, posing new challenges to dual climate change and development solutions. [13.2.2.3, 13.3.2]
   Without good governance, there is a risk that climate change response mechanisms promoted as development
- Without good governance, there is a risk that climate change response mechanisms promoted as development
   strategies may exacerbate inequality and multi-dimensional deprivation. [13.3.3]

### Policy responses aimed at climate change mitigation or adaptation *are likely* to result in mixed albeit often detrimental consequences for poor and marginalized populations (medium to high confidence).

- Mitigation efforts such the CDM, REDD+, and land acquisition for food and biofuel production have shown
   mostly negative impacts, often concentrated among marginalized groups in poor countries. [13.4.1]
- Insurance schemes and social protection programs have the potential to reduce poverty, strengthen adaptive
   capacities, and enhance livelihood resilience among vulnerable and marginalized populations. [13.4.2, 13.5]
- Climate change mechanisms such as the CDM or REDD+ will only have marginal effects on poverty reduction unless the conditions that underlie poor people's marginalization are radically altered. [13.4.1, 13.6]
- 22 23 24

25

4 5

6

7

8

### 13.1. Scope, Delineations, and Definitions: Livelihoods, Poverty, and Inequality

26 A better understanding of the impacts of climate change on livelihoods and poverty requires an examination of the 27 complexities of poverty and the lives of the poor as well as the multi-faceted and cross-scalar intersection of poverty 28 and livelihoods with climate change. This chapter covers three overriding issues. First, it discusses the concepts of 29 livelihoods, poverty, and inequality, as well as the interaction of these three under climate change and emerging 30 threats and opportunities. This section presents the multiple interlinkages and complexities, and structural causes of 31 poverty and inequality that shape climate change impacts. Second, it describes current evidence and expected future 32 impacts of climate change on livelihoods and poverty. Impacts considered include both gradual change and extreme 33 events, on urban and rural poor, in low- and middle- to high-income countries. Third, it discusses the impacts of 34 climate change responses on livelihoods and poverty. This part addresses whether responses such as local to national 35 and international policies and measures aimed at climate change mitigation and/or adaptation (e.g., CDM and REDD 36 initiatives insurance instruments,) reduce or further increase harm among poor and marginalized populations.

37

Livelihoods are typically understood as the ensemble of capabilities, assets and activities that are required for a means of living (Chambers and Conway, 1992; Ellis *et al.*, 2003). Livelihoods depend on access to natural, human,

40 physical, financial, social, and cultural capital (assets); the ways in which people combine and transform these

41 assets; the ways people expand their asset base through relationships with other actors; and the ways in which they

- 42 deploy and enhance their capabilities to be and to act, to make lives meaningful, and to negotiate the rules that
- 43 govern the control, use, and transformation of resources (Bebbington, 1999; Scoones and Institute of Development
- 44 Studies, 1998). Livelihoods are dynamic, often pieced together in an attempt to adapt to and change with internal
- 45 and external stressors, yet their ultimate purpose is to transform assets into income, dignity, and agency that improve 46 living conditions.
- 47
- 48 Some livelihoods are directly climate-sensitive, such as smallholder agriculture, seasonal employment in agriculture
- 49 (tea, coffee, sugar), fishing, pastoralism, and forest dwellers. However, non-resource dependent livelihoods
- 50 including urban wage laborers and populations in slums and other informal urban settlements can be equally
- 51 impacted by climate change, both directly through unsafe settlement structure or indirectly through rises in food
- 52 prices. Moreover, children- and female-headed households and other marginalized populations often suffer multiple
- 53 deprivations and inequalities that make them particularly vulnerable to climatic and other stressors rather than
- 54 through their livelihoods *per se*.

1

- 2 Poverty is a complex concept with several and conflicting definitions. We acknowledge the multi-dimensionality of
- 3 poverty and stress multiple deprivations as most limiting in the pursuit of well-being and responses to climate
- 4 change impacts. Poverty and multiple deprivations explain how people's livelihoods are exposed and vulnerable to
- 5 climatic and other stressors. In addition, an understanding of inequality illustrates the reasons why poor people
- 6 remain in risky or unsustainable livelihoods, often despite poverty reduction and human development efforts.
- 7 Poverty is a state in which people do not have enough power to voice their concerns and interests and thereby are
- 8 often excluded from many decision making processes. It is crucial to recognize such marginalization in relation to 9 climate change mitigation and adaptation policies, adaptive capacity, social resilience, and societal transformations.
- 10
- 11 A number of approaches exist to define poverty, yet there is considerable disagreement in terms of framings,
- 12 methodologies, and measurements. Different approaches emphasize different aspects of poverty, either at the
- 13 individual or collective level, including monetary features and accounting methods; capabilities, quality of life, and
- human development; well-being; social exclusion; and participation and other procedural dimensions (Laderchi *et*
- al., 2003). As a counterweight to the income-based poverty measures, the main alternative approaches highlight the
- relational aspects of poverty (Alkire and Foster, 2011; Chen and Ravallion, 2012; Sen, 1976; UNDP, 2011b) and focus on inequality and social protection (Deacon and Cohen, 2011; Haarstad and St Clair, 2011; UNRISD, 2010).
- 18
- This chapter examines linkages and gaps between these various approaches as well as their efficacy to responding to the needs of the poor under a changing climate. In addition to poverty in low-income countries, there is a growing concern about rising poverty and income inequality in middle- and high- income countries (Gower et. al., 2012; OECD, 2011). This chapter aims to assess climate change impacts on livelihoods and poverty by acknowledging structural causes of persistent poverty and inequalities, and the complex intersections of climate change with other
- structural causes of persistent poverty and mequanties, and the complex intersections of enhate change with other stressors. Finally, it describes the limitations of our understanding between climate change, livelihoods, and poverty.
- 26

# 27 13.2. Livelihoods, Poverty, and Inequality: Salient Features 28

This section provides a succinct overview of the salient features of livelihoods, poverty and inequality, as well as the interfaces between these features and climate change. It first describes the dynamics of livelihoods in managing assets and capabilities and the various stressors livelihoods face and respond to, only one of which is climate change. The section then explores the different dimensions of poverty, including its diverse and often contradictory framings, measurements, its geographic distribution, and spatial and temporal scales. Third, it explains how inequality and marginalization perpetuate multi-dimensional poverty, with particular attention to gender and indigenous people. Finally, it shows how livelihoods, poverty, and inequality interact with climate change.

36 37

# 38 13.2.1. Livelihoods 39

40 The concept of livelihoods revolves around the opportunity set afforded by an individual or a household, as defined 41 by their asset endowments and their chosen allocation of those assets across various activities to generate a stream of 42 benefits (Barrett et al., 2001). Livelihoods are often viewed as the main vehicle to satisfy basic human needs. 43 Individual capabilities are crucial for enhancing people's ability to be agents of change, a prerequisite for poverty 44 alleviation (Sen, 1981). Yet basic needs, livelihoods, and capabilities, particularly among poor and disenfranchised 45 populations, are increasingly threatened and eroded by the adverse impacts of climate change and variability, and 46 compounded by other, non-climatic stressors (Adger, 2010; Leary, 2008; Quinn et al., 2011; UNDP (United Nations 47 Development Programme), 2007).

- 48
- 49

## 50 13.2.1.1.Dynamic Livelihoods

- 51
- 52 A livelihood lens is advantageous for examining dynamic decision-making under climatic and other stressors and
- identifying processes that may force poor and vulnerable people onto undesirable trajectories, trap them in
- 54 destitution, or provide escape routes toward enhanced well-being. It allows a multidimensional and grounded

1 analysis of people's "messy" lives by recognizing the flexibility, or lack thereof, with which they draw upon 2 different asset bases and capabilities to construct their livelihoods, in particular communities and places. An under-3 standing of the dynamics of livelihood strategies of individuals and households requires an explicit focus on the 4 wider institutional, cultural, and policy context in which livelihoods are embedded as well as shocks, seasonality, 5 trends, and changes that they experience. A key process is livelihood diversification: diversifying activity portfolios 6 and social support capabilities to spread risks and enlarge opportunities by juggling different types of assets with the 7 goal of improving livelihood outcomes and standards of living (Batterbury, 2001; Ellis et al., 2003). The sustainable 8 livelihoods framework (Chambers and Conway, 1992) is powerful for assessing the complexities that surround 9 poverty and the lives of the poor, although it has been criticized for not sufficiently explaining the wider structural 10 processes that constrain livelihoods and well-being (Scoones, 2009). It allows for identifying specific strategies into 11 economic activities that may lead to livelihood improvements or a vicious cycle of impoverishment and the critical 12 thresholds beyond which a certain livelihood is radically transformed (Sabates - Wheeler et al., 2008).

13

### 14

### 15 13.2.1.2. Multiple Stressors

16 17 Livelihoods rarely face just one stressor or shock at a time. The literature emphasizes the synergistic relationship 18 between climate change as one stressor and a variety of other environmental, social, and political stressors that 19 impinge on livelihoods and well-being and reinforce each other in the process, often negatively (Eakin and Wehbe, 20 2009; Eriksen and Silva, 2009; IPCC, 2007; O'BRIEN et al., 2008; Reid and Vogel, 2006; Schipper and Pelling, 21 2006; Tschakert, 2007; Ziervogel et al., 2010). These include market volatility, changing land tenure systems, rapid 22 urbanization, spread of infectious diseases, declining soil fertility, and poor or absent public services. Climate risks 23 and market integration ('double exposure') are together exacerbating the economic marginalization of vulnerable 24 groups while providing opportunities to others (Eriksen and Silva, 2009; O'Brien and Leichenko, 2000). Climatic 25 and other stressors affect livelihoods at different spatial and temporal scales. Impacts, both direct and indirect, are 26 often amplified or weakened when moving from one scale to another. Many of the stressors felt locally are 27 generated through global or regional processes and interact with national and local processes and relations (Paavola, 28 2008; Pouliotte et al., 2009; Reid and Vogel, 2006; Thomas et al., 2007).

29

Multiple and successive stressors differentially shape livelihood dynamics and trajectories. More affluent households may be able to capitalize on shocks and crises while poorer households with less flexible and productive asset

portfolios tend to erode their asset bases. Weak institutional ties and power positions, often the case for women and
other marginalized groups, further restrict effective livelihood responses (Eriksen and Lind, 2009; Eriksen *et al.*,
2005; Gotschi *et al.*, 2008). Some coping strategies and autonomous adaptation result in adverse consequences that
undermine the long-term sustainability of livelihoods, indicate barriers and limits to adaptation, and result in downward mobility, further impoverishment, and poverty traps (Barnett and O'Neill, 2010; Ziervogel *et al.*, 2006).
Increasingly, attention is put on 'feasible solution spaces' for dealing with multiple stressors (Field et. al., 2012).

38 39

### 40 13.2.2. Dimensions of Poverty

41

Poverty is multi-faceted and characterized by cultural, social, institutional, political, and religious drivers. It is reflected in food insecurity, uneven and inadequate access to markets, health facilities, and other basic services such as schools, poor urban infrastructure and slum settlements, and resource inequality between rural and urban areas. In addition to material deprivation, poverty encompasses dimensions of belonging, socio-cultural heritage, and control over one's destiny (O'Brien and Leichenko, 2003). Yet, despite its complexity, many poverty assessments remain restricted to the predominant facet of income, or a combination of the Millennium Development Goals (MDGs), disregarding poverty's other dimensions and dynamics. This makes measuring climate change impacts challenging.

49 50

52

### 51 13.2.2.1. Framings

The way poverty is framed, understood, and incorporated into policy decision-making is essential for assessing the complex direct and indirect impacts of climate change on poverty and the individual and structural response options 1 that are proposed. In climate change debates, poverty and poverty reduction have been predominantly defined

- 2 through an economic lens. Just as climate change itself, poverty reduction is largely seen as a technical issue best
- 3 solved through economic growth and external and expert-led policy decision-making. "Mitigation, adaptation, and 4

the deployment of technologies have to happen in a way that allows developing countries to continue their growth 5 and reduce poverty" (World Bank, 2010). Such framing reflects key development discourses, including the balanced

- 6 growth approach ("The Big Push") emphasizing foreign aid and large-scale infrastructural investments (Rosenstein-
- 7 Rodan, 1943; Sachs, 2006) and smaller-scale initiatives led by private actors following an unbalanced growth model
- 8 (Easterly, 2006; Hirschman, 1988). Targeted are "The Bottom Billion," approximately one billion persons living in
- 9 the 58 poorest countries of the world defined by persistent economic growth stagnation (Collier, 2007) and those
- 10 living in extreme poverty (by World Bank standards, <\$1.25/day), unable to sustain significant economic growth
- 11 (Sachs, 2006). Most policy prescriptions favor market-based responses and adaptation aid to counter undesirable
- 12 trends that are *likely* to slow down or even threaten the achievements of the MDGs. This includes sector-specific and 13 economic growth models that estimate climate impacts on the world's poor.
- 14

15 Alternative poverty discourses acknowledge poverty as relational, constructed in particular places in relation to

16 wealth and privilege. Drawing upon the capabilities approach (Alkire, 2005; Anand et al., 2005; Nussbaum, 2001;

17 Nussbaum, 2011; Sen, 1999; Sen, 1985), they place the needs, skills, aspirations, and agency of poor people at the

18 center of analysis while tackling deep-seated structural causes of poverty, inequalities, and uneven power relations. 19

Contrary to the technocratic and heavily market-driven development solutions under neo-liberal policies that

20 typically construct the poor as a category outside of social relations, this relational framing of poverty promotes

21 human dignity and security, a culture of solidarity, and the responsibility to protect, to foster resilience and capacity 22 to act and to combat inequality (Gasper, 2010; Lawson and Clair, 2009; O'Brien et al., 2010; Pogge, 2009;

23 UNRISD, 2010). Such a framing allows for addressing not only the adverse outcomes of climate change but also the 24 social and political context that generates both vulnerability and poverty (Bandiera et al., 2005; Leichenko and 25 O'Brien, 2008; McCright and Dunlap, 2000).

26 27

## 13.2.2.2. Measuring Poverty

28 29

30 The most common contemporary measures of poverty focus on a poverty line, defined with reference to income or 31 nutritional levels, or access to a basket of goods and services. Measurements since the 1970s include non-income 32 characteristics such as longevity, literacy, good health, adaptive capacity, ability to make choices, and access to 33 opportunities and power. Today, poverty is recognized as multi-dimensional (UNDP, 1990), including social, 34 cultural, and political forces, requiring efforts to reverse it in multiple domains and dimensions by promoting 35 opportunities, facilitating empowerment, and enhancing security (World Bank, 2001). Increased attention to chronic 36 poverty has shifted the analytical lens to the dynamics of poverty and its institutionalization within social and 37 political norms. The Chronic Poverty Report 2008-2009 (Chronic Poverty Research Centre, 2008)illustrates how 38 millions of people become trapped in poverty for most of their lives. Understanding the causes of movements in and 39 out of poverty can provide a sounder basis for strategies to eradicate poverty than conventional analyses of national 40 poverty (McKay and Lawson, 2003)(Hulme and Shepherd, 2003). Efforts are made to understand multidimensional 41 deprivation - hunger, illiteracy, unclean drinking water, lack of access to health services, sanitation, and electricity, 42 and social isolation (WHO (World Health Organization), 2006).

43

44 Yet, the technical literature has faced difficulties in producing compelling metrics that capture the complexity of 45 poverty. Absolute poverty, characterized by "severe deprivation of basic human needs, including food, safe drinking 46 water, sanitation facilities, health, shelter, education and information" (UN, 1995) allows comparisons across 47 regions while relative poverty measures compare people within the same population. The key vardstick for tracking 48 poverty head counts and progress on the Millennium Development Goals (MDGs) remains the International Poverty 49 Line (IPL), currently set at \$1.25/day. However, the IPL disregards how far above or below this line people live 50 (intensity of poverty) and how poverty is distributed within a country, thus concealing major inequalities. Also, it 51 does not query the statistical assumption between economic growth and poverty reduction (Vandemoortele, 2009).

- 52
- 53 To date, progress toward the MDGs shows mixed results. At a global level, indicators for the key seven MDGs
- 54 (income poverty, primary completion, gender equality in education, nutrition, child mortality, maternal mortality,

1 and water) have all improved since 1990. However, at a country level, only half of all countries are 'on-track' for

- 2 income poverty, education, gender, and water, and even less for nutrition, child and maternal mortality (Table 13-1).
- 3 For instance, while the proportion of underweight children under 5 years of age has decreased across all regions of
- 4 the world since 1990, progress in Southern Asia and sub-Saharan has been slower. In sub-Saharan Africa, the
- 5 mortality rate remains above one in 10, nearly 20 times the number of deaths experienced in developed countries.
- Moreover, there are considerable disparities across nutrition and health data, particularly across urban-rural
   estimates and in outcomes between national averages and the poorest (UNICEF, 2010). Gender differences are more
- complex, reflecting both higher under-five mortality for boys, except for Asia, and higher illiteracy rates among
- adolescent girls (UNICEF, 2011). Across 15 member states of the Southern African Development Community
- 10 (SADC), only three were below 0.50 on the Gender Equality Index and only one below 0.4, with an index of zero
- indicating highest equality (UNDP, 2011a). The number of people living between \$1.25 and \$2 has almost doubled
- 12 from 648 million to 1.18 billion between 1981 and 2008 (World Bank, 2012).
- 13

### 14 [INSERT TABLE 13-1 HERE

- 15 Table 13-1: Progress toward the MDGs, globally and at the country level.]
- 16

17 The recent UNDP Multidimensional Poverty Index (MPI) attempts to measure intensity of poverty based on patterns

18 of deprivations in rudimentary services and core human functionings (Alkire and Santos, 2010). It allows for an

- 19 understanding of deprivations that affect a household simultaneously, and emphasizes the spatial distribution and
- 20 clustering of poverty. By comparing three dimensions health, education, and standard of living the MPI reveals
- 21 the greatest intensity of poverty to be present in 29 African and four South Asian countries and in Haiti and Yemen.
- 22 It indicates that 1.7 billion people are poor when the multidimensional nature of poverty is taken into account, a far
- higher number than indicated by the \$1.25/day IPL. Emerging patterns point towards differential driving forces, e.g.
- 24 nutritional deprivation versus ill health. Other recent work illustrates decomposition by a country's administrative
- units, spatial distributions of poverty, and distance from reaching a poverty line (CIESIN, 2006).
- 27 [INSERT FIGURE 13-1 HERE (placeholder)

Figure 13-1: Global distribution of poverty (MPI) as a world map, with other poverty measures; incl. a poverty gap
analysis = mean shortfall of the total population from the poverty line (counting the nonpoor as having zero
shortfall), expressed as % of the poverty line (reference needed) and illustrating trends over space and time.]

## 32

26

## 33 13.2.2.3. Geographic Distribution and Trends of the World's Poor

34 35 In 1990, most of the world's \$1.25 poor (93%) lived in low income countries (LIC) where the average income was 36 barely above the international poverty line. However, the majority of the world's poor (>70%) now live in countries 37 classified by the World Bank as lower middle-income countries (MIC) where average income is generally much 38 higher than the poverty line (Sumner, 2010; Sumner et al., 2012). Multidimensional poverty, malnutrition, and the 39 global disease burden are also concentrated in this lower MIC group (Alkire et al., 2011; Glassman et al., 2011). 40 The regional distribution of global poverty is shifting towards South Asia and sub-Saharan Africa. Almost 30 41 countries attained MIC classification by 2010, reducing the number of LICs from 63 in 2000 to 35 (Moss and Leo, 42 2011). Yet, the world's poor are surprisingly concentrated: 80% of the world's extreme (\$1.25) poor live in just 10 43 countries, including several that graduated to lower MIC status such as India, Indonesia, and Nigeria (Sumner et al., 44 2012). When one removes China from the global poverty data, \$1.25 poverty has barely fallen and remains around 45 1billion people and \$2 poverty has remains around 2 billion people (Chen and Ravallion, 2012). Global poverty is 46 largely rural (IFAD, 2011) and yet, globally, populations are becoming largely urban centered (UN Habitat, 2010).

47

48 The changing distribution of global poverty towards MICs challenges the orthodox view that most of the world's

- 49 extreme poor live in the world's poorest countries (by average per capita income), and it suggests that substantial
- 50 'pockets' of poverty can persist at higher levels of average per capita income. This has potential implications for the
- 51 poverty impacts of climate change at various levels. First, climate finance is directed towards LICs were most of the
- 52 world's poor do not live anymore. Second, more attention is needed to understand climate impacts and
- vulnerabilities in MICs. By 2030, the global distribution of poverty will change further so that most of the world's
- 54 poor will live in middle-income sub-Saharan Africa, where livelihood impacts are particularly probable.

## 13.2.2.4. Spatial and Temporal Scales of Poverty

4 5 Empirical evidence points toward the need to understand the scalar dimensions of poverty and livelihood trajectories 6 over time as critical factors in assessing impacts of climate change and responses to design effective policy support 7 structures (Sabates - Wheeler et al., 2008). A spatial lens allows for tracking cross-scalar processes - from 8 individuals to households and communities to countries and the international level - that perpetuate poverty and 9 inequality and those that contribute to poverty reduction, including power relations, access to and control over 10 resources, resource accumulation, and vertical and horizontal institutional linkages and social structures (Anderson 11 and Broch-Due, 2000; Murray, 2002; O'Laughlin, 2002; Rodima-Taylor, 2011). Poverty and vulnerability can be 12 nested and teleconnected, masking local to regional impoverishment triggered across large geographic distances 13 (Eakin et al., 2009). Moreover, poverty is socially stratified, meaning that not everybody is poor in the same way. 14 Even at the household level, differential poverty between men and women and different age groups is expected to be 15 widespread, yet a systematic analysis is currently not possible to due data constraints (Alkire and Santos, 2010). 16

17 A temporal lens allows for distinction between transient and chronic poverty (Sen, 1981; Sen, 1999). Chronic

18 poverty describes an individual deprivation, per capita income, or consumption levels below the poverty line for a 19 long time (Gaiha and Deolalikar, 1993; Hulme and Shepherd, 2003; Jalan and Ravallion, 1998; Jalan and Ravallion,

20 2000). It is often associated with absolute poverty, characterized by lack of human capital, lack of ownership of

21 physical assets, the demographic composition of households, and low-paid jobs (McKay and Lawson, 2003).

22 Transient poverty denotes a temporary state of deprivation and is frequently triggered by an individual's or

23 household's inability to maintain income or consumption levels in times of shocks or crises (Jalan and Ravallion,

24 1998), resulting in seasonality of hunger and poverty. State dependence explains the relationship between previous

- deprivation and proneness to poverty over successive time periods (Giraldo *et al.*, 2002), stressing the need to
   monitor trends rather than snapshots in time.
- 27

1 2 3

28 Individuals and households can fluctuate between different degrees of poverty and shift in and out of deprivation, 29 vulnerability, and well-being (Leach et al., 1999; Little et al., 2008; Sallu et al., 2010). Poor people often get trapped 30 in poverty traps – situations in which escaping poverty (cross the poverty line) becomes impossible due to 31 unproductive or inflexible asset portfolios (Barrett and McPeak, 2006). A poverty trap can also be seen a "critical 32 minimum asset threshold, below which families are unable to successfully educate their children, build up their 33 productive assets, and move ahead economically over time" (Carter et al., 2007). To Sachs (Sachs, 2006), extreme 34 poverty is itself a trap, since poor persons lack the capital to participate meaningfully in the global market economy. 35 Other examples of poverty traps, at national scales, include the "natural resource curse" (Auty, 2004; Collier, 2007; 36 Hinojosa-Valencia et al., 2012; Le Billon, 2001), denoting diminishing governmental accountability (Khoday and 37 Perch, 2012) while corruption and political violence increase in the case of abundant oil or other valuable natural 38 resources, as well as persistent armed conflict in poor countries (Collier, 2007; Rice et al., 2006; Smith and 39 Vivekananda, 2009), mainly due to reduced national trade and foreign investment, and poor governance (Collier, 40 2007: Sachs. 2006).

- 41
- 42

## 43 13.2.3. Inequality and Marginalization

44

The fact that the poor and minority people experience and will continue to suffer disproportional harm from climate change impacts is well established (Adger et al., 2007; Brody *et al.*, 2008; Kates, 2000). Inequality is a useful lens for examining why multi-dimensional poverty continues to exist, and in some cases has increased, despite persistent

48 efforts to reduce poverty. Persistent inequalities in access to and control over resources and the uneven power 49 structures that sustain them are systematically related to indigenous and minority status, gender, race, class,

- 49 structures that sustain them are systematically related to indigenous and minority status, gender, race, class, 50 ethnicity, and disability, and are at the core of structural causes of poverty and socially-differentiated vulnerability
- 50 (Field et. al., 2012; Sen, 1999). They not only inhibit the poor and marginalized from managing daily risk and
- effectively coping with climatic and non-climatic shocks (Ayers and Huq, 2009; Barnett and O'Neill, 2010; Boyd
- and Juhola, 2009; Eriksen and O'BRIEN, 2007; O'Brien *et al.*, 2010; OECD, 2011; Petheram *et al.*, 2010), they also
- represent significant barriers to escape poverty and enjoy a life in dignity.

1 2

Global inequality is a persistent phenomenon. In 2007, the top quintile of the world's population received 83% of

total world income whereas the bottom quintile took in exactly 1% (Ortiz and Cummins, 2011). Similar to Collier

4 (Collier, 2007), Ortiz and Cummins (Ortiz and Cummins, 2011) argue that inequality itself inhibits economic
 5 growth, taking the bottom billion 272 years to achieve 10% of global income under rates adjusted for PPP. UNDP

5 growth, taking the bottom billion 272 years to achieve 10% of global income under rates adjusted for PPP. UNDP 6 (UNDP, 2011a) states that, although health and educational achievement gaps have narrowed, income inequality has

6 (UNDP, 2011a) states that, although health and educational achievement gaps have narrowed, income inequal 7 increased in most countries. UNRISD (UNRISD, 2010) illustrates that economic activity and growth is often

8 restricted to certain economic sectors in highly unequal countries, which constrains the productive capacity of the

9 poor. Furthermore, the bottom income groups in unequal countries are far more *likely* to bear the externalities of

- 10 economic growth, such as environmental degradation (UNDP, 2011a; UNRISD, 2010). A focus on inequality also
- highlights growing poverty in middle- and high-income countries, comparing the role of social protection, as well
   part of climate change responses, under the welfare state model with neo-liberal policies (Gough, 2012).
- 12 13

14 Socially and geographically marginalized populations around the world, often at the intersection of gender, class,

15 caste, ethnicity, and age, including indigenous people, women, children, the elderly, and disabled people, are

16 particularly vulnerable to climatic risks and other stressors due to the underlying patterns of inequality that hinder

17 effective preparation and responses. For instance, data for the U.S. highlights significant disparities along ethnic and

18 racial lines (Lewis *et al.*, 2010), particularly in relation to access to critical services. According to an assessment of

19 financial fragility in the U.S., almost 50% of persons surveyed would not be able to come up with an extra USD

20 2,000 in 30 days for an emergency, and 1/5 would need to pawn or sell possessions to do so (Lusardi *et al.*, 2011).

21 Indigenous peoples, comprising 350 million persons of 5,000 different groups in more than 70 countries (Davis,

22 2010) experience persistent exclusion and devaluation of their values and connections to place and landscapes, lack

of voice, and miscommunication, perpetuating their disempowerment (Davis, 2010; Petheram *et al.*, 2010;

Schroeder, 2010). The compounded effect of continued marginalization of indigenous and other minority people and
 low recognition of their rights, mirrors concerns about the "systematic undervaluation of involuntary loss of places
 and culture" that also constitutes a critical limit to adaptation (Adger *et al.*, 2009).

27

28 In terms of gender inequality, significant gaps remain, despite important improvements in women's lives over recent 29 decades. The World Bank (World Bank, 2012) reports that 3.9 million women from birth to age 60 are "missing" 30 due to higher mortality rates compared to men in low- and middle-income countries. Specific configurations of 31 uneven social relations of power, social and cultural norms that determine division of labor, inequality in economic 32 and political positions, and discriminatory institutional practices all shape unequal gendered access to and control 33 over household and community decision-making processes (Carney, 1996; Jackson, 1993; Kandioti, 1998; 34 Rocheleau et al., 1997). These factors, in turn, result in gender-differentiated impacts of climate change (Aguilar, 35 2007; Dankelman, 2008; MacGregor, 2010; Resurreccion, 2011; Terry, 2009; UNFPA, 2009; Williams, 2010).

36 37

# 13.2.4. Interactions between Livelihoods, Poverty, Inequality, and Climate Change 39

40 More than any other factors, poverty and persistent inequalities determine vulnerability to climate change as well as 41 opportunities for adaptive action. Poverty and inequality mean that people have few livelihood assets to fall back on 42 in times of hard-ship, including little savings and limited access to credit (Mearns and Norton, 2010). Unsustainable 43 short-term coping strategies as well as longer-term adaptive action in response to incremental changes, heightened 44 variability, and extreme events such as droughts, floods, and extreme temperatures can erode assets and lead to 45 poverty traps. Poor and marginalized people typically have the least buffer to face even modest changes of climate 46 hazards and suffer most from successive events that provide little time for recovery. They are the first to experience 47 barriers and limits to adaptation. There is a bi-directional relationship between climate change and poverty. Climate 48 change is very likely an additional burden to the poor; it is also likely to create new poor and forces some poor from 49 transient into chronic poverty. Addressing the structural inequalities that create and sustain poverty is vital for both 50 climate change adaptation and development (Boyd and Juhola, 2009; Hug et al., 2005; Lemos et al., 2007; Schipper, 51 2007; Williams, 2010) (Perch, 2011). Ignoring uneven social relations that burden the poorest disproportionately with the brunt of negative impacts of climate change is a key factor of maladaptation (Barnett and O'Neill, 2010). 52 53

1 It is essential to highlight the complex interactions between climate change, dynamic livelihoods, multi-dimensional

- 2 poverty and deprivation, and persistent inequalities across temporal and spatial scales. It is the intersection of these
- 3 multi-faceted elements that provides an ever shifting context of risk and makes certain people vulnerable to stressors
- 4 and shocks. Climate variability, gradual climatic changes, and extreme events synergistically add on to and often
- 5 reinforce other environmental, social, and political calamities. A focus on multiple deprivations explains how and
- 6 why people's livelihoods are vulnerable. For instance, in the Caribbean Small Island Development States (SIDS), 7 poverty is more broadly defined in terms of real 'living conditions' - social vulnerability that exemplifies the nexus
- 8 of low economic well-being, poor health, housing in disaster-prone areas, and female-headed households (Kambon,
- 9 2005; Perch and Roy, 2010). Multiple deprivations interact with each other to create conditions for chronic poverty.
- 10
- 11 Attention to livelihood dynamics that interact with climate stressors allows for identifying processes that force poor
- 12 and vulnerable people onto undesirable trajectories, trap them in chronic poverty and destitution, constitute critical
- 13 thresholds beyond which a certain livelihood is no longer feasible, or offer transformative routes toward enhanced
- 14 well-being. Figures 13-2 illustrates some of these complexities, both in impacts and analysis. While rich evidence
- 15 exists of differential impacts on livelihoods and particular dimensions of poverty, there is a paucity of data that show 16 the complexity of impacts, gradual shifts over time, critical thresholds, and abrupt changes in coupled social-
- 17 ecological systems, and factual poverty traps. Yet, these are central for defining solutions to eliminate poverty.
- 18
- 19 **[INSERT FIGURE 13-2 HERE**
- 20 Figure 13-2: Livelihood dynamics under increasing frequency and severity of climatic stressors combined with
- 21 unequally distributed socio-economic stressors, leading to differential trajectories (pos. transformation and traps).]
- 22

23 This chapter is an important contribution in this direction. It reveals, through a systematic review of the literature,

- 24 why a thorough understanding of livelihood and poverty dynamics across spatial and temporal scales is vital to bring
- 25 to light the highly unequal impacts of climate change. It builds upon new insight from the 2012 SREX that highlight
- "addressing the underlying causes of vulnerability, including the structural inequities that create and sustain poverty 26
- 27 and constrain access to resources" as "a prerequisite for sustainability in the context of climate change" (Field et. al.,
- 28 2012). Acknowledging the changing distribution of global poverty towards MICs (Sumner, 2010; Sumner et al.,
- 29 2012) and rising poverty and income inequality in middle- and high- income countries (Gower et. al., 2012; IEA 30
- (International Energy Agency), 2011), this chapter opens its analytical lens from a conventional focus on poor 31 developing countries being the prime victims of climate change to a broader understanding of inequalities across the
- 32 globe that determine climate change impacts, today and in the future, as well as the impacts of climate change
- 33 policies designed to correct uneven outcomes.
- 34

# 35

36 13.3. Assessment of Climate Change Impacts on Livelihoods and Poverty

37 38 This section is a systematic review of empirically-found relationships between climate change on the one hand and 39 livelihoods and poverty on the other. It first describes current and observed impacts (13.3.1.) and then future and 40 projected impacts (13.3.2.). By focusing explicitly on effects on assets and livelihood dynamics, it demonstrates how 41 climate change interacts with multiple stressors people face. It also highlights the mechanisms by which climate 42 change impacts trigger shifts from transient to chronic poverty, and contribute to the creation of poverty traps and 43 livelihood transformations. Finally, it assesses implications for sustainability, development, and justice (13.3.3).

44 45

#### 46 13.3.1. Evidence of Observed Climate Change Impacts on Livelihoods and Poverty

47

48 Climate change is already taking place, and further changes are inevitable. These include gradual changes in

49 temperature and sea level but also increased climate variability and extremes, including more intense floods,

50 droughts, and storms. They are already having major impacts on the economic performance of developing countries 51

- and on the lives and livelihoods of millions of poor people around the world. Even minor changes in precipitation, in terms of amount and distribution in time, as well as short periods of extreme temperatures, can have serious impacts 52
- 53 on livelihoods. Many of these climatic events remain 'hidden', not captured by standard climate observations, 54

1 2012; Tennant and Hewitson, 2002; Usman and Reason, 2004). At the same time, little analysis captures the

combined effect of multiple events in a given year, such as 46 events in Haiti and 41 in the Dominican Republic
 between 1990 and 2009 (Perch, Forthcoming). This difficulty in observation and attribution is compounded by a

4 lack of continuous and dense networks of climate data in many low-income countries.

5

6 There are several geographic areas where climate change has direct impacts on poverty, although higher impacts do 7 not necessarily equate with higher vulnerabilities. Of particular concern are regions with high vulnerability due to 8 exposure to sea-level rise and extreme events overlaid with high concentrations of multi-dimensional poverty, 9 including pockets of poor people in middle-income countries. These include mega-deltas in Bangladesh, Thailand, Myanmar, and Vietnam (Eastham et al., 2008; Wassmann et al., 2009); major rivers emanating from the Himalayas 10 11 (Xu et al., 2009); many river deltas (85%) in the world subject to removal of oil, gas and water from the ground 12 (Syvitski et al., 2009), and marginalized coastal areas such as those in eastern and southern Africa, also experiencing 13 severe deterioration of ecosystem resources (Bunce et al., 2010a; Bunce et al., 2010b). Sea level rise may be most detrimental in countries like Vietnam, Egypt, and Mauritania where 8-10% of the population and 6-10% of the GDP 14 15 are at risk (Dasgupta et al., 2007) and the Philippines and Indonesia, two new MICs with high poverty numbers. In 16 the Caribbean SIDS, the estimated costs of just one hurricane season (2004) on national GDP ranged from 4.5% in 17 Haiti to 212% in Grenada (Kambon, 2005). South East Asia experiences the combined effects of climate change 18 impacts, deep poverty, and large disparities between the rich and the poor (Jasparro and Taylor, 2008). Among the 19 top three countries in terms of poverty head counts, Nigeria's extreme poor (<\$1.25/day) have increased by 40% in 20 less than 20 years to now > 100 billion, many of them in the semi-arid north and urban slums (Sumner *et al.*, 2012). China counts roughly 400 million of people living on \$2/day and India twice as many (Sumner et al., 2012). The 21 22 high Arctic, although less densely populated, has a significant record of climate change impacts on traditional 23 fishing and hunting livelihoods. The coincidence of poverty pockets in high-income nations with extreme events has 24 been most explicit under Hurricane Katrina in the U.S. (Bullard and Wright, 2009; Colten et al., 2008; Verchick, 25 2010), the European heat waves affecting elderly residents (Vandentorren et al., 2006), and poor farmers under the 26 Australian drought.

27 28

29

30

## 13.3.1.1. Impacts on Livelihood Assets and Human Capabilities

Climate change and its consequences interact with numerous aspects of people's livelihoods, including their assets, their capabilities, and the strategies they undertake to cope with a multitude of other stressors, often amplifying the impacts of climate change. There is abundant evidence in the literature that people's assets (natural, physical, financial, human, social, and cultural) have already been eroded by climate change. Some data exist that show how people's capabilities have been undermined. Examples of livelihood asset accumulation in relation to climate change are comparatively rare. This section presents empirical evidence of impacts on six types of assets.

37

38 Impacts on *natural assets* such as water, fish stocks, land, and livestock, are well documented (ActionAid, 2006; 39 Bunce et al., 2010a; Bunce et al., 2010b; D'Agostino and Sovacool, 2011; Nelson and Stathers, 2009; Osbahr et al., 40 2010; Thomas et al., 2007). Water-scarce regions such as the Middle East and North Africa (MENA) experience 41 dwindling water resources due to climate change, combined with steep increases in demand due to population and 42 economic growth. This is resulting in rapidly decreasing water availability per person, expected to be 30-70 % less 43 in 2025 (Sowers et al., 2011). Water scarcity and drought have also been noted for many Caribbean states and sub-44 Saharan Africa (IFAD, 2011). Under increasing water scarcity, policy allocation often favors more affluent urban 45 consumers, in MENA (Sowers et al., 2011), the Andes and Himalayas (Orlove, 2009), and Australia (Alston, 2011), 46 at the expense of less powerful rural and/or poor users. Similar reports exist from the Caribbean region (Cashman et 47 al., 2010). It also is an almost universal problem in cities (Satterthwaite, 2011).

48

49 Fisheries have also been affected by changing river and lake dynamics due to climate change, often in combination

50 with other human influences (Keskinen *et al.*, 2010; Nuorteva *et al.*, 2010; Palmer *et al.*, 2008). In Lake Tanganyika,

51 for instance, increasing water temperatures and decreasing winds are responsible for a 20% decrease in primary

- 52 production, implying a 30% decrease in fish yields. This exceeds the effects of overfishing and other human impacts
- 53 (O'Reilly *et al.*, 2003). Climate change also affects marine fisheries (Badjeck *et al.*, 2010). Many of the poorest
- 54 countries are highly dependent on fishing as both subsistence and national economic activities, including Senegal,

Guinea, Malawi, and Uganda in Africa, Peru and Colombia in South America, and Bangladesh, Cambodia, Pakistan,
 and Yemen in Asia (Allison *et al.*, 2009)and the Caribbean (KUSHNER *et al.*, 2011). Ocean acidification also poses
 serious threats to fisheries in high-income countries, including the U.S. and Scandinavia (Cooley and Doney, 2009).

4

5 The most extreme form of erosion of natural assets is the complete disappearance of people's land in low lying 6 islands and coastal regions (McGranahan et al., 2007; Perch and Roy, 2010; Solomon et al., 2009). Nevertheless, 7 persistent inequalities result in differential impacts on the poor and rich. In the Maldives, for instance, islands with 8 tourism development have low incidence of poverty (3%) and access to financial resources for building protective 9 infrastructure while other islands show high incidence of poverty (30%) with few resources for adaptive responses 10 (Sovacool, 2012). While having received less attention, densely populated coastal cities with high poverty counts 11 such as Cotonou in Benin (Dossou and Glehouenou-Dossou, 2007), Alexandria and Port Said in Egypt (El-Raey et 12 al., 1999), and Lagos and Port Harcourt in Nigeria (Abam et al., 2000; Fashae and Onafeso, 2011) are at risk. The

- 13 Mekong River Delta, the Limpopo River, and Inner Mongolia prepare for resettlement (de Sherbinin *et al.*, 2011).
- 14

15 There is abundant evidence of climatic change eroding farming livelihoods, especially among subsistence farmers

and herders around the globe. This includes declining crop yields (Alston, 2010; Apata *et al.*, 2009; Ford *et al.*,

17 2007; Hassan and Nhemachena, 2008; Pouliotte *et al.*, 2009; Pradhan *et al.*, 2007; Renton, 2009; Sissoko *et al.*,

18 2011), sometimes as a result of pathogens and insect attacks (Byg and Salick, 2009), as well as reduced availability

19 of and access to non-timber forest products (Hertel and Rosch, 2010) and other eco-system services such as

20 biodiversity and medicinal plants (Van Noordwijk, 2010). Livestock, of high importance in most smallholder

agriculture, particularly in sub-Saharan Africa (Kabubo - Mariara, 2008; Thornton *et al.*, 2007) are negatively

affected by extreme high temperatures. An upper critical threshold of about 25 degrees for cattle was found by Hahn
 (Hahn, 1997), above which cattle showed signs of disrupted behavior and impaired immunity and physiology.

Livestock in already hot areas are therefore more *likely* to suffer from warming due to climate change (Renaudeau *et* 

- al., 2010), although small-scale livestock enterprises are less sensitive than large-scale ones (Kabubo Mariara,
   2008; Seo and Mendelsohn, 2008).
- 27

Damage to *physical assets* due to climate change impacts is especially well documented for poor urban settlements, typically built in risk-prone areas such as floodplains and hillsides susceptible to erosion and landslides. Frequent impacts include destroyed homes by flooding water, mudslides or landslides, disrupted water and sanitation services,

and outbreaks of cholera and dysentery. Recent cases show adverse impacts of flooding in large African cities (e.g.,

32 Maputo, Accra, Nairobi, Lagos, Kampala), mainly due to inadequate drainage and dense settlements in catchment

areas (Douglas *et al.*, 2008) and poor urban agglomerations in many of Latin America's big cities (Burke et al.,

2011; Hardoy and Pandiella, 2009). Loss of physical assets in poor areas after disasters is often followed by looting

(Hardoy and Pandiella, 2009) and displacement due to loss of property (Douglas *et al.*, 2008).

36

37 Erosion of people's *financial assets* during periods of increased climate stress result from loss of farm income and

jobs (Alderman, 2010; Alston, 2011; Hassan and Nhemachena, 2008; Iwasaki et al., 2009; Jabeen et al., 2010) and

39 increasing costs of living (Gabrielsson *et al.*, 2012 (forthcoming)). These income losses are compounded by

40 expenses for agricultural inputs (seeds, equipment), school tuition, uniforms, and books, and health expenses

- 41 throughout the year (Thomas *et al.*, 2007).
- 42

Of particular importance, albeit frequently overlooked, is the damage to *human assets* as a result of climate change.
 This is most evident in increased food security, undernourishment, and chronic hunger due to failed crops (Funk *et*

45 *al.*, 2008; Misselhorn, 2005; Patz *et al.*, 2005; Renton, 2009); or spikes in food prices most severely felt among poor

urban populations (Ahmed *et al.*, 2009; Hertel and Rosch, 2010). Also, various health impacts are recorded,
 including dehydration, heat stroke, and heat exhaustion resulting from exposure to extreme temperatures (Kakota *et*

*al.*, 2011; Semenza *et al.*, 1999). In India the frequency, persistence, and spatial extent of heat waves have increased

- 49 significantly (Dash and Kjellstrom, 2011) undermining people's ability to carry out physical work both outdoors and
- 50 indoors in industries (Ayyappan *et al.*, 2009; Balakrishnan *et al.*, 2010). Other health impacts that curtail human
- 51 capital are illnesses such as hepatitis, malaria, and dengue, and injuries and drowning (Githeko and Ndegwa, 2001;
- 52 Hardoy and Pandiella, 2009; Pradhan *et al.*, 2007; Renton, 2009; Zhou *et al.*, 2004). More evidence now suggests
- 53 psychological effects from climatic changes, ranging from sleeplessness to anxiety and depression (Byg and Salick,

2009; Renton, 2009), loss of belonging and a sense of place (Tschakert *et al.*, 2011), mental disorders (Berry *et al.*,
 2010; Kaiser *et al.*, 2001) and suicide (Alston, 2011; Caldwell *et al.*, 2004).

3

Finally, climate change also impacts *social and cultural assets*. Exposure to a series of climatic and non-climatic stressors and shocks has been shown to be particularly harmful to social networks of the poorest, elderly, and often female-headed households as further erosion prevents adequate mobilization of labor and reciprocal gifts (Osbahr *et al.*, 2008). Climate-related disasters have also disrupted formal social networks, including social assistance programs (Douglas *et al.*, 2008). Changes in seasonality have triggered a sense of loss and bewilderment, particularly with respect to farming identities who feel losing their culturally sustained compass (Renton, 2009).

10 11

12

13

## 13.3.1.2. Impacts on Livelihood Dynamics

In addition to impacts on livelihood assets, climatic changes, often in conjunction with other, cross-scalar socioeconomic, institutional, or political stressors, affect dynamics in livelihood strategies. These typically range from seasonal to interannual fluctuations as well as entire shifts in livelihoods. These fluctuations often shape the periodic shifting in and out of vulnerability and well-being, or permanent transformations, both desirable and undesirable.

On a seasonal basis, shifting in and out of hardship is not uncommon. To a large extent, these shifts from coping and hardship to recovery are driven by annual and inter-annual climate variability. Figure 13-3 illustrates an annual "wheel of hardship" for the Lake Victoria Basin in East Africa, reflective of coinciding stress from rainfall and

temperature patterns, specific farming activities, disease emergence, and household expenses through the course of a
 year (Gabrielsson *et al.*, 2012 (forthcoming)). Both gradual changes in planting and harvesting seasons as well as

extreme weather events can exacerbate these times of hardship. Selling household assets is a common strategy to

deal with temporary hardship such as crop failure or disease (Meze-Hausken, 2000; Nelson and Stathers, 2009).

27 [INSERT FIGURE 13-3 HERE

Figure 13-3: 'Wheel of hardship' – a generalized seasonal calendar illustrating livelihood conditions and stress
 based on participatory exercises with smallholder farmers from four communities in the Lake Victoria Basin in
 Konue and Tompania (Cabrieleson et al. 2012) 1

- 30 Kenya and Tanzania (Gabrielsson et al., 2012).]
- 31

On an interannual basis, dynamics in livelihood strategies become more pronounced, often as a response to a series of environmental, climatic, and political shocks and stresses. Evidence from rural communities in Botswana reveals that poor hunter gatherers and destitute laborers become more dependent on governmental support and drought relief, having sold most of their productive assets during highly variable rainfall and several drought events, while

36 more diversified agro-pastoralists and commercial business owners displayed fluctuating trajectories, encountering

- asset losses yet able to diversify their way out of temporary crisis and vulnerability (Sallu *et al.*, 2010). More subtle
- 38 shifts are evident among Kenyan farmers who switch from maize to potatoes, and millet and sorghum, as a response 39 to erratic rainfall and droughts in 2003 and 2009, creating new nutritional gaps (Kamadi, February 9, 2011).
- 40

In other cases, people adopt entirely new livelihoods. Thomas et al. (Thomas *et al.*, 2007) find that climate-induced increases in precipitation uncertainty resulted in 80% of households interviewed in the Limpopo, North West, and Kwazulu-Natal provinces of South Africa shifting to managing livestock and poultry rather than relying on cropping alone. Migration from climate-sensitive inland farming regions to coastal areas have resulted in shifts from farming

- 45 to over-specialization in artisanal fisheries (Bunce *et al.*, 2010a; Bunce *et al.*, 2010b; Coulthard, 2008). Such shifts
- to marine livelihoods are one example of stressed communities abandoning farming-related incomes (Eakin and
   Wehbe, 2009). Evidence from pastoral systems in Africa illustrate dynamic struggles (Thébaud and Batterbury,
- 47 wende, 2009). Evidence from pastoral systems in Arrica mustrate dynamic struggles (Thebaud and Batterbury,
   48 2001), also suggesting that droughts and conflicts can push herders into migration to cities and destitution (Eriksen)
- 49 and Marin, 2011). Around a drying Lake Faguibine in northern Mali, livelihoods shifted from water-based to agro-
- 50 sylvopastoral systems, as a direct impact of lower rainfall coupled with more frequent and more severe droughts
- 51 (Brockhaus and Djoudi, 2008).
- 52
- 53 54

### 13.3.1.3. Impacts on Poverty Dynamics: Transient and Chronic Poverty

2 3 There are few studies and little concrete evidence on the extent of poverty dynamics impacted by climate change. 4 Yet, substantial agreement in the literature suggests that shifts from transient to chronic poverty are occurring, even 5 if they are depicted only implicitly. In most cases, these shifts are related to multiple deprivation. For instance, 6 Hardoy and Pandiella (Hardoy and Pandiella, 2009), assessing impacts of climate change on >70 million urban poor 7 in Latin America, note the high odds of many transient poor to become chronic poor after one or a series of 8 disasters; this is particularly true for those who had been displaced and now experience even higher vulnerability 9 than the chronic poor in urban centers. Migrant low-income groups, people in informal settlements, female-headed 10 households, political and environmental refugees, women and children, and native communities are particularly at 11 risk from sliding into chronic poverty, mainly as a result of extreme events combined with an array of other stressors 12 such as widespread poverty, unemployment, lack of urban infrastructure, governmental support, and formal tenure, 13 and inadequate building regulations in areas prone to flooding and landslides (Hardoy and Pandiella, 2009).

14

1

15 Other shifts from transient to chronic poverty are suggested for livelihoods and households that, unlike more affluent 16 ones, lack appropriate response options to climatic changes and, consequently, are squeezed out of alternatives,

17 ending up as chronically poor with constrained solution spaces to reverse this trend. Among fisher communities in

- 18 Subarnabad, Bangladesh, gradual sea-level rise combined with barrages and other big infrastructure has resulted in
- 19 salt water intrusion and waterlogging in previous rice and vegetable fields, triggering a significant shift to shrimp
- 20 farming; however, only the richer and more powerful community members benefit from this shift while the large
- 21 majority suffers from the loss of livelihood options associated with the disappearance of common resources - food,
- 22 fuel, fodder, dung, and building material – as well as the erosion of social networks around these resources, slipping
- 23 deeper into poverty (Pouliotte et al., 2009). Such shifts are also reported by (Demetriades and Esplen, 2008),

24 drawing attention to the elderly poor women and socially and economically oppressed class strata worldwide who,

- 25 due to irregular access to critical assets and insufficient rights, are unable to cope with unpredictable seasons and
- 26 extreme events such as floods and droughts and, hence, are increasingly at risk from shifting into chronic poverty.

27

28 Those dependent on natural resources as a supplement to climate-sensitive cropping may also slip from transient to 29 chronic poverty, for instance when access to forests is restricted, e.g., through conservation efforts or conflicts, and 30 alternative income-generating resources such as non-timber forest products become unavailable, particularly for 31 women-headed households (Hertel and Rosch, 2010; Shackleton et al., 2007). According to De Merode et al. (De 32 Merode et al., 2004), poor households in the Democratic Republic of Congo obtain 90% of their income from bush 33 meat and fish and 25% from harvesting wild plants. So far, studies on climatic impacts, having emphasized crops, 34 have ignored impacts on forest resources, underestimating socio-economic and political drivers that may make these 35 resources unattainable.

36

37 Further shifts from transient to chronic poverty are already occurring as a response to food price increases. Urban 38 poor are particularly at risk since they are almost exclusively net buyers of food (Cranfield et al., 2007; Cudjoe et 39 al., 2010; Ruel et al., 2010). Ahmed et al. (Ahmed et al., 2009), simulating the impacts of a one-time 30-year 40 extreme productivity shocks (extreme wet, extreme dry, extreme hot) on staple grains in 16 developing countries, find that the poor urban laborers are particularly affected, growing by 110% in Malawi, 102% in Zambia, and 95% 41 42 in Mexico, yet poverty vulnerabilities are highly heterogeneous across different population segments, with sub-43 Saharan Africa overall as hit hardest. However, differences depend on the character of shocks; under covariate 44 shocks that affect large geographic areas, elastic farm level demand for produce, and small share of expenses 45 directed toward food, some rural house-holds benefit (Hertel and Rosch, 2010). At the country level, Zambia may 46 have lost US\$4.3 billion GDP due to the impacts of climate variability of crop yields over a period of 10 years, 47 affecting both rural and urban poor, with a predicted increase in the national poverty rate by 8% under particularly 48 severe drought years (Thurlow et al., 2009)

49

50 Even gradual changes in landscapes of everyday life, triggered by shifts in rainfall patterns, can lead to loss of crop

- 51 yields and income, outmigration to urban centers, and deteriorating social networks at home, making the rural poor even poorer with little hope for improvement (Tschakert et al., 2011). Similar evidence is reported from Australia, 52
- 53 highlighting feelings of loss of sense of place, grief, hopelessness, and helplessness among rural albeit not uniformly
- 54 poor residents and farmers in New South Wales resulting from a ten-year drought (Sartore et al., 2008; Stain et al.,

1 2008; Stain et al., 2011), increasing suicide rates among young men in remote rural regions (Alston, 2011). Many of 2 these shifts remain hidden, incompletely captured in poverty statistics. The bulk of attention is oriented toward 3 extreme events and rapid-onset disasters and subsequent impacts on livelihoods and the poor while these creeping, 4 incremental changes occur largely under any official radar, which makes quantification exceedingly difficult.

## 13.3.1.4. Critical Thresholds, Poverty Traps, and Transformations

9 Given this new attention to multiple stressors combined with multi-dimensional poverty and deprivation, identifying 10 critical thresholds (tipping points) that denote a shift from transient to chronic poverty or a plunge into poverty traps 11 becomes increasingly important. Such thresholds seem to result from the convergence of various factors, many of 12 which are not directly related to climate change. First, to protect themselves from the negative impacts of gradual 13 changes and rapid-onset events, the poor are increasingly reliant on social networks, including reciprocal gifts and 14 exchanges. However, given limited assets and ability to mobilize labor and food, particularly for smaller and female-15 headed households, and the elderly, the exhaustion of these reciprocal ties often indicates an imminent slipping into 16 chronic poverty or poverty traps (Hardoy and Pandiella, 2009; Pradhan et al., 2007). Second, injuries, disabilities, 17 death, and other impacts on human capital, for instance from destroyed property and accidents following flood 18 events, critically lower poor people's main asset – labor – thus playing particularly important yet overlooked role in 19 poverty dynamics (Douglas et al., 2008). Third, the poor tend to sell off their assets, such as livestock, at knock-20 down prices after climate-induced disasters, shown for the Uganda 2007 floods, then foregoing meals, medicine, and 21 school fees, hence further eroding their human capital (Renton, 2009). Fourth, rising disease levels and 22 psychological distress may plunge poor individuals and households deeper into deprivation; unable to cope, those 23 affected are likely to cross a critical threshold into chronic poverty (Renton, 2009), particularly among indigenous 24 groups who risk losing their cultural point of reference due to sea-level rise and other climatic stressors (Green et al., 25 2010), or due to psychological stress and anxiety due to perturbed spirituality (Byg and Salick, 2009).

26

5 6 7

8

27 However, there is also evidence of critical thresholds into new poverty, in areas without previous poverty head 28 counts. For instance, as a result of a ten-year drought in Australia combined with devastating bush fires, white 29 farmers along the main river, the Murray-Darling, suffering declining water availability for irrigation, dying 30 orchards and vineyards, as well as unfavorable water policies, experienced a sharp increase in rural poverty among

31 farming families, farm workers, and contractors, followed by social disruption and depression and large-scale 32 movements of people, dubbed Australia's first 'climate change refugees' (Alston, 2011),:63).

33

34 Several of the above may well lead to an increasing number of poor stuck in poverty traps. Among urban dwellers, 35 poverty traps have been reported especially for those in informal settlements that are highly exposed to floods and

36 landslides, who have nowhere else to go and receive no governmental support (Hardoy and Pandiella, 2009) and for

- 37 urban wage laborers who erode their financial capital to increases in food prices as a consequence of climatic
- 38 stresses (Ahmed et al., 2009; Hertel and Rosch, 2010). In rural areas, poverty traps emerge when poverty impacts of
- 39 climate change persist over generations, particularly due to lasting stress on ecological systems and environmental
- 40 degradation, such as in the Sahel (Hertel and Rosch, 2010; Kates, 2000; Sissoko et al., 2011; UNCCD, 2011) as well
- 41 as the inability to rebuild assets after a series of encountered stresses due to marginal activities and unproductive
- 42 asset portfolios (Eriksen and O'BRIEN, 2007; Sabates - Wheeler et al., 2008; Sallu et al., 2010). Poverty traps and
- destitution are also reported from pastoralist systems, triggered through a combination of drought events, restricted 43
- 44 mobility due to conflict and insecurity, adverse terms of trade, and the conversion of grazing areas to agricultural
- 45 land, including land for biofuel production (Eriksen and Lind, 2009; Eriksen and Marin, 2011).
- 46
- 47 Other poverty traps result from the erosion of social networks and the inability of the poorest to mobilize food and
- 48 labor (Hardoy and Pandiella, 2009), heavy debt loads due to the inability to repay loans and distress sales (Renton,
- 49 2009), the slow erosion of human assets due to insufficient caloric intake and foregoing the purchase of medicine
- 50 (Renton, 2009), and persistent discrimination through legal structures and formal institutions, particularly for
- 51 women and other marginalized groups (Campbell et al., 2009). Culturally-induced poverty traps may also play a role
- 52 in perpetuating poverty under climate change. (Di Falco and Bulte, 2010) argue that forced solidarity among kin in
- 53 farming communities in Ethiopia discourages effective protection from climate shocks, e.g., through soil fertility
- 54 management – a culturally-induced poverty trap.

1

2 Only scant evidence exists that illustrates successful transformations as a result of climatic and other environmental 3 stress. While the long-term viability of these transformations remains to be seen, the key question revolves around 4 how well they are distributed or accessible throughout the social and cultural strata. Evidence from Botswana 5 suggests that roughly 10% of rural households, engaged in livestock in combination with permanent employment or 6 business ventures, manage to take advantage of shocks through highly specialized activities, hence accumulating 7 assets, spreading risks, and making their livelihoods more resilient (Sallu *et al.*, 2010). In Northeastern Bangladesh, 8 autonomous adaptation of rural communities may result in improved economic and food security situations, hence 9 an example for financial and physical capital accumulation (Anik and Khan, 2011). Transformative change may 10 even emerge where it is least expected: evidence from the Lake Victoria Basin in East Africa reveals that, in the face 11 of ill-health (HIV/AIDS) and climate change, new forms of collective action as a form of social asset accumulation 12 may prove beneficial (Gabrielsson and Ramasar, 2012). Perhaps equally unexpected yet welcome is improved 13 hygiene due to more frequent bathing under higher temperatures in Eastern Tibetan villages (Byg and Salick, 2009). 14

15

#### 16 13.3.1.5. Implications for Inequality

17 18 Current evidence suggests that climate change increases inequality, both in urban and in rural areas, in low-, middle-19 and high income countries. The literature further shows that increasing inequality is not just a side effect of climate 20 change impacts but of the interaction of these impacts with multiple deprivation at the intersection of race, class, 21 gender, ethnicity, age, and disability, also known as intersectionality (Nightingale, 2011). For instance, even in low-22 income countries, such as Bangladesh, the more affluent and more powerful tend to benefit from climate change, or 23 more precisely the responses undertaken (e.g., shift from rice farming to shrimp farming) while the poor, lacking 24 physical and financial assets and political voice, are conspicuously absent from decision-making processes over land 25 and water use (Pouliotte et al., 2009). In urban areas, such as most major cities in Latin America, upper middle- and 26 high income neighborhoods may also be constructed in flood-prone areas or high-risk slopes yet, unlike poor 27 residents, they can afford insurance and lobby for protective policies (Hardoy and Pandiella, 2009). Increasing harm 28 from negative climate change impacts is also expected in combination with modified social policies and fiscal 29 regimes in northern welfare states, in the aftermath of the financial crisis (Gough, 2012). Such inequalities remain 30 largely unaddressed under dominant disaster discourses, neglecting unequal access to resources and broader policy 31 frameworks that tackle habitat improvement. This section reports primarily on climate impacts on gender, age, and 32 indigenous communities, as they have received most attention in the existing climate and inequality literature. 33

- 34 Abundant evidence points toward increased gender inequality as a result of climate change, intertwined with a host 35 of socio-economic, institutional, cultural, and political drivers that perpetuate structural gender inequality (Alston, 36 2011; Arora-Jonsson, 2011; Brouwer et al., 2007; Buechler, 2009; Carr, 2008; Dankelman, 2010; Demetriades and 37 Esplen, 2008; Galaz et al., 2008; Hardoy and Pandiella, 2009; Lambrou and Paina, 2006; MacGregor, 2010;
- 38 Nightingale, 2009; Osbahr et al., 2008; Renton, 2009; Resurreccion, 2011; Shackleton et al., 2007; Terry, 2009). 39
- While earlier studies have tended to highlight women's quasi-universal vulnerability in the context of climate
- 40 change (Denton, 2002), this general thrust can mask the complex and intersecting power relations and other 41 fundamental structural causes of inequality (Arora-Jonsson, 2011; Nightingale, 2009; UNFPA, 2009). Moreover, the
- 42 construction of poor women as vulnerable victims in a one-dimensional narrative perpetuates the negative stereotype 43 of Southern women as helpless, voiceless, and depended on external help; it denies women's agency and places their
- 44 vulnerability as their intrinsic problem (Arora-Jonsson, 2011; MacGregor, 2010; Manzo, 2010). More recent studies 45 aim to unravel these complexities around a number of axes - gendered livelihood impacts, occupational hazards,
- 46 social networks around reciprocity, nutrition, emotional and psychological distress, and domestic violence. 47
- 48 START BOX 13-1 HERE

#### 50 Box 13-1. Gendered Impacts of a 10-Year Drought on Australian Farmers in the Murray-Darling Basin 51 (Source: Alston, 2011)

52

49

53 Men and women are differently impacted because of their different roles with agriculture and rural communities.

54 The social impacts are not homogeneous but denote different levels of disruption, from patchy to profound. The latter, referring to areas with almost total reliance on agriculture, no alternative employment, and limited service
 infrastructure, are the most socially depressed.

Impacts noted among men: attending to heartbreaking and physically demanding tasks of feeding livestock, carting water, destroying frail animals, and coping with realities of barren and eroding landscape; locked into farms, socially isolated and depressed, crises to their identity and masculinity, increased stress, impacts response capacity, high suicide levels; feel demonized (farmers responsible for crisis), loss of political power.

9 Impacts noted among women: assisting with farm tasks and working off the farm for additional income; interact
 10 more at community level, taking care of others' health, at the expense of their own, also stressed, see no end to their
 11 working lives.

12 13

14

8

3

\_\_\_\_ END BOX 13-1 HERE \_\_\_\_\_

15 Recent work demonstrates that both men and women are impacted by climate change, albeit differentially. Case 16 studies from Vietnam, for instance, demonstrate these differences. Campbell et al. (2009) and Resurreccion (2011) 17 (Campbell et al., 2009; Resurreccion, 2011) draw attention to increased workloads for both partners, contingent on 18 socially accepted gender roles, although men tend to work longer hours during extreme events while women take on 19 extra responsibilities during disaster preparation and recovery (storing food and water, taking care of the children, 20 the elderly, and the sick, moving household belongings to elevated areas) as well as when their husbands migrate. In the case of Cambodia, as a reflection of shifting cropping patterns in rice paddies, due to increased temperatures and 21 22 more irregular rainfalls, Khmer men even accepted culturally-taboo income-generating activities such as cutting 23 trees and trading of charcoal while women worked as wage laborers, raised livestock, and produced rice wine 24 (Resurreccion, 2011).

25

26 As for occupational hazards, women tea pickers in Malawi, Kenya, India, and Sri Lanka suffer and die from heat 27 stress as they are paid per hour (Renton, 2009) while emerging evidence points to increasing death cases among 28 male workers on sugar cane plantations, mainly in central America, due to kidney failure (Peraza et al., 2012). In 29 case of high male-outmigration as a consequence of unsustainable rural livelihoods, women in Bangladesh face 30 unsafe working conditions, exploitations, and loss of respect (Pouliotte et al., 2009). During floods, poor women's 31 mobility is constrained as many have not been allowed to learn how to swim (Demetriades and Esplen, 2008) while 32 such social conditioning forced middle-class women to stay in risk-prone houses during Hurricane Mitch in 33 Nicaragua (Bradshaw, 2010). However, the claim that more women die in disasters is disputed (Arora-Jonsson, 34 2011). While there is evidence that more women die when they are socio-economically disadvantaged and when 35 disasters exacerbate existing patterns of discrimination (Neumayer and Plümper, 2007; Ray - Bennett, 2009), 36 combined with lower class and caste during flooding in India shaping location patterns close to swelling rivers, 37 evidence from Hurricane Mitch and other disasters shows a higher mortality rate among men due to culturally-38 imposed roles as heroes (machismo) (Campbell et al., 2009; Resurreccion, 2011; Röhr, 2006).

39

40 Several case studies report the 'feminization of responsibilities' (Arora-Jonsson, 2011; Kakota *et al.*, 2011;

41 MacGregor, 2010; Nelson and Stathers, 2009; Petrie, 2010; Resurreccion, 2011), adding tasks to the already long list

42 of women's productive and reproductive duties due to climatic changes and extreme events. Internalized gendered

43 roles of agricultural subsistence production can be strengthened, at the detriment of women producers and the well-

being of entire households, to maintain existing social orders, including men's authority – a case of a culturally-

- 45 induced poverty trap during gradually shifting rainfall seasonality, as shown by Carr (Carr, 2008) for Ghana.
- 46

47 In terms of impacts on livelihood assets, women-headed households, in the absence of sufficient financial, physical,

48 and human capital, often rely heavily on social networks of reciprocal gifts and friendship; yet, they are most

- 49 harmed when these networks are exhausted (Osbahr et al., 2008). Negative impacts of climate change such as food
- 50 shortages make women consume less, but expose them more to water-borne diseases and reproductive tract
- 51 infections following floods (Campbell *et al.*, 2009). Moreover, there seems to be a disproportionate impact on
- 52 women's mental health due to emotional and psychological distress following climate-related disasters or even
- 53 gradual environmental and social deterioration, primarily because of their caring roles for others (Alston, 2011;
- 54 Campbell *et al.*, 2009; Demetriades and Esplen, 2008). Evidence shows that marital conflict and domestic violence

1 have increased as a social consequence of climatic changes and extreme events, translated into increasing stress on

2 livelihoods and the difficulties in securing of well-being, both in high-income countries such as Australia (Alston, 2011) and low-income countries such as Bangladesh (Pouliotte et al., 2009) or Vietnam (Campbell et al., 2009) and 3

- 4 across the globe in general (Demetriades and Esplen, 2008).
- 5 6

7

8

9

11

Recent evidence is emerging that highlights climate-related impacts on the *elderly*, *children*, and disabled, so far largely overlooked. An Oxfam study in Vietnam highlights that those least resilient, in addition to single mothers and female-headed households with small children, are disabled family members, widows, the elderly, and men who drink excessively (Campbell et al., 2009). Children in urban slums suffer lack of access to water and sanitation as 10 well as poor housing standards, resulting in health impacts at an early age (Bartlett, 2008). Flood-related mortality in Nepal was twice as high for girls as for women (1.33% versus 0.6%) and also higher for boys than for men, and for 12 children in general six times higher than before the flood (Pradhan et al., 2007). Less caloric intake due to climate 13 variability and price shocks affect poor children disproportionally, resulting in physical stunting and reduced lifetime earnings (Alderman, 2010). A study in Mali showed that the incidence of child food poverty increased from 41 14 to 52 percent since the food price increases in 2006 with the largest incidence (percentage of poor children) in urban 15 16 areas but the largest severity (i.e. the gap between poverty line and actual poverty) in rural areas (Bibi et al., 2010).

17

18 Urban poor affected by climate change in marginal city areas in Latin America also include race (Afro-Latinos) and 19 indigenous communities displaced by guerilla activities (Hardoy and Pandiella, 2009) while urban poverty in urban

20 areas in Africa also carries a female and a child's face, making them doubly vulnerable (Douglas et al., 2008).

Intersecting indigenous status and class make poor people in the highlands of Bolivia particularly vulnerable 21

22 (Andersen and Verner, 2009). Only limited evidence exists that relates religious beliefs, such as the angering of gods

23 and lack of spiritual protection in Tibet (Byg and Salick, 2009), to increase in poverty levels, anxiety and

24 psychological stress, rising temperatures, and changes in precipitation patterns.

25

26 Poverty also intersects old age, ethnicity, and social isolation when it comes to health impacts of climate change 27 (Frumkin et al., 2008). In Australia, older citizens have shown feelings of distress and loss as a result of uncertain

28 connection to their lands, combined with social isolation and eroding leisure and retirement activities such as home

29 gardening as well as physical harm related to heat stress and wild fires (Horton et al., 2010; Pereira and Pereira,

30 2008). Elderly citizens in the UK, contrary to their own perceptions, may experience higher exposure and

31 vulnerability to heat waves due to misinformation propagated through bonding networks (Wolf et al., 2010). A

32 meta-analysis of 15 European cities shows that 2% of deaths during summer months are attributable to heat, with the

33 largest impact among people 75+ years of age and heat-attributable deaths rising markedly under future warming 34 scenarios (Baccini et al., 2008). Heat-related mortality in the U.S. UK, Japan, and New Zealand is also shown to

35 affect primarily the elderly, infants, and persons of lower socio-economic status (Basu and Samet, 2002).

36

37 Palpable climate change impacts on livelihoods are seen in the arctic regions. Inuit livelihoods, for example, are 38 based on a climate cold enough for ice and snow to provide them with hunting grounds and means of transportation. 39 Over 70% of the northern Aboriginal adults depend on harvesting natural resources for their living (Furgal and 40 Seguin, 2006) and due to rapid warming their entire lifestyle and culture is threatened (Ford, 2009a; Ford, 2009b; 41 Osofsky, 2006; Salick and Ross, 2009; Tsosie, 2007). Stress disorders, depression, anxiety, feelings of sadness and loss, and other negative health outcomes among Alaska Natives (Bell et al., 2010) and Aborigines in Australia 42 43 (Norton, 2009) are seen as a result of lived and anticipated climatic changes. Also, high latitude livelihoods 44 experience contaminant concentrations in marine mammals and new regulations related to climatic changes affect

- 45 (McCarthy et al., 2005).
- 46
- 47

#### 48 13.3.2. Understanding Future Impacts of Climate Change on Livelihoods and Poverty

49 50 Climate change, climate variability, and extreme events already impact livelihoods and poverty across the globe.

51 However, there is a strong likelihood that future climate change, as simulated through a variety of models, will

52 further affect poor people in rural and urban areas, both in the Global North and South, and alter livelihoods and

- 53 their strategies. Projected impacts will almost certainly make efforts to reduce poverty more difficult. The literature
- 54 reveals a broad range of anticipated impacts, depending on the mix of climatic, agro-economic, and demographic

1 models employed, the time frame specified (ranging from 2016-2100), the spatial scale delineated (from a country's

- agro-ecological zones to global impacts), and the key categories of concern (such as rise in food prices and
   associated shift in poverty levels, crop yields and food security, health effects, and other impacts).
- 4

5 Existing studies emphasize the complexity and heterogeneity of climate impacts, including winners and losers in

6 close geographic proximity; they also highlight the importance of local and context-sensitive response mechanisms

that adequately address these differential impacts, via a 'quilt' rather than a 'blanket' approach (Seo *et al.*, 2009).

- 8 Future impacts of climate change, just as past and current ones, are expected to interact with other stressors, most
- notably social vulnerability (Iglesias *et al.*, 2011), low adaptive capacity and subsistence constraints under extreme
   poverty (Liu *et al.*, 2008), natural resource dependence (Adano *et al.*, 2012), population increase (Müller *et al.*,
- 2011), weak institutional support (Menon, 2009; Skoufias *et al.*, 2011a; Skoufias *et al.*, 2011b; Xu *et al.*, 2009)
- ethnic conflict and political instability (Adano *et al.*, 2012; Challinor *et al.*, 2007), large-scale land conversions
- 13 (Assuncao and Cheres, 2008; Assuncao and Cheres, 2008; Thornton *et al.*, 2008), and inequitable international trade
- 14 relations (Challinor *et al.*, 2007; Jacoby *et al.*, 2011).
- 15

Precise estimates on poverty impacts of climate are elusive, though substantial analyses have been performed. The extensive dataset of outlines climate risks and coping ability by countries. The 20 countries most at risk of extreme

18 weather in 2015 will include countries with considerable poverty: MICs (China, India, the Philippines, Sri Lanka,

19 Vietnam, Honduras, Thailand, and Zambia) and LICs (Kenya, Somalia, Djibouti, Mozambique, Bangladesh,

20 Ethiopia, Bolivia, Cuba, Madagascar, Colombia, Zimbabwe). Most of the world's poor live in ten countries, many of

21 who are listed here: China and India (half of the world's poor), Bangladesh, Kenya and the Philippines. Ethiopia and

Vietnam also contain a large proportion of the global poor. Not all those poor people in India, China, and other countries will be at risk of climate impacts. Of the top 20 most vulnerable countries to climate change, a total of 11

are MICs, four are LICs and the remaining are members of the OECD.

25 26

# 13.3.2.1. Anticipated Impacts on Economic Growth, Agricultural Productivity, and Living Space 28

The large majority of future and projected impact studies focus on the anticipated consequences of climatic changes and shocks on agricultural productivity, mainly in Africa, Asia, and South America. Among these studies, most attention is paid to anticipated consequences for economic growth, changes in food prices, consumption patterns and food security, and, subsequently, extrapolated changes in poverty head counts and policy goals to eradicate poverty.

33

34 Stern (Stern, 2009), based on United Nations estimates, projects that by 2080, climate change could produce 600 35 million more people affected by malnutrition and an additional 1.8 billion without enough water. Skoufias et al.

36 (Skoufias *et al.*, 2011b), based on predictions for 2055, state that under business as usual and optimal abatement,

37 poverty (measured at \$2/day) could be reduced by 800 million people, although lower probability extreme events

38 would reverse this trend and increase poverty. The anticipated reduction in poverty is expected to occur due to

annual, global, and real per capita growth rate of 2.2% up to 2055. However, Skoufias et al. (Skoufias *et al.*, 2011b)

40 note that mitigation under optimal abatement typically excludes the poor. On a specific country level, Thurlow et al.

41 (Thurlow *et al.*, 2009) estimate that Zambia's poverty headcount would increase by 300,000 people under conditions

42 of average climate variability, by 650,000 under a worst ten-year rainfall sequence, and by a maximum of 836,000

- 43 people under a one-year extreme drought.
- 44

Looking at projected impacts of future climate change on GDP also reveals differential patterns. Mendelsohn et al.

- 46 (Mendelsohn *et al.*, 2006), simulating climate impacts between rich and poor countries by using a mix of climate
- 47 scenarios and market response functions for 2100, estimate that impact losses in poor nations in low latitudes that
- 48 already experience high temperatures, mainly in Africa and Southeast Asia, will amount to US\$1.2-140.7 billion per
- 49 year (0.2-23.8% reduction in GDP); richer countries, in contrast, would encounter both positive and negative effects, 50 ranging from US\$ 11.7 billion of langes to US\$148.7 billion of going required (0.1% to 0.0% CDP).
- ranging from US\$ 11.7 billion of losses to US\$148.7 billion of gains per year (-0.1% to +0.9& GDP), with clearest winners in Russia, Mongolia, Kazakhstan and eastern Europe. Changes in GDP reflect climate-sensitive economic
- 51 winners in Russia, Mongolia, Kazakhstan and eastern Europe. Changes in GDP reflect climate-sensitive economic 52 sectors, especially water and energy. An individual country like Zambia would experience US\$4.3 billion in
- foregone GDP during 2006-2016, due to economic losses triggered by climate variability (Thurlow et al., 2009). The

same study concludes that GPD loss for the country could be as high as US\$7.1 billion for the same ten-year period,
 projecting a worst sequence, and as high as US\$6.6 billion in just one year under an extreme drought scenario.

3

4 A growing body of literature estimates changes in agricultural production and subsequently food prices as a result of 5 future climatic changes and extreme events, often with a specific lens on Africa, Asia, and Latin America (Assuncao 6 and Cheres, 2008; Burke et al., 2011; Slater et al., 2007; Thomas et al., 2007). The scenarios used project mixed 7 results in, typically declines for wheat and both increases and decreases for millet, rice, and maize, for Africa up to 2030 (Challinor et al., 2007; Kurukulasuriya et al., 2006; Liu et al., 2008; Lobell et al., 2008) and Latin America up 8 9 to 2049 (Assuncao and Cheres, 2008; Feng et al., 2010; Skoufias et al., 2011b). Heat stress will be most detrimental 10 to well-fertilized seeds (Schlenker and Lobell, 2010), which will justify policies in support of traditional seeds. 11 Müller et al. (Müller et al., 2011) state that "all African agriculture runs some risk to be negatively affected by 12 climate change", although some parts will benefit. Estimates for Asia and the Middle East also reveal mixed trends 13 (Jacoby et al., 2011; Wang et al., 2009; Xu et al., 2009) and so do studies for Europe (Bindi and Olesen, 2011; 14 Olesen et al., 2011). In the North American Corn Belt, declines in corn production are expected to increase 5-year 15 net outmigration by 3.7% for those aged 15-59 from 2020-49 (Feng et al., 2010). For 2050, losses in agricultural 16 productivity are projected to be highest in all of Africa, ranging from 10% in East Africa to 20% in Central Africa 17 compared to 2008, and 10-13.5% for Asia and the Middle East (Wheeler, 2011). By 2080, a significant decrease in 18 land productivity is expected for sub-Saharan Africa (-14% to -17%) and Southeast Asia (-18% to -32%), coupled 19 with increase in water demand, while lowest risk profiles are projected for North America, Europe, East Asia,

- 20 Russia, and Australia (Iglesias *et al.*, 2011).
- 21

22 As for future impacts of sea level rise on living space for the worlds' poor, India and Indonesia (MICs) are projected

to experience dramatic increases in the size of the population vulnerable to sea level rises -80% and 60%,

respectively –, housing a combined total of over 58 million of the most vulnerable people by 2050. A further six

25 million people in China will also be exposed to sea level rises to make the total in that country 22 million. Nigeria,

the Philippines and Egypt will also see the size of their vulnerable populations more than double between 2008 and 27 2050, exposing many of the future 6-14 million to sea level rise. Of the LICs, the size of Bangladesh's vulnerable

2050, exposing many of the future 6-14 million to sea level rise. Of the LICs, the size of Bangladesh's vulnerable
 population is, unsurprisingly set to grow to 27 million people – more than double the 2008 size (Wheeler, 2011).

29

## 30 [INSERT FIGURE 13-4 HERE

31 Figure 13-4: Map from Wheeler's data set. Direct risks from sea-level rise (without adaptive responses).]

32 33

# 34 13.3.2.2. Implications for Livelihood Assets and Poverty Dynamics 35

36 Although changes in crop yields typically do not indicate direct implications for poverty and livelihoods, changes in 37 food prices and price-induced earnings associated with impacts on agricultural production do (Schmidhuber and 38 Tubiello, 2007). Simulations for over a dozen developing countries (Ahmed et al., 2009; Hertel et al., 2010) indicate 39 that urban and wage-labor dependent households will be most affected. Changes in price-induced earnings will 40 lower the welfare of low-income households since they will have to use a larger income share to purchase staple 41 crops, particularly rice, wheat, and coarse grains. Yet, impacts will be highly heterogeneous. A one-time 30-year 42 maximum extreme dry event is expected to affect the urban wage population most severely in Bangladesh, Mexico, 43 Zambia, and Malawi, increasing poverty for this socio-economic stratum by 30-110%, while self-employed farming 44 households will face the smallest increase in vulnerability due to asset consolidation (Ahmed et al., 2009). Similarly, 45 poverty among the agricultural self-employed, especially in the Chile, Thailand, Indonesia, and the Philippines may 46 drop sharply due to benefits from selling surplus production at higher prices (Hertel et al., 2010). Welfare decline in 47 South Africa by 55%, in Malawi by 40%, as well as in China and the United States by 20-25% may result from high 48 sensitivity of crops to rapid temperature increase by 2030, leading to higher food prices (Hertel and Rosch, 2010). 49 The key point is that in most developing countries the poverty headcount will decline in some socio-economic strata 50 while increase in others; only in the large majority of African countries are yield impacts expected to be too severe 51 to allow any benefits (Hertel and Rosch, 2010). Yet, even in the most promising cases, cumulative poverty is 52 expected to increase, despite reductions in the percentage poverty headcount. It should be noted that country-based 53 simulations typically overlook variations within states, e.g., the fact that most poor people already live in areas that

54 tend to be drier and hotter, without access to capital and other resources to purchase food (Mendelsohn *et al.*, 2006).

FIRST-ORDER DRAFT

1

2 Decline in crop yields is also expected to increase outmigration, especially from developing countries in which rural livelihoods depend on climate-sensitive crops. In the case of Mexico, climate change is projected to result in a

3 4 decline in crop yields, which, mainly among rural states where agricultural livelihoods are expected to become

5 increasingly difficult to maintain, may induce 1.4-6.7 million of adult Mexicans (2-10% of its current adult

6 population) to emigrate, the large majority to the United States (Feng *et al.*, 2010)

7

8 In terms of impacts on livelihood assets, projections tend to highlight the erosion of financial capital due to increases 9 in food prices (Ahmed et al., 2009; Hertel et al., 2010; Jacoby et al., 2011; Seo et al., 2009; Skoufias et al., 2011b; 10 Thurlow et al., 2009)), reduction in human assets due to decline in nutritional status (Liu 2008), increasing 11 infectious disease transmission rates (Green et al., 2010), loss of labor due to outmigration (Feng et al., 2010), and 12 impacts on natural capital due to lower agricultural productivity (Jones and Thornton, 2009; Skoufias et al., 2011b; 13 Thurlow et al., 2009). Projections show a substantial increase in future heat-related mortality (Huang et al., 2011). 14 Certain risk factors, such as age, cardiovascular and respiratory illness, and socioeconomic status fuel vulnerability to summer heat stress (Basu and Samet, 2002; McGregor et al., 2006). Knowlton et al. (Knowlton et al., 2007), 15 16 simulating premature heat-related deaths in the 1990s and 2050s in the northeastern U.S., show an increase in cases 17 by 47-95% by the 2050s, with urban counties depicting higher elevated risk factors than less-urbanized counties. 18 Among residents over the age of 65 in Californian metropolitan areas, future heat-related mortality will increase 10-19 fold from 2000 to 2099, mainly due to a rising and aging population (Sheridan et al., 2012). In comparison, impacts 20 on social and cultural assets have received little attention. Exceptions refer to impacts on the social identity and 21 cultural connections with land and sea among indigenous populations threatened by sea level rise and potential 22 relocation (Green 2010) and conflicts between ethnic and/or religious groups (Adano et al., 2012). Poor households 23 with limited social networks or governmental assistance will be worst off, as shown for Nepal (Menon, 2009) and Indonesia (Skoufias et al., 2011a).

24 25

26 Climate change is also projected to cause shifts from one livelihood to another. As shown for marginal cropping 27 areas in Africa, based on simulated probabilities of failed seasons projected for 2050, shifts from cropping to higher 28 dependence on livestock are identified (Jones and Thornton, 2009; Thomas et al., 2007). In pastoralist systems in 29 Africa, subtle shifts are expected from mixed crop-livestock livelihoods to those based exclusively on pasture 30 livestock, as a result of increasing water scarcity, up to 20% reduction in the length of the growing period for crops, 31 and loss in stovers due to maize substitution (Thornton et al., 2007). Yet, the same study highlights new and 32 undesirable challenges for live-stock-depend livelihoods resulting from decreasing livestock biodiversity, land 33 encroachment for biofuel production, expanding vector populations affecting both people and animals, all of which 34 may exceed local adaptive abilities. High summer temperatures in Kenya will be detrimental to the livestock sector 35 (Kabubo-Mariara, 2009).

- 36
- 37

#### 38 13.3.2.3. Critical Thresholds, Poverty Traps, and Impacts on Transient and Chronic Poverty

39 40 There is a high likelihood that poor countries will experience even greater poverty as a result of climatic changes 41 and extreme events: based on their location and low-latitudes high temperatures (Mendelsohn et al., 2006), their 42 anticipated further decline in adaptive capacity combined with reductions in agricultural productivity (Iglesias et al., 43 2011), greater inequality and deep-rooted poverty (Jones and Thornton, 2009), and lower levels of education and 44 large numbers of young dependents (Skoufias et al., 2011c). A disproportionate impact will continue to fall on 45 developing countries (Nordhaus, 2010; Smith and Vivekananda, 2009), with between 22 and 32 thousand additional 46 child deaths per year, and 12 to 17 million additional people living on less than \$2/day among already poor 47 populations in sub-Saharan Africa and South Asia (Anderson, 2006). Households in developing countries dependent 48 on urban wage labor are highly likely to find themselves in a poverty trap due to extreme exposure to food price 49 increases (Ahmed et al., 2009; Hertel et al., 2010). In Zambia alone, this could mean 2/5 of all increases in poverty 50 by 2016 (Thurlow et al., 2009). 51

52 Lessons from the prolonged Ethiopian drought of 1998-2000 and Hurricane Mitch in Nicaragua in 1998 demonstrate

53 that poorer households tend to engage in asset smoothing, which may dip their consumption to painfully low levels, 54 while wealthier households typically sell assets and smooth consumption (Carter et al., 2007; Jacoby et al., 2011).

Do Not Cite, Quote, or Distribute

1 Hence, it is the poor who further erode nutritional levels and human health while desperately holding on to their

- limited yet precious assets. This trend is expected to become more severe, given the compounded impacts of climate
   change and multi-dimensional poverty and the difficulty to escape poverty traps, especially without external support.
- 4

5 Projections suggest a climate-induced change threshold for most natural-resource-dependent communities, beyond 6 which catastrophic shocks to livelihoods and poverty are *likely* to occur, unless drastic adaptation and/or mitigation 7 policies are implemented in a timely manner. Smith et al. (Smith and Vivekananda, 2009) (2009: 4137) show 8 "growing evidence that even modest increases in GMT [global mean temperature] above levels circa 1990 could 9 commit the climate system to the risk of very large impacts on multiple-century time scales." Similarly, for the 10 greater Himalayas, such livelihood thresholds are assumed, but empirical evidence is still lacking (Xu et al., 2009). 11 The potential need to relocate due to sea level rise would constitute a critical threshold for indigenous groups such as 12 the Torres Strait Islanders between Australia and Papua New Guinea as it would affect their social identity and 13 cultural connection to specific lands and the sea (Green et al., 2010). Transitions from cropping to livestock due to 14 climate change are expected in marginal crop areas and high probabilities of failed seasons, coupled with high 15 population densities and persistent poverty (Jones and Thornton, 2009).

16

17 Existing projections do not provide sufficient evidence to estimate whether shifts from transient to chronic poverty 18 are expected to occur as a result of climate change, and to what extent. However, a predictable increase among the 19 urban poor, especially urban wage laborers, due to food price-induced earning changes, suggests that a large number 20 of urban poor in developing countries may shift from transient to chronic poverty, especially under scenarios with 21 long-duration climatic shifts and prolonged droughts. For sub-Saharan Africa and South Asia, a shift from poverty 22 to severe poverty is projected for additional tens of thousands of people by 2100 (Anderson, 2006). Also anticipated 23 are shifts in and out of poverty, as projected for small-scale coffee farmers in Mesoamerica by 2050, due to areas no 24 longer suitable for coffee and other, higher-altitude locations to become suitable, as well as differential access to 25 technical and climatic information and cultural constraints with respect to shifting crops (Laderach et al., 2011). 26

## 3 13.3.3. Implications for Development, Sustainability, and Justice

28 29

27

30 Evidence from observed impacts of climate change on livelihoods and poverty, as well as anticipated future impacts 31 from a variety of projections suggest that development for poorer nations and long-term sustainability of social 32 systems and resilience of livelihoods embedded in functioning ecosystems and their services are already undermined 33 and will continue to be eroded into the future. Using the definition of vulnerability employed in the SREX (Field et. 34 al., 2012), the propensity or predisposition of poor people around the world to be adversely affected by the impacts 35 of climate change is very high. However, these detrimental impacts are only partially attributable to climate change 36 itself. As demonstrated through a variety of case studies, climate-related impacts on marginalized livelihoods and 37 poor populations, both in rural and urban areas, in low-, middle-, and high-income countries, are intimately tied to 38 deep-rooted structural causes of poverty and inequality and a multitude of socio-economic, institutional, political, 39 and cultural stressors (cross-reference to Ch1). As stated by Pouliotte et al., Pouliotte et al., 2009), as long as the root 40 causes of poverty, entrenched in persistent inequalities and uneven access to resources and institutions, remain an 41 'elephant in the corridor', all adaption efforts and policies will be nothing more than 'stop-gaps'. At the same time, 42 there is consensus that poverty alleviation in itself, particularly if perceived through an economic lens, will not lead 43 to more equality, neither for disenfranchised women nor men, nor to enhanced livelihood resilience and well-being. 44

45 The current literature indicates that livelihood resilience – the ability to withstand disturbances – among poor people 46 is further threatened by negative impacts of climate change, and this for several reasons. First, increasing frequency 47 and severity of hazards undermine livelihood strategies of already struggling individuals and communities (Hardoy 48 and Pandiella, 2009). Second, while poor countries are hit disproportionally harder by climate-related catastrophes 49 (e.g., storms and floods) and human costs (death) are much higher - the five top ranked in the 2009 Global Climate 50 Risk Index were Honduras, Bangladesh, Nicaragua, the Dominican Republic, and Haiti (followed by five additional 51 developing nations) –, these countries rank much lower in terms of damage costs than countries affected in Europe 52 and North America, given that land, property, and lives in the poorer nations are valued much less, while social 53 support measures are much cheaper (Renton, 2009). Third, poorer households often cannot afford to take up

54 insurance (Hertel and Rosch, 2010). Fourth, policy priorities typically favor more powerful constituencies (Alston,

1 2011). Fifth, persistent marginalization due to gender, class, race, and age exacerbate inter-secting inequalities

- 2 (Demetriades and Esplen, 2008; Galaz *et al.*, 2008)). Sixth, the poor are typically excluded from decision-making
- processes over vital assets and, hence, have little ability to shape outcomes (Pouliotte *et al.*, 2009). Seventh,
- 4 emphasis on rapid-onset events, sectoral impacts, and poverty statistics has diverted attention from the more
- 5 incremental changes that define growing loss and poverty in rurality (Kelly, 2009; Petheram *et al.*, 2010; Tschakert
- 6 *et al.*, 2011). Finally, desirable livelihood transformations and trajectories towards increased well-being tend to be 7 reserved to more affluent and powerful members of society while poorer households find themselves increasingly
- reserved to more alluent and powerful members of society while poorer households find themselves increasingly
   squeezed out of 'feasible solution space', especially livelihood diversification (Pouliotte *et al.*, 2009; Skoufias *et al.*,
- 9 2011a). These factors perpetuate the vicious cycle of poverty, multi-dimensional deprivation, and inequality.
- 10
- 11 Looking into the future, poorer countries will experience continued decline in adaptive capacity, which will hamper
- development. An adaptive capacity index, similar to a Gini coefficient, illustrates increasing inequality with more and more severe climate change scenarios (Iglesias *et al.*, 2011). It reflects natural and economic capacity, social
- 14 capital, and farming innovation. Just comparing land productivities for 2080, declines will range from 17- 32% in
- the Near East, sub-Saharan Africa, and Southeast Asia while producing clear winners in Europe and North America
- (+6-15%) (Iglesias *et al.*, 2011). Besides, there is significant agreement in the literature that currently poor and food-
- 17 insecure regions will continue to be disproportionately affected into the future (Adano *et al.*, 2012; Anderson, 2006;
- Assuncao and Cheres. 2008: Burke *et al.*, 2011: Challinor *et al.*, 2007: Jacoby *et al.*, 2011: Jones and Thornton.
- 19 2009; Liu *et al.*, 2008; Lobell *et al.*, 2008; Menon, 2009; Nordhaus, 2010; Skoufias *et al.*, 2011a; Thornton *et al.*, 2011a; Thornton *et al.*, 2010; Skoufias et al., 2011a; Thornton *et al.*, 2010; Skoufias et al., 2011a; Thornton *et al.*, 2008; Menon, 2009; Nordhaus, 2010; Skoufias et al., 2011a; Thornton *et al.*, 2008; Menon, 2009; Nordhaus, 2010; Skoufias et al., 2011a; Thornton *et al.*, 2008; Menon, 2009; Nordhaus, 2010; Skoufias et al., 2011a; Thornton *et al.*, 2010; Skoufias et al., 2010; Skoufias et al., 2011a; Thornton *et al.*, 2010; Skoufias et al., 2010; Skoufias et al., 2011a; Thornton *et al.*, 2010; Skoufias et al., 2010; Skoufias et al., 2011a; Thornton *et al.*, 2010; Skoufias et al., 2010; Skoufias et al., 2010; Skoufias et al., 2011a; Thornton *et al.*, 2010; Skoufias et al., 2011a; Skoufias et al., 2010; Sko
- 2008) While these studies stress the heterogeneity of future impacts on poverty, few consider more diverse climate
- 21 change scenarios (Skoufias *et al.*, 2011b) or the potential of four degrees and beyond (New *et al.*, 2011).
- 22

23 Given existing projections ranging from the sub-national to the global level, it is *highly likely* that climate change

- 24 will slow down the pace of poverty reduction, further erode food security, and jeopardize sustainable
- development(Hope Sr, 2009; Iglesias et al., 2011; Skoufias et al., 2011b; Stern, 2009; Thurlow et al., 2009). It
- should be noted, though, that the top MDG (halving the prevalence of hunger by 2015) is *unlikely* to be realized
- before 2020-30, with or without climate change (Tubiello *et al.*, 2008). This is particularly the case for newly
- 28 emerging hotspots of hunger by 2030, including nations such as Tanzania, Mozambique and the Democratic
- 29 Republic of Congo (Liu *et al.*, 2008).
- 30

31 Little knowledge exists to date regarding how future poverty will intersect with various types of inequality due to 32 gender, ethnicity, or class, and effect social justice. Among the few are global projections until 2080 that highlight 33 gender inequality not only as a key component of socio-economic vulnerability but also as perpetuating inequalities 34 and injustices, which, subsequently, will lower adaptive capacity while increasing poverty and undermining 35 sustainable development (Iglesias et al., 2011). Climate change may also aggravate marginalization of indigenous 36 populations, magnifying their remoteness and insufficient access to health care and infrastructure (Green et al., 37 2010). However, experiences from Hurricane Katrina and the 2011 Tsunami in Japan demonstrate the additional and 38 multiplier effect of a disaster on top of underlying structural inequalities; their persistence years later, as in the case

- of Katrina (Schwartz, 2007), further stresses the need for expanded analyses beyond the events themselves.
- 40 41

## 13.4. Assessment of Impacts of Climate Change Responses on Livelihoods and Poverty

42 43

44 This section assesses the observed and potential impacts that climate change responses have on livelihoods and 45 poverty. Evidence of current impacts of climate change on livelihoods and poverty suggests that the large majority 46 of poor and marginalized people is already disproportionately affected by climatic changes and will continue to be 47 affected in the future, in addition to new and higher numbers of poor in middle-and high income countries. This 48 section assesses whether climate change responses are likely to amplify or reverse this trend. It first reviews the 49 impacts on livelihoods and poverty of the institutionalized mitigation mechanisms under the UNFCCC (CDM and 50 REDD+). Second, it surveys various international and national policy initiatives that are directly or indirectly aimed 51 at mitigating climate change, such as the voluntary carbon market and bio-fuels. Third, it assesses the impacts of 52 various climate change adaptation initiatives on livelihoods and poverty. 53

### 13.4.1. Mitigation Responses

10

1

2 3

4

5

9

6 change can be detrimental to poor people and their livelihoods (Collier et al., 2008; Hertel and Rosch, 2010). 7 8

Many potential synergies between climate change mitigation policies and poverty reduction have been identified and

positive synergies is scarce. Instead there are rising concerns and evidence that policies aimed at mitigating climate

described in the literature (Klein et al., 2005; Ürge-Vorsatz and Tirado Herrero, 2012) but concrete evidence of

### 13.4.1.1. The Clean Development Mechanism (CDM) – Focus on Reforestation and Carbon Sequestration

11 The UNFCCC secretariat showcases a number of CDM project to highlight their development benefits. Projects as 12 diverse as low cost energy services in India, micro-hydro projects in Bhutan and Peru, efficient firewood use in 13 Nigeria, and biogas digesters in China are expected to generate livelihood benefits and employment, and reduce 14 poverty among beneficiaries (cdm.unfccc.int/about/ccb/index.html). However, most of the statistical information 15 reported in the official reports on CDM is based either on project documents or on surveys of projects. The 16 assessment of CDM in the peer-reviewed literature is more cautious and pessimistic than UNFCCC when 17 highlighting obstacles and ethical dilemmas associated with carbon trading (Liverman, 2009), difficulties associated with its implementation (Borges da Cunha et al., 2007; Gong, 2010), its procedural limitations (Boyd and Goodman, 18 19 2011; Kiss et al., 2002), and its failure to achieve poverty alleviation in a meaningful or effective manner (Olsen, 20 2007; Pfaff et al., 2007; Sirohi, 2007).

21

22 Studies focusing on the institutional or ethical aspects of CDM as well as studies examining specific projects have 23 expressed concerns about its effectiveness in addressing poverty. For example, Boyd and Goodman (Boyd and 24 Goodman, 2011)p 848) suggest that CDM is likely to accentuate uneven development unless local populations are 25 integrally involved in the implementation of CDM projects. A number of studies discuss low community capacity as 26 a pervasive barrier to the trickling of material benefits from CDM projects to the rural poor (Minang et al., 2007;

- 27 Perez et al., 2007).
- 28

29 Recent reviews of benefits of CDM projects that focus on poverty reduction are starkly negative in their assessment. 30 Michaelowa and Michaelowa (Michaelowa and Michaelowa, 2011) : 259) argue, "hardly any of the CDM projects can be considered as strongly pro-poor." An earlier careful review of more than 200 studies of CDM reaches a 31 32 conclusion that is almost exactly the same when it suggests, "left to market forces, the CDM does not significantly 33 contribute to sustainable development" (Olsen, 2007).

34 35

36 13.4.1.2. Reduction of Emissions from Deforestation and Forest Degradation (REDD+)

37 38 Over the past few years, discussions about REDD+ constitute one area of optimism in relation to climate change 39 mitigation (Agrawal et al., 2011). Extensive donor investments to prepare developing countries to implement 40 REDD+, commitments by six developed countries to provide \$4.5B by 2012 for REDD+, and projections that 41 REDD+ investments may reach \$30B a year by 2020 suggest that REDD+ has the potential to deliver substantial 42 emissions reductions, in particular because costs of reducing terrestrial emissions may be much lower than those of 43 energy use-related emissions (Stern, 2009). But this potential is likely to be realized only with additional financial 44 flows from donors, or through the involvement of non-government actors in the wake of credible official

- 45 commitments for emissions reductions.
- 46

47 The use of forests to manage emissions raises important questions about whether carbon forestry will adversely affect the

48 livelihoods of poor people. Some studies show favorable results in terms of poverty alleviation from forest protection (Ferraro et al., 2011), some are optimistic that REDD+ can work (Kanowski et al., 2011; Rahlao et al., 2012) while many 49

50 have voiced concerns about negative impacts on poor households (Larson, 2011; McDermott et al., 2011; Neupane and

51 Shrestha, 2012; Phelps et al., 2010; Rahlao et al., 2012; Van Dam, 2011). The potential negative impacts include the risk 52 that local populations become excluded from using these forests and that national and global level MRV mechanisms will

53 undermine the role of communities and households in information gathering and documentation of the state of forests.

1 The Cancun Agreements highlight a number of safeguards that governments should observe during REDD+

2 implementation, including the interests of local communities and indigenous peoples, the importance of participatory

3 processes, and the need to attend to the sustainability of local livelihoods. The extent to which these safeguards will be

4 observed in practice is unclear because of the early state of REDD+ implementation in most countries. The fact that there

- 5 is no global REDD+ mechanism means that progress on REDD is likely to occur as much through voluntary bilateral and 6 public-private processes as through multi-lateral, regulatory requirement. Without a global agreement and mandated
- 7 emissions reductions, the price of carbon is likely to remain low and vary substantially across different carbon forestry
- 8 projects, thereby strengthening the hands of buyers of carbon credits, and weakening local interests.
- 9

10 The existing experience of REDD+ implementation is inadequate to permit broad generalizations about the effects of

11 REDD+ on rural livelihoods and poverty (Cotula *et al.*, 2009; Hayes and Persha, 2010). Nevertheless, most current

12 writings on REDD+ highlight the weak hand of local communities (Basnet, 2009; Osborne, 2011). In a study of 20

- 13 REDD+ projects in Latin America, Africa and Asia, only five had conducted some form of assessment of the outcomes or
- impacts, and the conclusion was that there was a severe lack of rigor and consistency in the implementation and evaluation of REDD+ projects (Caplow *et al.*, 2011).
- 16

Based on past experiences of forestry projects in a number of countries as well as through studies of ongoing REDD+ implementation in countries such as Brazil, Indonesia, Mexico, Tanzania, Nepal and Madagascar, the following six factors are viewed as critical for improving the livelihood contributions of REDD+ projects for the rural poor: 1) recognition of the rights of local communities; 2) participation of local peoples in decision making; 3) involvement of local stakeholders in monitoring and enforcement; 4) creation and provision of alternative livelihood options; 5) transition payments and compensation for reduced emissions; and 6) transparency of decision making and accountability of decision makers (Springate-Baginski *et al.*, 2010).

23 24 25

26

## 13.4.1.3. Voluntary Carbon Offsets

27 28 The voluntary carbon offset (VCO) market enables companies and organizations that are not regulated as well as 29 countries that have not ratified the Kyoto Protocol to offset their emissions. The VCO market grew exponentially 30 from less than 10 MT CO2 in the early 2000s to 127 MT in 2008, but dropped significantly in 2009 (Hamilton et al., 31 2010; Lovell, 2010). Activities under the VCO are generally more diverse and flexible than the highly regulated 32 Kyoto Protocol compliant market. The voluntary market is small compared to the regulated market (about 1%) but 33 still significant from a livelihoods and poverty perspective because it typically target smaller projects and may 34 therefore potentially be better at reaching poor communities and people are willing to pay for carbon offsets with co-35 benefits such as poverty alleviation (MacKerron et al., 2009). Instead of the legal rules and regulations under the 36 Kyoto protocol, most VCO activities are governed by a voluntary certification, some of which require environmental 37 and/or social co-benefits (Kollmuss et al., 2008).

38

39 Activities under VCO are dominated by methane destruction in landfills (31%) but forestry projects (20%) and small 40 scale renewable energy projects (15%) are also important (Hamilton *et al.*, 2010). It is too early to tell whether these 41 VCO projects are successful or not in terms of poverty alleviation and other social goals. The results to date are 42 highly mixed with some successes and many more problems (Estrada and Corbera, 2012; Jindal et al., 2008; Jindal 43 et al., 2010; Swallow and Meinzen-Dick, 2009). Reported benefits include increased disposable income and 44 diversification of livelihoods, conservation of existing biodiversity, and strengthening of local organizations while 45 known negative impacts include exacerbated inequalities and loss of access to local resources (Estrada and Corbera, 46 2012). A comprehensive study of three soil carbon sequestration projects in Kenya, Peru and Senegal, conclude that 47 even if soil carbon projects are beneficial for reducing the loss of soil carbon from agriculture, the impacts on 48 poverty are marginal and that the poorest farmers are unable to participate due to the same factors inhibiting more 49 productive practices in the first place (Antle and Stoorvogel, 2009). 50 51

### 13.4.1.4. Biofuel Production and Large-Scale Land Acquisitions

The global production of ethanol for fuel increased by 327% from 2000 to 2009 and the production of biodiesel increased by 2,725% in the same time period (Chum et al., 2011). Views on this development differ considerably among different interest groups. Reports from corporate interests are mainly positive and assessment from environmental and developmental NGOs are generally negative, while intergovernmental and independent research institutes as well as academia remain ambivalent (White and Dasgupta, 2010). There are mainly two kinds of concern from the perspective of livelihoods and poverty with respect to the increasing global interest in biofuels: food price increase through competition for land, and dispossession of people's land and power.

9 10

1

2 3

4

5

6

7

8

11 The increasing demand for biofuels has resulted in a notable shift from the production of food to the production of

- 12 fuels which in turn may increase food prices (Collier et al., 2008). High food prices are detrimental to poor people 13 who are net buyers of food, i.e. nearly all urban poor people and currently most of the rural poor people (Ruel et al.,
- 14 2010; Von Braun and Ahmed, 2008). People who are poor spend a very high proportion of their disposable income
- 15 on food and, hence, are highly vulnerable to high food prices (Ruel et al., 2010). The link between increasing
- 16 biofuels production and food prices has been the subject of intensive debate since the food price hike in 2007/08
- 17 (Ruel et al., 2010). Even if most studies agree that increasing biofuels production plays a role in increasing food
- 18 prices there is little consensus on the current size of this influence. Estimates of the influence of biofuels on the
- 19 2007/08 food price increases have ranged from 70% (Mitchell, 2008) to 30% (Von Braun and Ahmed, 2008).
- 20 Reports based on top-down economic modeling seem to agree that the biofuels were less influential (< 30%) as a
- 21 direct cause of food price increases (Ajanovic, 2011; Aksoy and Isik-Dikmelik, 2008; Baffes et al., 2010; Elobeid
- 22 and Hart, 2008). Nonetheless, the emergence of biofuels as a means to reduce the dependence on fossil fuel has
- 23 altered the land use dynamics which may influence the food prices in more than one way (Hertel and Rosch, 2010;
- 24 Rathmann et al., 2010). Several studies relate the increasing food prices in 2007/08 to speculation in agricultural
- 25 futures markets (Ghosh, 2010; Gilbert and McLeman, 2010; Runge and Senauer, 2007) which may very well be
- 26 driven by expectations of future profits from biofuels (Trostle et al., 2011). The recent IPCC special report on
- 27 renewable energy highlighted the uncertainties around biofuels' role in food price increases and expressed a general
- 28 concern over the risk of deteriorating food security with future deployment of bioenergy (Edenhofer et al., 2011). 29
- 30 The second concern with increasing demand for biofuels is the competition for land that may risk a rush for land as a 31 commodity in low-income countries. Large scale trans-national land acquisitions (LSLA) have soared since 2008. In
- 32 2009 IFPRI estimated that about 20 million ha had been subject to LSLA (Von Braun et al., 2009) while the World
- 33 Bank in 2011 estimated the area to be 45 million ha (Deininger et al., 2011). The most comprehensive inventory of
- LSLA so far, the Land Matrix Project, has compiled a dataset covering totally over 200 million ha of LSLA 34
- 35 (corresponding to almost half the size of EU) of which about 70 million hectares were verified in March 2012
- 36 (Anseeuw *et al.*, 2012). Most studies discussing LSLA assume that the rapid increase in LSLA since 2008 is partly
- 37 and indirectly linked to climate change. The production of bio-fuels is considered the main reason for LSLA but the
- 38 link to climate change may also be through increasing food prices (Daniel, 2011), concerns about future food
- 39 insecurity (Robertson and Pinstrup-Andersen, 2010; Rosset, 2011; Sulser et al., 2011) as well as the anticipation that
- 40 carbon markets, e.g. REDD, may increase prices of land (Anseeuw et al., 2012; Cotula et al., 2009; Zoomers, 2010).
- 41 According to (Anseeuw et al., 2012), the purpose of LSLA globally is primarily biofuels (40%), food (25%) and 42 forestry (3%) but with substantial regional differences.
- 43
- 44 Whether LSLA are beneficial or detrimental to poor people is contested although most studies show great concerns
- 45 that that LSLA may cause dispossession of smallholders, competition with food production and environmental
- 46 degradation (Borras Jr et al., 2011). Another strong reason for concern is that the expansion of bioenergy in general
- 47 and biofuels in particular increases the corporate power of international actors over governments and local actors
- 48 with detrimental effects on local agricultural and food policies (Dauvergne and Neville, 2009; Fortin, 2011; Glenna 49
- and Cahoy, 2009; Hollander, 2010; Jarosz, 2011; Mol, 2010) and increasing marginalization of smallholders (Ariza-
- 50 Montobbio et al., 2010; Neville and Dauvergne, 2012). Gender issues are particularly important to consider since
- 51 access to land and other resources are highly gendered (Arndt et al., 2011; Molony, 2011). So far, however, there is a lack of in-depth research on gender implications of the biofuels expansion in general and LSLA in particular 52
- 53 (Behrman et al., 2012). The concerns also differ to some extent between regions and there seems to be more

apprehension about negative consequences for smallholders in Africa than in Latin America (Borras *et al.*, 2011) or
 Southeast Asia (Borras Jr and Franco, 2011).

### 3 4

5

6

7

8

Through the lens of mainstream economic modeling there is optimism that biofuels may boost investment and economic growth in low-income countries such as Mozambique (Arndt *et al.*, 2009) and India (Gopinathan and Sudhakaran, 2011). However, only scant empirical evidence suggests that the potential benefits are actually realized. Poverty and inequalities have not been reduced in the Brazilian ethanol production and international trade in biofuels may exacerbate the existing disparities through increasing competition (Hall *et al.*, 2009; Peskett and

9 Institute, 2007). Biofuel in itself will not transform living conditions in rural areas without being integrated into

10 development policies that generate equitable social and economic benefits for the poor (Hanff et al., 2011).

### 11 12 13

14

## 13.4.2. Adaptation Responses

Adaptation is arguably the most important priority for low-income countries, although the importance and urgency of adaption has only slowly been recognized by international climate change policy (Pielke Jr *et al.*, 2007). After adaption has been widely accepted in the international negotiations (e.g. the Copenhagen Accord) the financial means to facilitate adaptation are gradually building up. Even if the funds available for adaption have been estimated to cover less than 10% of all needs (Smith *et al.*, 2011), there are significant adaptation activities with implications for poor communities. Such activities are assessed below as well as local responses.

### 21 22

## 23 13.4.2.1. Insurance Schemes

24 25 Insurance, including both public and private systems, has been proposed by the UNFCCC and others as an 26 adaptation strategy, serving to reduce, share, and spread climate change induced risk and smooth consumption, 27 especially among poor households (Akter et al., 2011; Hertel and Rosch, 2010; Mechler et al., 2006). Poor people 28 tend to be uninsured, at least in the formal sense, though social networks and informal strategies (risk spreading, 29 drawing on social networks, local credit, asset markets, transfers from local households, dividing herds between kin 30 etc) do act as informal risk management mechanisms (Barnett et al., 2008; Hertel and Rosch, 2010). In the case of 31 flooding in South Western Nigeria in 2008 which affected 65 % of fish farms, for example, the majority of the farms 32 were uninsured, and the few that were insured received untimely and inadequate compensation, and very few 33 obtained any compensation from the government. This both affected people's income and productivity and lead to 34 poor health and starvation (Adebo and Ayelari, 2011).

35

Access to formal insurance schemes can potentially provide a way out of poverty traps (Barnett *et al.*, 2008). It often takes several years for a household to rebuild assets after a climate shock such as drought, meaning that an increase in frequency of such events can trap people into poverty (Dercon, 2006; Hertel and Rosch, 2010). Also, poor people who have no insurance are often forced to invest only in low-risk, low-return production, which prevents them from

40 accumulating enough assets to escape chronic poverty (Barnett *et al.*, 2008; Elbers *et al.*, 2007). Insurance markets

41 may also provide an opportunity for risk-averse farmers to evade culturally-induced poverty traps that bound them

42 to kinship obligation through the moral imperative of sharing which also reduces their incentive for self-motivation

- 43 against climate shocks (Barnett *et al.*, 2008; Di Falco and Bulte, 2011).
- 44

In high-income countries, insurance plays a role for poor people and their livelihoods (Dawson *et al.*, 2011). In a study of a 2008 flooding event in a community in Queensland, Australia, it was found that only 32% of residents and 43% of businesses were insured, in part due to the high cost of insurance on flood plains. Instead, social and

48 institutional networks initiated emergency responses to reduce flood damage; however, relying exclusively on such

- responses may not be viable in the long run since the burden on these mechanisms will increase with climate change
- 50 (Keogh *et al.*, 2011). Few studies exist of whether uninsured groups in high-income countries can be pushed into
- 51 poverty or experience a shift from transient to chronic poverty, as a result of climatic events. Under some socio-

52 economic scenarios (such as for the UK), climate change may raise premiums, for example in flood-prone areas,

53 meaning some people are unable to afford insurance (Dawson *et al.*, 2011).

1 Particular types of insurance have been proposed to reduce poverty, in particular micro-insurance which is directed

2 at low-income people (Biener and Eling, 2012). The costs of micro-insurance are typically low because local

- 3 providers perform all operational and field-level administration, compared to conventional insurance where the
- 4 company provides all the services (Akter *et al.*, 2011). Although the microinsurance industry has grown over the
- 5 past few years (10% per year), only 5% of the potential market is covered (Biener and Eling, 2012). Some of the 6 barriers regarding micro-insurance include the randomness of loss occurrence, information asymmetry, and the
- values regarding intro-insurance mended the randomness of loss occurrence, information asymmetry, and the
   uneven affordability of insurance premiums. Index-based insurance has been suggested to address these obstacles,
- for example through lower transaction costs and simpler contract designs. Weather or crop index insurance is paid
- 9 out when conditions reach a particular predetermined threshold where significant losses are likely to occur –
- 10 particular weather conditions such as excessively high or low cumulative rainfall or temperature peaks affecting
- 11 average crop yields or revenues (Barnett et al., 2008). Systems of insuring animals have also existed for decades in
- 12 Mongolia (Mahul *et al.*, 2009) and have been tested in Kenya (Matsaert *et al.*, 2011). Livestock are insured against
- bad weather such as droughts and storms. Specific formats include weather-based insurance and mortality index insurance. Both can promote proactive responses: if payout is made immediately, people can afford to respond by
- buying supplementary feed, moving to better pastures, and fattening animals. Index-based (livestock mortality)
- insurance is paid any time the mortality rate of adult animals exceeds a certain historical threshold and, hence, is
- more reactive. Index-based risk transfer products are meant to transfer risks outside a low-income rural community.
- 18 This format is particularly relevant for climatic events that strike whole villages or areas, thwarting the capacity of
- 19 community-based risk management options such as social networks
- 20

21 However, livestock insurance is not without problems. Accurate weather and livestock data required for weather-

and mortality-based systems are seldom available in low-income countries. It can be difficult to establish which

23 particular weather condition causes losses, while weather conditions also vary greatly between adjacent areas.

Consequently, basing repayment policies on meteorological stations in a different area, even if relatively close in distance, is problematic. Late payouts can also hamper recovery of premium holders. With shifting pasture lands

- 26 under climate change, background data for calculating relevant indices may become obsolete.
- 27

28 Insurance has been described as a low-regrets climate change adaptation option, for instance in Ethiopia where 29 mechanisms for drought risk financing, including crop insurance, are part of new social protection programmes 30 (Conway and Schipper, 2011). Insurance may be particularly appropriate in areas in which the direction of future 31 rainfall (increase or decrease) is uncertain. However, the viability of insurance systems in the context of climate 32 change is not undisputed. For instance, (Phelan et al., 2011) using a broad conceptualization of insurance including 33 both social insurance (state-provided universal health care) and commercial forms of insurance, argue that the 34 feasibility of insurance systems is dependent on dramatic reductions in emissions as climate change threatens the 35 capacity of insurance systems to pool and spread financial risk on the basis of known probabilities.

36

37 To many poor communities, private insurance systems are often unattractive, with claims frequently exceeding 38 premiums, as witnessed in agricultural/crop insurance programmes in India and Bangladesh (McCord and Churchill, 39 2005; Raju and Chand, 2009) and costly reinsurance for disasters (Akter et al., 2011). Evidence from flood 40 insurance schemes in Bangladesh suggests that illiteracy and poverty lower the demand for insurance due to limited 41 understanding of its potential benefits and sheer lack of financial assets (Akter et al., 2011). Few farmers or herders 42 in low-income countries insure their productive resources – a tendency particularly pronounced among the poor either because of absent or poorly developed insurance markets or amount and timing of premium payments (Giné et 43 44 al., 2008; Hertel and Rosch, 2010; Pierro and Desai, 2008). There are institutional problems, too: the collaboration 45 between insurers and micro-credit providers is often hampered by incongruous motivations and unequal power 46 relations between the different actors in the insurance market (Akter et al., 2011). Options that are financially more 47 viable and socially equitable entail public provision, collaboration between private actors, civil society, and 48 governments in the provision of insurance, making it compulsory for all, and favoring macro rather than micro

- insurance products (Akter *et al.*, 2011; Giné *et al.*, 2008; Pierro and Desai, 2008).
- 50

51 Insurance mechanisms may not help poor people to adapt unless the underlying forces that make certain poor people

- 52 vulnerable, such as economic marginalization, are addressed. Only when insurance is promoted within the context of
- a broader set of measures to strengthen and diversify livelihoods can it overcome maladaptation, for example
- 54 through encouraging more risky behavior such as switching to less drought-resistant crops (Hertel and Rosch, 2010).

1 Otherwise, people may find themselves locked in livelihoods suffering increasing risks under climate change or 2 overexploiting a variable natural resource, such as restocking fishing fleets after a hurricane with new and efficient 3 vessels, at the backdrop of declining fish stocks (Jerneck and Olsson, 2008; Pauly, 2005).

6 13.4.2.2. Humanitarian Aid as Part of Climate Change Adaptation 7

8 The IPCC special report on extreme events (Cooney, 2012) documents the implications of disasters for poor people, 9 their livelihoods, and poverty dynamics, though the concrete effects on human lives, ecosystem services, the 10 informal economy, and other key aspects of poor people's vulnerability remain poorly explored. Evidence from 11 Honduras and Ethiopia suggests that poor people's coping strategies can undermine their well-being both in the 12 short and long term, trapping people in poverty (Carter et al., 2007). To counteract this tendency, disaster risk 13 management is increasingly proposed and tested as an adaptation measure, for example through community-based 14 climate risk reduction ((Meenawat and Sovacool, 2011a; Meenawat and Sovacool, 2011b; Sovacool et al., 2012)). 15 One example of community based adaptation in disaster risk reduction is the innovative 'Triple F' model of Forestry, Fisheries and Food and community-based micro hydro plants (Sovacool, 2012).

16 17

4 5

18 Disaster risk reduction includes both short-term humanitarian aid and disaster management approaches as well as

19 longer-term measures to reduce exposure and vulnerability to disasters resulting from climate change (Cooney,

20 2012). Shorter (practical) and longer term (structural) measures can be synergistic (Cooney, 2012; Tompkins *et al.*,

2008). The IPCC SREX emphasizes low-regrets measures, such as poverty reduction schemes as part of risk
 management and adaptation in flood-prone informal settlements that offer benefits now and lay the foundation for

addressing projected changes (Cooney, 2012). Such examples are documented for Honduras, Brazil, and the

24 Cayman Islands (McSweeney and Coomes, 2011; Tompkins *et al.*, 2008). The integration of such approaches into

25 development planning can provide a window of opportunity to address the structural inequalities that shape socio-

26 environmental vulnerability and multi-dimensional poverty (Tompkins *et al.*, 2008). Risk reduction may be more

27 successful in facilitating deep structural transformation than past development initiatives and anti-poverty

28 interventions, though complementing efforts aimed at enhancing people's adaptive capacity and their livelihood

resilience with macro-level, long-term policy responses is essential (Gippner *et al.*, 2012; Mertz *et al.*, 2009;

- 30 Nuorteva et al., 2010; Rawlani and Sovacool, 2011; Sovacool et al., 2012; Sovacool, 2012; Tompkins et al., 2008).
- 31

However, integrating short-term and longer-term measures is not unproblematic. Some short-term measures can increase longer-term exposure and vulnerability; in addition, short-term impacts of hazards may differ from long-

term impacts and, consequently, require alternative actions (Conway and Schipper, 2011). For example, in Ethiopia,

35 key institutions dealing with disaster prioritize the targeting of transient food insecurity under short-term climate

36 variability; in contrast, a long-term perspective implies emphasizing vulnerability reduction and livelihood security.

37 In the Sahel, improved capacity to manage droughts, prevent famine, and safe lives has been partly successful in

reducing emergencies over the past 35 years (United States. Congress. Office of Technology Assessment, 1986).

39 Nevertheless, results in terms of poverty reduction and transformation of vulnerable livelihood systems have been

40 highly mixed (Batterbury and Warren, 2001; Kates, 2000; Olsson *et al.*, 2005; Reij *et al.*, 2009). Measures that

increase poverty and inequity and undermine livelihoods and adaptive capacity could be considered maladaptive, as
 defined by Barnett and O'Neill (Barnett and O'Neill, 2010).

43 44

46

## 45 13.4.2.3. Household and Community Responses

47 Responses to climate risks and threats, particularly when it comes to coping with risks, have often been classified as 48 reactive vs. proactive (Burton *et al.*, 2006; Smithers and Smit, 1997), spontaneous vs. planned (Smit *et al.*, 1999), or 49 individual vs. collective. Although fuzzy, the distinctions are useful for disentangling different kinds of adaptation 50 responses and their impacts on poverty and inequality (Füssel, 2007).

51

52 Agrawal and Perrin identify five types of autonomous responses reflecting links to different categories of risks

53 (Agrawal and Perrin, 2009). The first four are: a) mobility, which helps address risks across space (McLeman and

54 Smit, 2006; Tacoli, 2009); b) storage, which helps smooth temporal fluctuations in resource availability, thereby

1 reducing risk over time (Howden *et al.*, 2007; Smit and Skinner, 2002); c) diversification, which reduces risks to

- 2 benefit flows from various household assets (Mertz *et al.*, 2009; Smith *et al.*, 2000), and d) communal pooling which
- 3 permits households to pool risks across the entire portfolio of income-generating assets and skills (Linnerooth-Bayer
- and Mechler, 2006). When households lack access to markets, the above classes of adaptation practices constitute a
   full set of analytically distinct, yet collectively exhaustive forms of adaptation. In case markets are accessible,
- full set of analytically distinct, yet collectively exhaustive forms of adaptation. In case markets are accessible,
   climate risks can also be reduced through exchange, making market exchange the fifth type of risk reduction and
- 7 adaptation practices (Halstead and O'shea, 2004).
- 8

Early research presented some evidence about the direction of the impacts of these different adaptation strategies on
poverty distribution and dynamics (Kates, 2000). Several scholars highlight the fact that such strategies can have
positive effects on poverty reduction when they are supported by policy measures, and if institutional links are
available to enable access to resources during scarcity (Adger *et al.*, 2003; Stringer *et al.*, 2009; Urwin and Jordan,
2008). For example, migration in response to predictable climate variability is a well-developed coping mechanism
that can allow migrants to maintain assets, and protect livelihoods (Barnett and Webber, 2010). However, when

- migration occurs because of unexpected, unpredictable, and sudden shocks, it is highly disruptive to livelihoods,
   even if it constitutes the only available option (Gilbert and McLeman, 2010).
- 17

In contrast to migration which is often a last resort option and typically a reactive strategy, both diversification and storage are more proactive adaptation strategies (Smithers and Blay-Palmer, 2001). They are also typically used by

those with some resources or surplus at hand. Diversification of income sources, productive asset holdings,

consumption, and investments can effectively address uncorrelated risks (Osbahr *et al.*, 2008; Seo, 2010), albeit

often in exchange for some loss of income (Alpizar *et al.*, 2011). As a consequence, poorer households simply lack

the cushion in their earnings or sufficient assets to diversify. Pooling, savings, and credit societies as risk-reduction strategies are widespread in most poor societies and play an important role in helping members tide over difficult

strategies are widespread in most poor societies and play an important role in helping members tide over difficult times (Andersson, E., Gabrielsson, S., 2012). To the extent they are developed and managed by communities

themselves, they are likely to be low cost, well targeted, and efficiently administered, even though not necessarily fair. Despite these advantages of supporting livelihoods, caution is needed to identify and rectify gaps in coverage,

vulnerability to widespread risks, and potential elite capture (Bhattamishra and Barrett, 2010).

29 30 31

32

33

# 13.5. Evidence of the Interaction between Poverty Alleviation Measures, Climate Change, and Climate Change Responses

This section provides an overview of interactions between climate change, climate change responses and poverty alleviation measures. Because climate change interacts in a myriad way with livelihoods and poverty it is important to assess how this interaction relates to ongoing and future policies for poverty alleviation in order to capture synergies and avoid conflicts. The section covers three broad areas of poverty alleviation, the Millennium Development Goals (MDG), social protection programs and energy access programs.

39 40

## 41 13.5.1. Millennium Development Goals

42 43 In 2000, 189 nations pledged to free people from extreme poverty and multiple deprivations through a human 44 development-centred approach. This became the eight MDGs, to be achieved by 2015. Countries renewed their 45 commitment to these goals in 2010. The IPCC Fourth Assessment Report (Yohe, G.W., Lasco, R.D., Ahmad, O.K., 46 Arnell, N.W., Cohen, S.J., Hope, C., Janetos, A.C., and Perez, R.T., 2007), highlighted that - with very high 47 *confidence* –climate change will impede nations' ability to achieve sustainable development pathways as measured, 48 for example by long-term progress towards the MDGs. While climate change may undermine efforts to reach the 49 MDGs, the failure to reach these goals in due time has significant non-climatic causes (e.g. (Hellmuth and 50 International Research Institute for Climate and Society, 2007; UNDP (United Nations Development Programme), 51 2007)). However, empirical assessments of the impact of climate change on MDG attainment are limited (Fankhauser and Schmidt-Traub, 2011) and estimates of the costs of achieving the MDGs (Bourguignon et al., 52

53 2008) do not include the additional requirement for adaptation or provisions for a more hostile climate. Similarly,

sectoral analyses of the cost of achieving individual MDGs, commonly do not include the additional cost of adapting
 to the impacts of climate change (Jones *et al.*, 2003).

3

4 Despite a growing body of literature and experience, there remains *limited evidence* to suggest that either observed 5 or projected climate change impacts are being systematically integrated into poverty reduction programming or that 6 such programming results in substantial increases in resilience to covariate and idiosyncratic shocks and stresses 7 (Bene *et al.*, 2012). However, some notable cases exist, such as the Productive Safety Net Programme in Ethiopia, 8 which has sought to consider the impact of climate change and disasters on outcomes, including on high school 9 graduation levels (Gilligan *et al.*, 2009).

10 11

# *13.5.2. Social Protection Programs* 13

14 Social protection describes all public and private initiatives that provide income or asset transfers to the poor, protect 15 the vulnerable against livelihood risks, and enhance the social status and rights of the marginalized (Devereux and 16 Sabates-Wheeler, 2004). These initiatives have the overall objectives of extending the benefits of economic growth, 17 and reducing the economic and social vulnerability of poor, vulnerable and marginalized groups. They are primarily 18 considered to provide 'protection' for poverty reduction measures and other social programs, not poverty reduction 19 measures in themselves. Social protection can be divided into core interventions, such as asset transfers, income 20 transfers and public works, and *complementary* interventions, such as micro-credit services, social development, 21 skills training and market enterprise programs. Social protection has risen significantly up the international policy 22 agenda in recent years, partly due to the impacts of the global financial crises in the late 1990 and early and late 23 2000s on poor and marginalized people (Davies and McGregor, 2009)

24

It is increasingly recognized that social protection can play an important role in supporting pro-poor climate change adaptation and disaster risk reduction for vulnerable populations in developing countries by strengthening their resilience to shocks (Heltberg *et al.*, 2010; Stern, 2007). However, little research exists on social protection and

policies for poor people in middle- to high-income countries. There is growing consensus among practitioners and

researchers that social protection can be an important approach to helping the chronically poor reduce risk and

minimize their need to erode valuable and scarce assets when faced with shocks (Barrientos, 2011; Dercon, 2011;

- 31 Devereux, S., Davies, M., McCord, A., Slater, R., Freeland, N., Ellis, F., White, P., 2010). Table 13-2 provides a
- summary of the social protection measures and instruments, and associated adaptation and disaster risk reduction
   benefits (Davies *et al.*, 2009)
- 33 34

## 35 [INSERT TABLE 13-2 HERE

Table 13-2: Types of social protection. Adapted after Arnall *et al.* (2010) and Davies and McGregor (2009).]

37

38 As Table 13-2 indicates, social protection offers a wide range of benefits for adaptation and DRR, both in response

to short-term climate disasters, as well as long-term risks posed by climate change, though much of the literature

40 remains at a normative level. The concepts of Adaptive Social Protection (ASP) (Davies *et al.*, 2007; Davies and

41 McGregor, 2009) and Climate Responsive Social Protection (CRSP) (Kuriakose *et al.*, 2012) both provide a

42 framework for the integration of climate change adaptation and disaster risk reduction that goes beyond traditional

43 social protection such as food-for-work programs. In spite of these conceptual advancements, there are only a few

44 detailed studies on the effectiveness of social protection implementation for responding to and preparing for climate

45 events and climatic changes. Of the studies that do exist, most have been conducted in South Asia (Arnall *et al.*,

46 2010; Heltberg *et al.*, 2009), although a number have also been completed in relation to individual safety net

47 programmes in sub-Saharan Africa (Devereux *et al.*, 2006; Slater *et al.*, 2006).

48

49 Social protection approaches are increasingly used in post-disaster situations to avoid long-term increases in poverty

as a result of lost assets. In the post-disaster environment, preliminary lessons from Ethiopia's nation-wide

51 Productive Safety Net Programme (PSNP), which assists the most chronically impoverished with cash transfers and

- 52 cash-for-work schemes, reveal a positive effect on household food consumption (Devereux *et al.*, 2006) and a
- reduction in 'distress selling' of assets as well as the protection of household assets (Slater *et al.*, 2006). Other social
- 54 protection instruments used occasionally in the global south are conditional cash transfers, near-cash instruments

1 such as vouchers and fee waivers, social funds, and specific services such as child protection, orphanages, and 2 rehabilitation for persons with disabilities (Heltberg et al., 2009). In Bangladesh, recent experiences of asset restocking following disasters (Devereux and Coll-Black, 2007; Marks, 2007; Tanner et al., 2007) demonstrate that 3 such approaches can contribute to reducing vulnerability to climate shocks by providing liquidity and alternative 4 5 sources of income during times of household stress (Davies et al., 2009). In addition, starter packs and seed fairs 6 have revealed success in boosting food production at the national and household level (Devereux and Coll-Black, 7 2007). These have been more commonly used in Africa, although concern has been expressed that inputs sourced 8 through commercial seed and fertilizer companies are sometimes inappropriate to local cropping patterns and agro-9 ecological conditions (Davies et al., 2009).

10 11

### 12 *13.5.3. Energy Access and Poverty Reduction* 13

14 There is a strong correlation between energy consumption, which accounts for the majority of global greenhouse gas emissions, and per capita income (Edenhofer et al., 2011; Modi et al., 2005). Lack of access to adequate energy 15 16 limits economic and human development (AGECC (Advisory Group on Energy and Climate Change), 2010) and 17 access to modern energy services is a recognized prerequisite for achieving the MDGs (AGECC (Advisory Group 18 on Energy and Climate Change). 2010: GNESD (Global Network on Energy for Sustainable Development). 2007: 19 Modi et al., 2005). Globally, 1.4 billion people do not have access to electricity and thus have no light in the 20 evening, poor access to modern communication technologies, inadequate education and health facilities, and limited 21 power for economic activities (IEA (International Energy Agency), 2011). The 3 billion people dependent on 22 traditional solid fuels for cooking energy (IEA (International Energy Agency), 2011), suffer the ill-effects of indoor 23 air pollution, which leads to 2 million premature deaths each year (Jerneck and Olsson, 2011), and spend a 24 significant amount of time collecting fuel (Jerneck, A., Olsson, L., 2012). Under business as usual scenarios, these 25 numbers will have changed little by 2030 (AGECC (Advisory Group on Energy and Climate Change), 2010; IEA 26 (International Energy Agency), 2011).

20

Access to affordable and reliable modern energy services can reduce household expenditure on energy, reduce the opportunity cost of time spent collecting fuel, improve productivity and increase livelihood strategy options by widening opportunities for productive activity (Practical Action, 2010). However, there is limited evidence that access to modern energy directly or indirectly reduces income poverty. Access to modern fuels for cooking improves health status, especially for women and children (Jerneck, A.,Olsson, L., 2012; WHO (World Health Organization) and UNDP (United Nations Development Programme), 2009), while access to electricity improves people's sense of security and provides opportunities for lifestyle changes.

35

36 Renewable energy technologies can be used to increase access to modern energy services in developing countries 37 and minimize GHG emissions from the increased energy consumption associated with poverty reduction (Edenhofer 38 et al., 2011). Their potential varies according to local geography and context (IEA (International Energy Agency), 39 2011). Apart from low GHG emissions, benefits from the use of renewable energy can be in cost-savings relative to 40 the use fossil fuels, in reduced dependency on imported fuels and in employment creation in the provision of 41 renewable energy services (Edenhofer et al., 2011). Renewable electricity can be competitive under existing market 42 conditions, particularly for rural mini-grid and off grid schemes (IEA (International Energy Agency), 2011). The 43 competitiveness of renewable energy is improving as the cost of some renewable energy technologies falls (e.g. 44 solar PV and wind) (IEA (International Energy Agency), 2011) and the real cost of oil increases (Edenhofer et al., 45 2011; IEA (International Energy Agency), 2011). However, renewable energy consumption by low-income 46 households will have a marginal impact on fuel imports. Currently, there is limited evidence to suggest that 47 renewable energy technologies have the potential to create more employment than conventional energy systems 48 (Akella et al., 2009; Karakezi et al., 2004).

49 50

51

52

### 13.6. Synthesis and Research Gaps

A growing body of literature addresses the linkages between poverty and climate change. However, there still exist important gaps that make assessing the multi-scalar impacts of climate change on livelihoods and poverty a truly 1 daunting task. The most prevalent measurements of poverty focus on income or a combination of the MDGs, often

2 disregarding other dimensions of poverty and its inherent dynamics. Too little is known about the intensity of

3 poverty below the standard of the International Poverty Line, the distribution of poverty at lower levels of analysis

such as within households, poverty dynamics over time, and critical thresholds to long-lasting poverty traps that will
 inhibit beneficial livelihood transformations under climate change. An appreciation of the multi-dimensional nature

5 inhibit beneficial livelihood transformations under climate change. An appreciation of the multi-dime 6 of poverty is fundamental for understanding the complex poverty-livelihood-climate change nexus.

7

8 An assessment of current impacts of climate change on livelihoods and poverty has revealed the following key gaps. 9 First, there remains a lack of rigorous data collection and analysis, particularly with respect to 'small' disasters in 10 poor people's lives that often go unnoticed (Ahmed et al., 2009; Hardoy and Pandiella, 2009), leading to significant 11 underestimation of embodied experiences with climate change through the fabric of everyday life where loss and 12 harm remain largely undetected (Tschakert et al., 2011). Hence, there is a need for more climatological research 13 informed by the needs of vulnerable livelihoods, for instance on the effects of changing winds as a combined result 14 of climate change and land cover change and their effects on increasing evaporation with implications for water 15 availability as well as changing diurnal temperature ranges important for various vector borne diseases, wellbeing 16 and heat stress on people, plants and livestock. Second, too few efforts have been made to understand the power 17 imbalances and the discriminatory institutional mechanisms that perpetuate inequality, particularly those linked to 18 gender, race, and ethnicity, and make certain groups of people particularly harmed by climate change (Alston, 2011; 19 Arora-Jonsson, 2011; Demetriades and Esplen, 2008). Third, very scant evidence exists on the impacts of climatic changes on children (Bartlett, 2008; Pradhan et al., 2007) and people with disabilities, both physical and mental. 20 21 Fourth, more research is needed to systematically assess shifts from transient to chronic poverty as a response to 22 climatic and non-climatic stressors. Many of these shifts remain hidden, incompletely captured in poverty statistics 23 and dominant disaster discourses. Fifth, there is a growing need to identify poverty traps and critical thresholds 24 triggered by climatic changes that push transient poor into a chronic state of poverty. Sixth, very limited research 25 exists to date that investigates the impacts of climate change and extreme events on poor people and livelihoods in 26 middle- to high-income countries, despite mounting examples of observed impacts, including the European heat 27 wave, Hurricane Katrina in the U.S., and the ten-year drought in Australia, as well as increasing evidence of rising 28 poverty and inequality in the global North (Gower et. al., 2012; New et al., 2011). The large majority of current 29 research on the nexus between poverty and climate change is conducted in developing countries, mainly in the 30 poorest regions. Seventh, the complex linkages of climate change responses, livelihood trajectories, and poverty 31 dynamics deserves more concentrated attention. Finally, only scarce evidence exists that illustrates successful 32 livelihood transformations as a result of climatic and other environmental stresses.

33

34 Equally important are the gaps identified with respect to future climate impacts on livelihoods and poverty. First, it 35 is exceedingly difficult to foresee poverty levels for 2030 and beyond (Hertel et al., 2010). Key assumptions in 36 economic analyses, such as constant within-country distribution of per-capita income over time and non-adjusted 37 agricultural prices, technology, and inputs, are restrictive when projecting poverty in the distant future (Seo et al., 38 2009; Skoufias et al., 2011b). Second, no prediction exists as to individual poverty trajectories, although higher 39 individual burden than aggregate national projections would be expected (Mendelsohn et al., 2006). Third, not 40 enough consideration is given to extreme shock events that exceed historical evidence (Ahmed *et al.*, 2009) and 41 more diverse, low-probability-high impact scenarios (Burke et al., 2011; New et al., 2011; Nicholls et al., 2011), 42 resulting in an underestimation of impacts on the lives and livelihoods of poor and marginalized people. Fourth, 43 projections across space and time make detection and attribution difficult as model parameters tend to vary 44 significantly. Fifth, the large majority of projections leave out adaptive and mitigative measures, including climate 45 change risk management tools, to reduce negative impacts on the poor (e.g., (Assuncao and Cheres, 2008; Iglesias et 46 al., 2011; Jacoby et al., 2011; Jones and Thornton, 2009; Liu et al., 2008; Xu et al., 2009)). Sixth, climate change 47 impacts are often projected onto estimates for agricultural production and economic growth, portraying a linear 48 relationship with poverty headcounts while omitting potentially more vital facets of multi-dimensional poverty. 49 Seventh, there is a lack of systematic research on the direct and indirect effects climate change instruments such as 50 the CDM and REDD on livelihoods and poverty, and how such research can inform policy formulation and 51 implementation processes. Finally, policy responses, especially when involving capital intensive and high-tech agriculture for increasing agricultural production, need to be scrutinized for their impacts on the poor. 52 53

1 2 3

### **Frequently Asked Questions**

#### 4 FAQ 13.1: How important are climate change-driven impacts on poverty and livelihoods in comparison to other 5 drivers and causes of poverty?

6 Poverty is a multi-faceted phenomenon, and climate change interacts with poverty in many different ways. There is 7 clear evidence that direct impacts of climate extremes, such as floods, droughts, heat-waves, and hurricanes, are 8 having profound effects on people who are poor and, consequently, less protected in terms of housing and 9 infrastructure and less able to participate in decision-making on adaptation. People who are poor and are net buyers 10 of food, particularly the urban poor, have been severely affected by increasing food prices. This is a major reason for

11 the large number and even increasing number of food-insecure people across the world. Climate- related drivers

12 often co-exist and amplify other drivers of poverty, such as lack of access to markets, credits, health services,

13 unequal power structures, and political influence. Unfavorable natural conditions in terms of soils, climate, and

14 geographical location also play important roles in combination with climate change impacts.

15

#### 16 FAQ 13.2: What livelihoods are particularly vulnerable to climate change impacts?

17 Livelihoods that are closely intertwined with climate-sensitive natural resources, such as rain-fed agriculture,

18 pastoralism, and fishing are particularly vulnerable to impacts of climate change. Livelihoods in climate-sensitive

19 locations, such as low lying coastal areas, flood plains, dry-lands, and mountainous regions are also highly

20 vulnerable. In urban areas, poor people are often forced to inhabit hazardous areas such as areas prone to floods and

21 landslides. Urban slums are acutely vulnerable to combinations of heat-waves and high levels of air-pollution.

22 Moreover, children- and female-headed households and other marginalized populations often suffer multiple

23 deprivations and inequalities that make them exceedingly vulnerable to climatic and other stressors rather than their 24 particular livelihood per se.

25

#### 26 FAQ 13.3: Are there unintended and negative consequences of climate change policies for people who are poor?

27 Several climate change policies may be detrimental to people who are poor. For example, the production of biofuels 28 such as ethanol and bio-diesel to replace petrol and diesel compete for agricultural land with food production. It is

29 clear that many poor people across the world are suffering from exceptionally high food prices since 2008. There is

30 most likely a link between biofuels and soaring food prices but the strength of it is unclear. The recent rapid increase

31 in large scale land acquisitions, often detrimental to poor people, may also be to some extent linked to food and

32 energy policies in the developed world. The construction of dams for hydro-electrical development is in many cases

33 detrimental to poor people who may suffer from eviction or degradation of their livelihoods.

34

#### 35 FAQ 13.4: What kind of climate change policies and instruments would best promote poor people's ability to 36 move out of poverty?

37 Climate policies that not only address mitigation or adaptation but also the underlying structural causes of poverty 38 and inequality will be most successful for enhancing livelihood resilience and poverty reduction. This includes 39 adaptive social protection programs that foster asset protection and promotion as well as more inclusive participation 40 in decision-making. On the mitigation front, provision of clean energy for cooking has a large potential for reducing 41 emissions of both greenhouse gases and aerosols (soot) from burning of biomass, coal, or animal dung. Such

42 mitigation policies would alleviate the reproductive hardship particularly for women and provide a range of other

- 43 social, environmental, and economic co co-benefits.
- 44
- 45

#### 46 References

- 47
- 48 Abam, T., C. Ofoegbu, C. Osadebe, and A. Gobo, 2000: Impact of hydrology on the Port-Harcourt-Patani-Warri 49 road. Environmental Geology, 40(1), 153-162.
- 50 ActionAid, 2006: Climate Change and Smallholder Farmers in Malawi: Understanding Poor People's Experiences in 51 Climate Change Adaptation, London, 8 pp.
- 52 Adano, W.R., T. Dietz, K. Witsenburg, and F. Zaal, 2012: Climate change, violent conflict and local institutions in 53
- Kenya's drylands. Journal of Peace Research, 49(1), 65-80.

1	Adebo, G.M. and T.A. Ayelari, 2011: Climate change and vunerability of fish farmers in southwestern nigeria.
2	African Journal of Agricultural Research, 6(18), 4230-4238.
3	Adger et al., 2007: Chapter 17: Assessment of adaptation practices, options, constraints and capacity. In:
4	Climate change 2007: Synthesis report. contribution of working groups I, II and III to the fourth assessment
5	report of the intergovernmental panel on climate change. [IPCC (ed.)]. IPCC, Geneva, Switzerland.
6	Adger, W.N., 2010: Climate change, human well-being and insecurity. <i>New Political Economy</i> , <b>15</b> (2), 275-292.
7	Adger, W.N., S. Dessai, M. Goulden, M. Hulme, I. Lorenzoni, D.R. Nelson, L.O. Naess, J. Wolf, and A. Wreford,
8 9	2009: Are there social limits to adaptation to climate change? <i>Climatic Change</i> , <b>93</b> (3), 335-354.
9 10	Adger, W.N., S. Huq, K. Brown, D. Conway, and M. Hulme, 2003: Adaptation to climate change in the developing world. <i>Progress in Development Studies</i> , <b>3</b> ( <b>3</b> ), 179-195.
10	AGECC (Advisory Group on Energy and Climate Change), 2010: Energy for a Sustainable Future: Summary
12	Report and Recommendations, The United Nations, New York, .
12	Agrawal, A., D. Nepstad, and A. Chhatre, 2011: Reducing emissions from deforestation and forest degradation.
13	Agrawar, A., D. Repstad, and A. Chinatte, 2011. Reducing emissions from derorestation and forest degradation. Annual Review of Environment and Resources, <b>36</b> (1).
14	Agrawal, A. and N. Perrin, 2009: Climate adaptation, local institutions and rural livelihoods. <i>Adapting to Climate</i>
16	Change: Thresholds, Values, Governance, 350-367.
17	Aguilar, L., 2007: Climate change briefing: Gender and climate Change–Women as agents of change. The World
18	Conservation Union.
19	Ahmed, S.A., N.S. Diffenbaugh, and T.W. Hertel, 2009: Climate volatility deepens poverty vulnerability in
20	developing countries. Environmental Research Letters, 4, 034004.
20	Ajanovic, A., 2011: Biofuels versus food production: Does biofuels production increase food prices? <i>Energy</i> , <b>36(4)</b> ,
22	2070-2076.
23	Akella, A., R. Saini, and M. Sharma, 2009: Social, economical and environmental impacts of renewable energy
24	systems. <i>Renewable Energy</i> , <b>34(2)</b> , 390-396.
25	Aksoy, A. and A. Isik-Dikmelik, 2008: Are low food prices pro-poor? Net food buyers and sellers in low-income
26	countries.
27	Akter, S., R. Brouwer, P.J.H. van Beukering, L. French, E. Silver, S. Choudhury, and S.S. Aziz, 2011: Exploring the
28	feasibility of private micro flood insurance provision in bangladesh. Disasters, <b>35(2)</b> , 287-307.
29	Alderman, H., 2010: Safety nets can help address the risks to nutrition from increasing climate variability. The
30	Journal of Nutrition, 140(1), 148S-152S.
31	Alkire, S., 2005: Valuing freedoms: Sen's capability approach and poverty reduction. Oxford University Press,
32	USA.
33	Alkire, S. and J. Foster, 2011: Understandings and misunderstandings of multidimensional poverty measurement.
34	Journal of Economic Inequality, 1-26.
35	Alkire, S., J.M. Roche, M.E. Santos, and S. Seth, 2011: Multidimensional poverty index 2011: Brief methodological
36	note. OPHI Website.
37	Alkire, S. and M.E. Santos, 2010: Acute Multidimensional Poverty: A New Index for Developing Countries. UNDP.
38	Human Development Research Paper 2010/11, United Nations Development Program.
39	Allison, E.H., A.L. Perry, M.C. Badjeck, W. Neil Adger, K. Brown, D. Conway, A.S. Halls, G.M. Pilling, J.D.
40	Reynolds, and N.L. Andrew, 2009: Vulnerability of national economies to the impacts of climate change on
41	fisheries. Fish and Fisheries, 10(2), 173-196.
42	Alpizar, F., F. Carlsson, and M.A. Naranjo, 2011: The effect of ambiguous risk, and coordination on farmers'
43	adaptation to climate changeA framed field experiment. <i>Ecological Economics</i> .
44	Alston, M., 2010: Rural male suicide in australia. <i>Social Science &amp; Medicine</i> .
45	Alston, M., 2011: Gender and climate change in australia. <i>Journal of Sociology</i> , <b>47</b> (1), 53-70.
46 47	Anand, P., G. Hunter, and R. Smith, 2005: Capabilities and well-being: Evidence based on the Sen–Nussbaum
47 48	approach to welfare. <i>Social Indicators Research</i> , <b>74(1)</b> , 9-55. Andersen, L. and D. Verner, 2009: Social impacts of climate change in Bolivia: A municipal level analysis of the
48 49	effects of recent climate change on life expectancy, consumption, poverty and inequality.
49 50	Anderson, D.M. and V. Broch-Due, 2000: <i>The poor are not us: Poverty and pastoralism in eastern Africa</i> . James
51	Currey Ltd.
52	Anderson, E., 2006: Potential impacts of climate change on \$2 a day poverty and child mortality in sub-Saharan
53	Africa and South Asia. Unpublished manuscript. Overseas Development Institute.UK.

1 2	Andersson, E., Gabrielsson, S., 2012: 'Because of poverty, we had to come together': Collective action for improved food security in rural Kenya and Uganda. <i>International Journal of Agricultural Sustainability</i> , <b>in press</b> .
3 4	Anik, S.I. and M.A.S.A. Khan, 2011: Climate change adaptation through local knowledge in the north eastern region of bangladesh. <i>Mitigation and Adaptation Strategies for Global Change</i> , 1-18.
5	Anseeuw, W., L.A. Wily, L. Cotula, and M. Taylor, 2012: Land Rights and the Rush for Land: Findings of the
6	Global Commercial Pressures on Land Research Project, International Land Coalition, Rome, 74 pp.
7	Antle, J.M. and J.J. Stoorvogel, 2009: Payments for ecosystem services, poverty and sustainability: The case of
8	agricultural soil carbon sequestration. Payment for Environmental Services in Agricultural Landscapes, 133-
o 9	161.
9 10	Apata, T.G., K. Samuel, and A. Adeola, 2009: Analysis of climate change perception and adaptation among arable
10	food crop farmers in south western Nigeria. In: Proceedings of Contributed paper prepared for presentation at
12	the international association of agricultural economists' 2009 conference, Beijing, China, August 16.
12	Ariza-Montobbio, P., S. Lele, G. Kallis, and J. Martinez-Alier, 2010: The political ecology of jatropha plantations
13	for biodiesel in Tamil Nadu, India. <i>The Journal of Peasant Studies</i> , <b>37(4)</b> , 875-897.
15	Arnall, A., K. Oswald, M. Davies, T. Mitchell, and C. Coirolo, 2010: Adaptive social protection: Mapping the
16	evidence and policy context in the agriculture sector in South Asia. <i>IDS Working Papers</i> , <b>2010</b> ( <b>345</b> ), 01-92.
17	Arndt, C., R. Benfica, F. Tarv, J. Thurlow, and R. Uaiene, 2009: Biofuels, poverty, and growth: A computable
18	general equilibrium analysis of Mozambique. In: pp. 102008.
19	Arndt, C., R. Benfica, and J. Thurlow, 2011: Gender implications of biofuels expansion in Africa: The case of
20	mozambique. World Development.
21	Arora-Jonsson, S., 2011: Virtue and vulnerability: Discourses on women, gender and climate change. <i>Global</i>
22	Environmental Change.
23	Assuncao, J.J. and F.F. Cheres, 2008: Climate change, agricultural productivity and poverty. <i>Background Paper for</i>
24	De La Torre, A., P.Fajnzylber, and J.Nash (2009), Low Carbon, High Growth–Latin American Responses to
25	Climate Change: An Overview." Washington, DC: World Bank.
26	Auty, R.M. (ed.), 2004: <i>Resource abundance and economic development</i> . Oxford University Press, New York, pp.
27	356.
28	Ayers, J. and S. Huq, 2009: Community-based adaptation to climate change: An update. IIED, London, UK.
29	Ayyappan, R., S. Sankar, P. Rajkumar, and K. Balakrishnan, 2009: Work-related heat stress concerns in automotive
30	industries: A case study from Chennai, India. Global Health Action, 2.
31	Baccini, M., A. Biggeri, G. Accetta, T. Kosatsky, K. Katsouyanni, A. Analitis, H.R. Anderson, L. Bisanti, D.
32	D'Ippoliti, and J. Danova, 2008: Heat effects on mortality in 15 European cities. Epidemiology, 19(5), 711.
33	Badjeck, M.C., E.H. Allison, A.S. Halls, and N.K. Dulvy, 2010: Impacts of climate variability and change on
34	fishery-based livelihoods. Marine Policy, 34(3), 375-383.
35	Baffes, J., T. Haniotis, and W. Bank, 2010: Placing the 2006/08 commodity price boom into perspective. World
36	Bank.
37	Balakrishnan, K., A. Ramalingam, V. Dasu, J.C. Stephen, M.R. Sivaperumal, D. Kumarasamy, K. Mukhopadhyay,
38	S. Ghosh, and S. Sambandam, 2010: Case studies on heat stress related perceptions in different industrial
39	sectors in southern India. Global Health Action, 3.
40	Bandiera, O., I. Barankay, and I. Rasul, 2005: Cooperation in collective action*. <i>Economics of Transition</i> , <b>13(3)</b> ,
41	473-498.
42	Barnett, B.J., C.B. Barrett, and J.R. Skees, 2008: Poverty traps and index-based risk transfer products. World
43	Development, <b>36(10)</b> , 1766-1785.
44	Barnett, J. and S. O'Neill, 2010: Maladaptation. Global Environmental Change, 20(2), 211-213.
45	Barnett, J. and M. Webber, 2010: Accommodating migration to promote adaptation to climate change. <i>World Bank</i>
46	Policy Research Working Paper no.5270.
47	Barrett, C., M. Bezuneh, D. Clay, and T. Reardon, 2001: Heterogeneous constraints, incentives and income
48	diversification strategies in rural Africa.
49 50	Barrett, C. and J. McPeak, 2006: Poverty traps and safety nets. <i>Poverty, Inequality and Development</i> , 131-154.
50	Barrientos, A., 2011: Social protection and poverty. <i>International Journal of Social Welfare</i> , <b>20</b> (3), 240-249.
51 52	Barron, J., J. Rockström, F. Gichuki, and N. Hatibu, 2003: Dry spell analysis and maize yields for two semi-arid
52 53	locations in east africa. <i>Agricultural and Forest Meteorology</i> , <b>117(1–2)</b> , 23-37. Bartlett, S., 2008: Climate change and urban children: Impacts and implications for adaptation in low-and middle-
55 54	income countries. <i>Environment and Urbanization</i> , <b>20(2)</b> , 501-519.
54	meome countres. Environment una Orbanization, <b>20</b> (2), 301-312.

- 1 Basnet, R., 2009: Carbon ownership in community managed forests. *Journal of Forest and Livelihood*, **8**(1), 77-83.
- Basu, R. and J.M. Samet, 2002: Relation between elevated ambient temperature and mortality: A review of the
   epidemiologic evidence. *Epidemiologic Reviews*, 24(2), 190-202.
- Batterbury, S., 2001: Landscapes of diversity: A local political ecology of livelihood diversification in south-western
   niger. *Cultural Geographies*, 8(4), 437-464.
- Batterbury, S. and A. Warren, 2001: The African Sahel 25 years after the great drought: Assessing progress and
   moving towards new agendas and approaches. *Global Environmental Change*, 11(1), 1-8.
- Bebbington, A., 1999: Capitals and capabilities: A framework for analyzing peasant viability, rural livelihoods and
   poverty. *World Development*, 27(12), 2021-2044.
- Behrman, J., R. Meinzen-Dick, and A. Quisumbing, 2012: The gender implications of large-scale land deals.
   *Journal of Peasant Studies*, 39(1), 49.
- Bell, J., M. Brubaker, K. Graves, and J. Berner, 2010: Climate change and mental health: Uncertainty and
   vulnerability for Alaska natives. *CCH Bulletin no*, **3**.
- Bene, C., S. Devereux, and R. Sabates-Wheeler, 2012: Impacts of covariate and idiosyncratic shocks on household
   resilience: Analysis from Ethiopia's productive safety net programme. Manuscript in review.
- Berry, H.L., K. Bowen, and T. Kjellstrom, 2010: Climate change and mental health: A causal pathways framework.
   *International Journal of Public Health*, 55(2), 123-132.
- Bhattamishra, R. and C.B. Barrett, 2010: Community-based risk management arrangements: A review. World
   Development, 38(7), 923-932.
- Bibi, S., J. Cockburn, M. Coulibaly, and L. Tiberti, 2010: The impact of the increase in food prices on child poverty
   and the policy response in mali. *Child Welfare in Developing Countries*, 247-296.
- Biener, C. and M. Eling, 2012: Insurability in microinsurance markets: An analysis of problems and potential
   solutions. *The Geneva Papers on Risk and Insurance-Issues and Practice*, 37(1), 77-107.
- Bindi, M. and J.E. Olesen, 2011: The responses of agriculture in Europe to climate change. *Regional Environmental Change*, 11, 151-158.
- Borges da Cunha, K., A. Walter, and F. Rei, 2007: CDM implementation in Brazil's rural and isolated regions: The
   amazonian case. *Climatic Change*, 84(1), 111-129.
- Borras Jr, S. and J. Franco, 2011: Political dynamics of land grabbing in Southeast Asia: Understanding Europe's
   role. *Amsterdam: Transnational Institute*.
- Borras Jr, S.M., R. Hall, I. Scoones, B. White, and W. Wolford, 2011: Towards a better understanding of global land
   grabbing: An editorial introduction. *The Journal of Peasant Studies*, 38(2), 209-216.
- Borras, J., J. Franco, C. Kay, and M. Spoor, 2011: Land grabbing in Latin America and the Caribbean in broader
   international perspectives. *Image [Node-Id]*.
- Bourguignon, F., C. Diaz-Bonilla, and H. and Lofgren, 2008: *Aid, Service Delivery, and the Millennium Development Goals in an Economy-Wide Framework*, The World Bank, Washington DC.
- Boyd, E. and M.K. Goodman, 2011: The clean development mechanism as ethical development?: Reconciling
   emissions trading and local development. *Journal of International Development*, 23(6), 836-854.
- Boyd, E. and S. Juhola, 2009: Stepping up to the climate change: Opportunities in re conceptualising development
   futures. *Journal of International Development*, 21(6), 792-804.
- Bradshaw, S., 2010: Women, poverty, and disasters: Exploring the links through Hurricane Mitch in Nicaragua. In: *The international handbook of gender and poverty: Concepts, research, policy*. [Chant, S. (ed.)]. Edward Elgar
  Pub, Cheltenham, UK, pp. 627.
- Brockhaus, M. and H. Djoudi, 2008: Adaptation at the interface of forest ecosystem goods and services and
  livestock production systems in northern Mali. *Center for International Foresty Research (CIFOR) Information Brief.Bogor, Indonesia: CIFOR. Http://www.Cifor.Cgiar.org/publications/pdf\_files/Infobrief/019- Infobrief.Pdf>.Accessed April*, 19, 2010.
- Brody, A., J. Demetriades, and E. Esplen, 2008: Gender and climate change: Mapping the linkages; A scoping study
  on knowledge and gaps BRIDGE, institute of development studies, Brighton. *England. June*.
- 49 Brouwer, R., S. Akter, L. Brander, and E. Haque, 2007: Socioeconomic vulnerability and adaptation to
- 50 environmental risk: A case study of climate change and flooding in Bangladesh. *Risk Analysis*, **27(2)**, 313-326.
- Buechler, S., 2009: Gender, water, and climate change in Sonora, Mexico: Implications for policies and programmes
   on agricultural income-generation. *Gender & Development*, 17(1), 51-66.
- Bullard, B.D. and B. Wright (eds.), 2009: *Race, place, and environmental justice after Hurricane Katrina: Struggles to reclaim, rebuild, and revitalize New Orleans and the Gulf Coast.* Westview Press, Boulder, CO.

- Bunce, M., S. Rosendo, and K. Brown, 2010a: Perceptions of climate change, multiple stressors and livelihoods on marginal African coasts. *Environment, Development and Sustainability*, **12(3)**, 407-440.
- 3 Bunce, M., K. Brown, and S. Rosendo, 2010b: Policy misfits, climate change and cross-scale vulnerability in coastal
- 4 africa: How development projects undermine resilience. *Environmental Science & Policy*, **13(6)**, 485-497.
- 5 Burke et al., 2011: *Reefs at risk revisited* World Resources Institute, Washington, D.C.
- Burke, M., J. Dykema, D. Lobell, E. Miguel, and S. Satyanath, 2011: Incorporating climate uncertainty into
   estimates of climate change impacts, with applications to US and African agriculture. *NBER Working Paper no.* 17092.
- Burton, I., E. Diringer, and J. Smith, 2006: *Adaptation to climate change: International policy options*. Pew Center
   on Global Climate Change Arlington, VA.
- Byg, A. and J. Salick, 2009: Local perspectives on a global phenomenon--climate change in eastern Tibetan villages.
   *Global Environmental Change*, 19(2), 156-166.
- Caldwell, T.M., A.F. Jorm, and K.B.G. Dear, 2004: Suicide and mental health in rural, remote and metropolitan
   areas in Australia. *Medical Journal of Australia*, 181(7), 10.
- Campbell, B., S. Mitchell, and M. Blackett, 2009: Responding to climate change in Vietnam. Opportunities for
   improving gender equality. *Oxfam–UNDP Vietnam. Hanoi.*
- Caplow, S., P. Jagger, K. Lawlor, and E. Sills, 2011: Evaluating land use and livelihood impacts of early forest
   carbon projects: Lessons for learning about REDD. *Environmental Science & Policy*, 14(2), 152-167.
- Carney, J., 1996: Converting the wetlands, engendering the environment. *Liberation Ecologies: Environment, Development, Social Movements*, 165-186.
- Carr, E.R., 2008: Between structure and agency: Livelihoods and adaptation in Ghana's central region. *Global Environmental Change*, 18(4), 689-699.
- Carter, M.R., P.D. Little, T. Mogues, and W. Negatu, 2007: Poverty traps and natural disasters in Ethiopia and
   honduras. *World Development*, 35(5), 835-856.
- Cashman, A., L. Nurse, and C. John, 2010: Climate change in the Caribbean: The water management implications.
   *The Journal of Environment & Development*, 19(1), 42-67.
- Challinor, A., T. Wheeler, C. Garforth, P. Craufurd, and A. Kassam, 2007: Assessing the vulnerability of food crop
   systems in Africa to climate change. *Climatic Change*, 83(3), 381-399.
- 29 Chambers, R. and G. Conway, 1992: Sustainable rural livelihoods: Practical concepts for the 21st century.
- Chen and Ravallion, 2012: an Update to the World Bank's Estimates of Consumption Poverty in the Developing
   World. World Bank, Washington, D.C.
- Chronic Poverty Research Centre, 2008: The Chronic Poverty Report 2008-09: Escaping Poverty Traps, Belmont
   Press Limited, Northampton, U.K..
- Chum, H., A. Faaij, J. Moreira, G. Berndes, P. Dhamija, H. Dong, B. Gabrielle, A. Goss Eng, W. Lucht, M.
  Mapako, O. Masera Cerutti, T. McIntyre, T. Minowa, and K. Pingoud, 2011: Bioenergy. In: *IPCC special report on renewable energy sources and climate change mitigation*. [Edenhofer, O., R. Pichs-Madruga, Y.
  Sokona, K. Seyboth, P. Matschoss, S. Kadner *et al.*(eds.)]. Cambridge University Press, New York, pp. 209330; 2.
- CIESIN, 2006: Where the Poor are: An Atlas of Poverty, Center for International Earth Science Information
   Network, New York.
- 41 Collier, P., 2007: *The bottom billion*. Cambridge Univ Press.
- Collier, P., G. Conway, and T. Venables, 2008: Climate change and Africa. Oxford Review of Economic Policy,
   24(2), 337-353.
- Colten, C., R. Kates, and S. Laska, 2008: Community resilience: Lessons from New Orleans and hurricane Katrina.
   *CARRI Research Report*, 3.
- Conway, D. and E.L.F. Schipper, 2011: Adaptation to climate change in Africa: Challenges and opportunities
   identified from Ethiopia. *Global Environmental Change*, 21(1), 227-237.
- Cooley, S.R. and S.C. Doney, 2009: Anticipating ocean acidification's economic consequences for commercial
   fisheries. *Environmental Research Letters*, 4, 024007.
- Cooney, C.M., 2012: Managing the risks of extreme weather: IPCC special report. *Environmental Health Perspectives*, 120(2), a58.
- 52 Cotula, L., S. Vermeulen, R. Leonard, and J. Keeley, 2009: Land grab or development opportunity?: Agricultural
- 53 *investment and international land deals in Africa*. IIED.

- Coulthard, S., 2008: Adapting to environmental change in artisanal fisheries—insights from a south Indian lagoon.
   *Global Environmental Change*, 18(3), 479-489.
- Cranfield, J.A.L., P.V. Preckel, and T.W. Hertel, 2007: *Poverty analysis using an international cross-country demand system*. World Bank Publications.
- Cudjoe, G., C. Breisinger, and X. Diao, 2010: Local impacts of a global crisis: Food price transmission, consumer
   welfare and poverty in Ghana. *Food Policy*, 35(4), 294-302.
- D'Agostino, A.L. and B.K. Sovacool, 2011: Sewing climate-resilient seeds: Implementing climate change
   adaptation best practices in rural Cambodia. *Mitigation and Adaptation Strategies for Global Change*, 1-22.
- 9 Daniel, S., 2011: Land grabbing and potential implications for world food security. Sustainable Agricultural
   10 Development, 25-42.
- Dankelman, I., 2010: Introduction: Exploring gender, environment, and climate change. In: *Gender and climate change: An introduction*. [Dankelman, I. (ed.)]. Earthscan, London; Sterling, VA, pp. 1.
- Dankelman, I., 2008: Gender, climate change and human security: Lessons from Bangladesh, Ghana and Senegal.
   *Year: 2008*, 1.
- Dasgupta, S., B. Laplante, C. Meisner, D. Wheeler, and D. Jianping Yan, 2007: The impact of sea level rise on
   developing countries: A comparative analysis.
- Dash, S. and T. Kjellstrom, 2011: Workplace heat stress in the context of rising temperature in India. *CURRENT SCIENCE*, 101(4), 496.
- Dauvergne, P. and K.J. Neville, 2009: The changing north-south and south-south political economy of biofuels.
   *Third World Quarterly*, 30(6), 1087-1102.
- Davies, M., B. Guenther, J. Leavy, T. Mitchell, and T. Tanner, 2009: Climate change adaptation, disaster risk
   reduction and social protection: Complementary roles in agriculture and rural growth? *IDS Working Papers*,
   2009(320), 01-37.
- 24 Davies, M. and J.A. McGregor, 2009: Social protection: Responding to a global crisis. *IDS Bulletin*, **40(5)**, 68-77.
- Davies, M., K. Oswald, and T. Mitchell, 2007: Climate change adaptation, disaster risk reduction and social
   protection. *IDS in Focus Policy Briefing*, (2).
- 27 Davis, S.H., 2010: Indigenous peoples and climate change. *The International Indigenous Policy Journal*, **1**(1), 2.
- Dawson, R.J., T. Ball, J. Werritty, A. Werritty, J.W. Hall, and N. Roche, 2011: Assessing the effectiveness of non structural flood management measures in the Thames estuary under conditions of socio-economic and
   environmental change. *Global Environmental Change*.
- De Merode, E., K. Homewood, and G. Cowlishaw, 2004: The value of bushmeat and other wild foods to rural
   households living in extreme poverty in Democratic Republic of Congo. *Biological Conservation*, **118(5)**, 573 581.
- de Sherbinin, A., M. Castro, F. Gemenne, M. Cernea, S. Adamo, P. Fearnside, G. Krieger, S. Lahmani, A. Oliver Smith, and A. Pankhurst, 2011: Preparing for resettlement associated with climate change. *Science*, 334(6055),
   456-457.
- Deacon, B. and S. Cohen, 2011: From the global politics of poverty alleviation to the global politics of social
   solidarity. *Global Social Policy*, **11(2-3)**, 233-249.
- Deininger, K.W., D. Byerlee, J.C.O.N. Lindsay, A.C.O.N. Norton, and H.C.O.N. Selod, 2011: *Rising global interest in farmland: Can it yield sustainable and equitable benefits?* World Bank Publications.
- Demetriades, J. and E. Esplen, 2008: The gender dimensions of poverty and climate change adaptation. *Ids Bulletin*,
   39(4), 24-31.
- 43 Denton, F., 2002: Climate change vulnerability, impacts, and adaptation: Why does gender matter? *Gender and* 44 *Development*, **10(2)**, 10-20.
- 45 Dercon, S., 2006: Vulnerability: A micro perspective. Securing Development in an Unstable World, 117-146.
- 46 Dercon, S., 2011: Social protection, efficiency and growth.
- 47 Devereux, S., Davies, M., McCord, A., Slater, R., Freeland, N., Ellis, F., White, P., 2010: Social protection in
   48 Africa: Where next? Brighton.
- 49 Devereux, S. and S. Coll–Black, 2007: Review of evidence and evidence gaps on the effectiveness and impacts of
   50 DFID-supported pilot social transfer schemes. *DFID Social Transfers Evaluation*.
- 51 Devereux, S. and R. Sabates-Wheeler, 2004: *Transformative social protection*. Institute of Development Studies.
- 52 Devereux, S., R. Sabates-Wheeler, M. Tefera, and H. Taye, 2006: Ethiopia's productive safety net programme
- 53 (PSNP): Trends in PSNP transfers within targeted households. *Final Report for the Department for*

1	International Development.DFID, Ethiopia and the Institute of Development Studies (IDS), University of
2	Sussex.Brighton and Addis Ababa.
3	Di Falco, S. and E. Bulte, 2010: Social capital and weather shocks in Ethiopia: Climate change and culturally-
4	induced poverty traps. In: Proceedings of Centre for the study of African economies conference, Edinburgh,
5	UK.
6	Di Falco, S. and E. Bulte, 2011: The dark side of social capital: Kinship, consumption, and investment. Journal of
7	Development Studies.
8	Dossou, K.M.R. and B. Glehouenou-Dossou, 2007: The vulnerability to climate change of Cotonou (Benin) the rise
9	in sea level. Environment and Urbanization, 19(1), 65-79.
10	Douglas, I., K. Alam, M.A. Maghenda, Y. Mcdonnell, L. McLean, and J. Campbell, 2008: Unjust waters: Climate
11	change, flooding and the urban poor in Africa. Environment and Urbanization, 20(1), 187-205.
12	Eakin, H., A. Winkels, and J. Sendzimir, 2009: Nested vulnerability: Exploring cross-scale linkages and
13	vulnerability teleconnections in Mexican and Vietnamese coffee systems. Environmental Science & Policy,
14	<b>12(4)</b> , 398-412.
15	Eakin, H.C. and M.B. Wehbe, 2009: Linking local vulnerability to system sustainability in a resilience framework:
16	Two cases from Latin America. Climatic Change, 93(3), 355-377.
17	Easterly, W., 2006: The white man's burden: Why the west's efforts to aid the rest have done so much ill and so little
18	good. Penguin Group USA.
19	Eastham, J., F. Mpelasoka, M. Mainuddin, C. Ticehurst, P. Dyce, G. Hodgson, R. Ali, and M. Kirby, 2008: Mekong
20	river basin water resources assessment: Impacts of climate change. Australian Commonwealth Scientific and
21	Research Organization: Water for a Healthy Country National Research Flagship. Canberra, Australia.
22	Edenhofer, O., R. Pichs-Madruga, Y. Sokona, K. Seyboth, P. Matschoss, S. Kadner, T. Zwickel, P. Eickemeier, G.
23	Hansen, and S. Schlömer, 2011: The IPCC special report on renewable energy sources and climate change
23	<i>mitigation</i> Cambridge University Press, Cambridge, United Kingdom and New York, NY, USA.
24 25	Elbers, C., J.W. Gunning, and B. Kinsey, 2007: Growth and risk.
23 26	Ellis, F., M. Kutengule, and A. Nyasulu, 2003: Livelihoods and rural poverty reduction in Malawi. <i>World</i>
20 27	Development, <b>31(9)</b> , 1495-1510.
	•
28	Elobeid, A. and C. Hart, 2008: Ethanol expansion in the food versus fuel debate: How will developing countries
29 20	fare? Journal of Agricultural & Food Industrial Organization, <b>5(2)</b> , 1-21.
30	El-Raey, M., K. Dewidar, and M. El-Hattab, 1999: Adaptation to the impacts of sea level rise in Egypt. <i>Mitigation</i>
31	and Adaptation Strategies for Global Change, <b>4(3)</b> , 343-361.
32	Eriksen, S. and J. Lind, 2009: Adaptation as a political process: Adjusting to drought and conflict in Kenya's
33	drylands. Environmental Management, <b>43(5)</b> , 817-835.
34	Eriksen, S. and A. Marin, 2011: Pastoral Pathways. Climate Change Adaptation Lessons from Ethiopia, Department
35	of International Environment and Development Studies, Norwegian University of Life Sciences, Aas, Norway.
36	Eriksen, S. and J.A. Silva, 2009: The vulnerability context of a savanna area in Mozambique: Household drought
37	coping strategies and responses to economic change. <i>Environmental Science &amp; Policy</i> , <b>12(1)</b> , 33-52.
38	Eriksen, S.H., K. Brown, and P.M. Kelly, 2005: The dynamics of vulnerability: Locating coping strategies in Kenya
39	and Tanzania. The Geographical Journal, <b>171(4)</b> , 287-305.
40	Eriksen, S.H. and K. O'BRIEN, 2007: Vulnerability, poverty and the need for sustainable adaptation measures.
41	<i>Climate Policy</i> , <b>7(4)</b> , 337-352.
42	Estrada, M. and E. Corbera, 2012: The potential of carbon offsetting projects in the forestry sector for poverty
43	reduction in developing countries. Integrating Ecology and Poverty Reduction, 137-147.
44	Fankhauser, S. and G. Schmidt-Traub, 2011: From adaptation to climate-resilient development: The costs of
45	climate-proofing the millennium development goals in Africa. Climate and Development, 3(2), 94-113.
46	Fashae, O.A. and O.D. Onafeso, 2011: Impact of climate change on sea level rise in Lagos, Nigeria. International
47	Journal of Remote Sensing, <b>32(24)</b> , 9811-9819.
48	Feng, S., A.B. Krueger, and M. Oppenheimer, 2010: Linkages among climate change, crop yields and Mexico-US
49	cross-border migration. Proceedings of the National Academy of Sciences, 107(32), 14257-14262.
50	Ferraro, P.J., M.M. Hanauer, and K.R.E. Sims, 2011: Conditions associated with protected area success in
51	conservation and poverty reduction. Proceedings of the National Academy of Sciences, 108(34), 13913-13918.
52	Field et. al., 2012: Summary for Policymakers. in: Managing the Risks of Extreme Events and Disasters to Advance
53	Climate Change Adaptation. A Special Report of Working Groups I and II of the Intergovernmental Panel on
54	Climate Change, IPCC, Cambridge University Press, Cambridge, U.K. and New York, N.Y., USA.

- Ford, J., T. Pearce, B. Smit, J. Wandel, M. Allurut, K. Shappa, H. Ittusujurat, and K. Qrunnut, 2007: Reducing
   vulnerability to climate change in the arctic: The case of Nunavut, Canada. *Arctic*, 150-166.
- Ford, J.D., 2009a: Dangerous climate change and the importance of adaptation for the Arctic's Inuit population.
   *Environmental Research Letters*, 4, 024006.
- Ford, J.D., 2009b: Vulnerability of Inuit food systems to food insecurity as a consequence of climate change: A case
   study from Igloolik, Nunavut. *Regional Environmental Change*, 9(2), 83-100.
- 7 Fortin, E., 2011: Multi-stakeholder initiatives to regulate biofuels: The roundtable for sustainable biofuels.
- Frumkin, H., J. Hess, G. Luber, J. Malilay, and M. McGeehin, 2008: Climate change: The public health response.
   *American Journal of Public Health*, 98(3), 435.
- Funk, C., M.D. Dettinger, J.C. Michaelsen, J.P. Verdin, M.E. Brown, M. Barlow, and A. Hoell, 2008: Warming of
   the indian ocean threatens eastern and southern African food security but could be mitigated by agricultural
   development. *Proceedings of the National Academy of Sciences*, **105**(32), 11081.
- Furgal, C. and J. Seguin, 2006: Climate change, health, and vulnerability in Canadian northern aboriginal
   communities. *Environmental Health Perspectives*, **114(12)**, 1964.
- Füssel, H.M., 2007: Adaptation planning for climate change: Concepts, assessment approaches, and key lessons.
   *Sustainability Science*, 2(2), 265-275.
- Gabrielsson, S., S. Brogaard, and A. Jerneck, 2012 (forthcoming): Living without buffers: Illustrating climate
   vulnerability in the Lake Victoria Basin. *Sustainability Science*, x(x), 1-x.
- Gabrielsson, S. and V. Ramasar, 2012: Widows: Agents of change in a climate of water uncertainty. *Journal of Cleaner Production.*
- Gaiha, R. and A.B. Deolalikar, 1993: Persistent, expected and innate poverty: Estimates for semi-arid rural south
   india, 1975-1984. *Cambridge Journal of Economics*, 17(4), 409-421.
- Galaz, V., F. Moberg, T.E. Downing, F. Thomalla, and K. Warner, 2008: Ecosystem under pressure. *Commission on Climate Change and Development.Commission on Climate Change and Development*.
- Gasper, D., 2010: Climate change and the language of human security. ISS Working Paper Series/General Series,
   505(505).
- 27 Ghosh, J., 2010: The unnatural coupling: Food and global finance. *Journal of Agrarian Change*, **10**(1), 72-86.
- Gilbert, G. and R. McLeman, 2010: Household access to capital and its effects on drought adaptation and migration:
   A case study of rural Alberta in the 1930s. *Population & Environment*, 32(1), 3-26.
- Gilligan, D.O., J. Hoddinott, and A.S. Taffesse, 2009: The impact of Ethiopia's productive safety net programme
   and its linkages. *The Journal of Development Studies*, 45(10), 1684-1706.
- Giné, X., R. Townsend, and J. Vickery, 2008: Patterns of rainfall insurance participation in rural India. *The World Bank Economic Review*, 22(3), 539-566.
- Gippner, O., S. Dhakal, and B.K. Sovacool, 2012: Microhydro electrification and climate change adaptation in
   nepal: Socioeconomic lessons from the rural energy development program (REDP). *Mitigation and Adaptation Strategies for Global Change*, 1-21.
- Giraldo, A., E. Rettore, and U. Trivellato, 2002: The persistence of poverty: True state dependence or unobserved
   heterogeneity? some evidence from the Italian survey on household income and wealth. In: Proceedings of 27th
   general conference of the international association for research in income and wealth, Stockholm.
- Githeko, A.K. and W. Ndegwa, 2001: Predicting malaria epidemics in the Kenyan highlands using climate data: A
   tool for decision makers. *Global Change & Human Health*, 2(1), 54-63.
- Glassman, A., D. Duran, and A. Sumner, 2011: Global health and the new bottom billion: How funders should
   respond to shifts in global poverty and disease burden.
- Glenna, L. and D.R. Cahoy, 2009: Agribusiness concentration, intellectual property, and the prospects for rural
   economic benefits from the emerging biofuel economy. *Southern Rural Sociology*, 24(2), 111-129.
- GNESD (Global Network on Energy for Sustainable Development), 2007: *Reaching the Millennium Development Goals and Beyond: Access to Modern Forms of Energy as a Prerequisite*, Global Network On Energy For
   Sustainable Development-UNEP.
- Gong, Y., 2010: Integrating social capital into institutional analysis of the Guangxi CDM forest-based carbon
   sequestration project. *EEPSEA Special and Technical Paper*.
- 51 Gopinathan, M.C. and R. Sudhakaran, 2011: Biofuels: Opportunities and challenges in India. *Biofuels*, 173-209.
- 52 Gotschi, E., J. Njuki, and R. Delve, 2008: Gender equity and social capital in smallholder farmer groups in central
- 53 Mozambique. *Development in Practice*, **18(4-5)**, 650-657.

- 1 Gough, I., 2012: From financial crisis to fiscal crisis. In: *Social policy in challenging times: Economic crisis and*
- 2 *welfare systems.* [Farnsworth, K. and Z. Irving (eds.)]. The Policy Press, Bristol, pp. 49.
- 3 Gower et. al., 2012: Left Behind by the G20? Oxfam GB, U.K.
- Green, D., L. Alexander, K. McInnes, J. Church, N. Nicholls, and N. White, 2010: An assessment of climate change
   impacts and adaptation for the Torres Strait Islands, Australia. *Climatic Change*, **102(3)**, 405-433.
- Haarstad, H. and A.L. St Clair, 2011: Social policy and global poverty: Beyond the residual paradigm? *Global Social Policy*, 11(2-3), 214-219.
- 8 Hahn, G., 1997: Dynamic responses of cattle to thermal heat loads. *Journal of Animal Science*, **77**(**suppl 2**), 10-20.
- 9 Hall, J., S. Matos, L. Severino, and N. Beltrão, 2009: Brazilian biofuels and social exclusion: Established and
- concentrated ethanol versus emerging and dispersed biodiesel. *Journal of Cleaner Production*, 17, S77-S85.
   Halstead, P. and J. O'shea, 2004: Bad year economics. *Cambridge Books*.
- Hamilton, K., M. Sjardin, M. Peters-Stanley, and T. Marcello, 2010: Building bridges: State of the voluntary carbon
   markets 2010. *Ecosystem Marketplace & Bloomberg New Energy Finance*.
- Hanff, E., M. Dabat, and J. Blin, 2011: Are biofuels an efficient technology for generating sustainable development
   in oil-dependent African nations? A macroeconomic assessment of the opportunities and impacts in Burkina
   Faso. *Renewable and Sustainable Energy Reviews*, 15(5), 2199-2209.
- Hardoy, J. and G. Pandiella, 2009: Urban poverty and vulnerability to climate change in Latin America.
   *Environment and Urbanization*, 21(1), 203.
- Hassan, R. and C. Nhemachena, 2008: Determinants of African farmers' strategies for adapting to climate change:
   Multinomial choice analysis. *African Journal of Agricultural and Resource Economics*, 2(1), 83-104.
- Hayes, T. and L. Persha, 2010: Nesting local forestry initiatives: Revisiting community forest management in a
   REDD+ world. *Forest Policy and Economics*, **12(8)**, 545-553.
- Hellmuth, M.E. and International Research Institute for Climate and Society, 2007: *Climate risk management in Africa: Learning from practice*. International Research Institute for Climate and Society, the Earth Institute at
   Columbia University.
- Heltberg, R., R. Prabhu, and H. Gitay, 2010: Community-based adaptation: Lessons from the development
   marketplace 2009 on adaptation to climate change.
- Heltberg, R., P.B. Siegel, and S.L. Jorgensen, 2009: Addressing human vulnerability to climate change: Toward a
   'no-regrets' approach. *Global Environmental Change*, **19**(1), 89-99.
- Hertel, T.W., M.B. Burke, and D.B. Lobell, 2010: The poverty implications of climate-induced crop yield changes
   by 2030. *Global Environmental Change*, 20(4), 577-585.
- Hertel, T.W. and S.D. Rosch, 2010: Climate change, agriculture, and poverty. *Applied Economic Perspectives and Policy*, 32(3), 355-385.
- Hinojosa-Valencia, L., A. Bebbington, and A. Barrientos, 2012: Social policy and state revenues in mineral-rich
   contexts.
- 36 Hirschman, A.O., 1988: The strategy of economic development. Westview Press.
- Hollander, G., 2010: Power is sweet: Sugarcane in the global ethanol assemblage. *The Journal of Peasant Studies*,
   37(4), 699-721.
- Hope Sr, K.R., 2009: Climate change and poverty in Africa. *International Journal of Sustainable Development & World Ecology*, 16(6), 451-461.
- Horton, G., L. Hanna, and B. Kelly, 2010: Drought, drying and climate change: Emerging health issues for ageing
   australians in rural areas. *Australasian Journal on Ageing*, 29(1), 2-7.
- Howden, S.M., J.F. Soussana, F.N. Tubiello, N. Chhetri, M. Dunlop, and H. Meinke, 2007: Adapting agriculture to
   climate change. *Proceedings of the National Academy of Sciences*, **104(50)**, 19691.
- Huang, C., A.G. Barnett, X. Wang, P. Vaneckova, G. FitzGerald, and S. Tong, 2011: Projecting future heat-related
   mortality under climate change scenarios: A systematic review. *Environmental Health Perspectives*, 119(12),
   1681.
- 48 Hulme, D. and A. Shepherd, 2003: Conceptualizing chronic poverty. *World Development*, **31**(**3**), 403-423.
- 49 Huq, S., F. Yamin, A. Rahman, A. Chatterjee, X. Yang, S. Wade, V. Orindi, and J. Chigwada, 2005: Linking
- climate adaptation and development: A synthesis of six case studies from Asia and Africa. *IDS Bulletin*, 36(4),
   117-122.
- 52 IEA (International Energy Agency), 2011: World Energy Outlook 2011, IEA/OECD, Paris.
- 53 IFAD, 2011: Rural Poverty Report 2011. New Realities, New Challenges: New Opportunities for Tomorrow's
- 54 Generation, International Fund for Agricultural Development, Rome, Italy.

- Iglesias, A., S. Quiroga, and A. Diz, 2011: Looking into the future of agriculture in a changing climate. *European Review of Agricultural Economics*, 38(3), 427-447.
- IPCC, 2007: Climate Change 2007: Synthesis Report. Contribution of Working Groups I, II and III to the Fourth
   Assessment Report of the Intergovernmental Panel on Climate Change [, IPCC, Geneva, Switzerland.
- Iwasaki, S., B.H.N. Razafindrabe, and R. Shaw, 2009: Fishery livelihoods and adaptation to climate change: A case
   study of Chilika lagoon, India. *Mitigation and Adaptation Strategies for Global Change*, 14(4), 339-355.
- Jabeen, H., C. Johnson, and A. Allen, 2010: Built-in resilience: Learning from grassroots coping strategies for
   climate variability. *Environment and Urbanization*, 22(2), 415-431.
- Jackson, C., 1993: Doing what comes naturally? Women and environment in development. *World Development*,
   21(12), 1947-1963.
- 11 Jacoby, H., M. Rabassa, and E. Skouas, 2011: *Distributional implications of climate change in India*. World Bank.
- Jalan, J. and M. Ravallion, 1998: Transient poverty in postreform rural china. *Journal of Comparative Economics*,
   26(2), 338-357.
- Jalan, J. and M. Ravallion, 2000: Is transient poverty different? evidence for rural china. *The Journal of Development Studies*, 36(6), 82-99.
- 16 Jarosz, L., 2011: Growing inequality: Agricultural revolutions and the political ecology of rural development.
- Jasparro, C. and J. Taylor, 2008: Climate change and regional vulnerability to transnational security threats in
   Southeast Asia. *Geopolitics*, 13(2), 232-256.
- Jerneck, A.,Olsson, L., 2012: Smoke, soot and sufferings: A gender sensitive call for clean cooking in synergy with
   cuts in carbon emissions in times of climate change. *Journal of Cleaner Production*, forthcoming.
- Jerneck, A. and L. Olsson, 2008: Adaptation and the poor: Development, resilience and transition. *Climate Policy*,
   8(2), 170-182.
- Jerneck, A. and L. Olsson, 2011: Breaking out of sustainability impasses: How to apply frame analysis, reframing
   and transition theory to global health challenges. *Environmental Innovation and Societal Transitions*, 1(2), 255 271.
- Jindal, R., B. Swallow, and J. Kerr, 2008: Forestry based carbon sequestration projects in Africa: Potential benefits
   and challenges. In: pp. 116-130.
- Jindal, R., L. Tacconi, S. Mahanty, and H. Suich, 2010: Livelihood impacts of payments for forest carbon services:
   Field evidence from Mozambique. *Payments for Environmental Services, Forest Conservation and Climate Change: Livelihoods in the REDD*?, 185-211.
- Jones, G., R.W. Steketee, R.E. Black, Z.A. Bhutta, and S.S. Morris, 2003: How many child deaths can we prevent
   this year? *The Lancet*, 362(9377), 65-71.
- Jones, P.G. and P.K. Thornton, 2009: Croppers to livestock keepers: Livelihood transitions to 2050 in Africa due to
   climate change. *Environmental Science & Policy*, 12(4), 427-437.
- Kabubo-Mariara, J., 2009: Global warming and livestock husbandry in Kenya: Impacts and adaptations. *Ecological Economics*, 68(7), 1915-1924.
- Kabubo Mariara, J., 2008: Climate change adaptation and livestock activity choices in Kenya: An economic
   analysis. In: pp. 131-141.
- Kaiser, R., C.H. Rubin, A.K. Henderson, M.I. Wolfe, S. Kieszak, C.L. Parrott, and M. Adcock, 2001: Heat-related
   death and mental illness during the 1999 Cincinnati heat wave. *The American Journal of Forensic Medicine and Pathology*, 22(3), 303.
- Kakota, T., D. Nyariki, D. Mkwambisi, and W. Kogi-Makau, 2011: Gender vulnerability to climate variability and
   household food insecurity. *Climate and Development*, 3(4), 298-309.
- 44 Kamadi, G., February 9, 2011: *Erratic rainfall driving switch from maize to potatoes in Kenya* AlertNet.
- Kambon, A., 2005: Assessment of vulnerability and resilience in PRSPS- April 2005 –. also noting the Social
   vulnerability and PRSPs. presented at launch of the MDGR for Barbados and the OECS and dialogue to review
   PRSPs and IPRSPs 2005. In: Barbados.
- Kandioti, D., 1998: Gender, power, and contestation: 'Rethinking bargaining with patriarchy. In: *Feminist visions of development: Gender analysis and policy*. [Jackson, C. and R. Pearson(eds.)]. Psychology Press, pp. 135 151151.
- Kanowski, P.J., C.L. McDermott, and B.W. Cashore, 2011: Implementing REDD: Lessons from analysis of forest
   governance. *Environmental Science & Policy*, 14(2), 111-117.
- Karakezi, S., K. Lata, and S.T. and Coelho, 2004: *Traditional Biomass Energy: Improving its use and Moving to Modern Energy use*, International Conference for Renewable Energies, Bonn, .

- 1 Kates, R.W., 2000: Cautionary tales: Adaptation and the global poor. *Climatic Change*, **45**(1), 5-17.
- Kelly, U.A., 2009: Learning to lose: Rurality, transience, and belonging (A companion to Michael Corbett). *Journal of Research in Rural Education*, 24(11), 4.
- Keogh, D.U., A. Apan, S. Mushtaq, D. King, and M. Thomas, 2011: Resilience, vulnerability and adaptive capacity
  of an inland rural town prone to flooding: A climate change adaptation case study of Charleville, Queensland,
  Australia. *Natural Hazards*, 1-25.
- Keskinen, M., S. Chinvanno, M. Kummu, P. Nuorteva, A. Snidvongs, O. Varis, and K. Västilä, 2010: Climate
   change and water resources in the lower Mekong River basin: Putting adaptation into the context.
- 9 Khoday, K. and L. Perch, 2012: *Working Paper no 91*. Development from Below: Social Accountability in Natural
   10 Resource Management. International Policy Center for Inclusive Growth; United Nations Development
   11 Program, Brasilia, Brazil.
- Kiss, A., G. Castro, and K. Newcombe, 2002: The role of multilateral institutions. *Philosophical Transactions of the Royal Society of London.Series A: Mathematical, Physical and Engineering Sciences*, 360(1797), 1641-1652.
- Klein, R.J.T., E.L.F. Schipper, and S. Dessai, 2005: Integrating mitigation and adaptation into climate and
   development policy: Three research questions. *Environmental Science & Policy*, 8(6), 579-588.
- Knowlton, K., B. Lynn, R.A. Goldberg, C. Rosenzweig, C. Hogrefe, J.K. Rosenthal, and P.L. Kinney, 2007:
   Projecting heat-related mortality impacts under a changing climate in the New York City region. *American Journal of Public Health*, 97(11), 2028.
- Kollmuss, A., H. Zink, and C. Polycarp, 2008: Making sense of the voluntary carbon market: A comparison of
   carbon offset standards. *WWF Germany*.
- Kuriakose, A.T., R. Heltberg, W. Wiseman, C. Costella, R. Cipryk, and S. Cornelius, 2012: *Climate Responsive* Social Protection.
- Kurukulasuriya, P., R. Mendelsohn, R. Hassan, J. Benhin, T. Deressa, M. Diop, H.M. Eid, K.Y. Fosu, G. Gbetibouo,
   and S. Jain, 2006: Will African agriculture survive climate change? *The World Bank Economic Review*, 20(3),
   367-388.
- 26 KUSHNER, B., P. EDWARDS, L. BURKE, and E. COOPER, 2011: Coastal capital: Jamaica.
- Laderach, P., M. Lundy, A. Jarvis, J. Ramirez, E.P. Portilla, K. Schepp, and A. Eitzinger, 2011: Predicted impact of
   climate change on coffee supply chains. *The Economic, Social and Political Elements of Climate Change*, 703 723.
- Laderchi, C.R., R. Saith, and F. Stewart, 2003: Does it matter that we do not agree on the definition of poverty? A
   comparison of four approaches. *Oxford Development Studies*, **31**(3), 243-274.
- Lambrou, Y. and G. Paina, 2006: *Gender: The missing component of the response to climate change*. Food and
   Agriculture Organization of the United Nations (FAO).
- Larson, A.M., 2011: Forest tenure reform in the age of climate change: Lessons for REDD. *Global Environmental Change*, 21(2), 540-549.
- Lawson, V. and A.Ó.L.S. Clair, 2009: Global poverty studies and human security. *GECHS Synthesis Human Security in an Era of Global Change*, 35.
- Le Billon, P., 2001: The political ecology of war: Natural resources and armed conflicts. *Political Geography*, 20(5),
   561-584.
- Leach, M., R. Mearns, and I. Scoones, 1999: Environmental entitlements: Dynamics and institutions in community based natural resource management. *World Development*, 27(2), 225-247.
- 42 Leary, N., 2008: *Climate change and adaptation*. Earthscan/James & James.
- Leichenko, R.M. and K.L. O'Brien, 2008: *Environmental change and globalization: Double exposures*. Oxford
   University Press, USA.
- Lemos, M.C., E. Boyd, E.L. Tompkins, H. Osbahr, and D. Liverman, 2007: Developing adaptation and adapting
   development. *Ecology and Society*, 12(2), 26.
- 47 Lewis, K., S. Burd-Sharps, and Social Science Research Council (US). American Human Development Project,
  48 2010: A century apart: New measures of well-being for US racial and ethnic groups. American Human
  49 Development Project of the Social Science Research Council.
- Linnerooth-Bayer, J. and R. Mechler, 2006: Insurance for assisting adaptation to climate change in developing
   countries: A proposed strategy. *Climate Policy*, 6(6), 621-636.
- 52 Little, P.D., J. McPeak, C.B. Barrett, and P. Kristjanson, 2008: Challenging orthodoxies: Understanding poverty in
- 53 pastoral areas of East Africa. *Development and Change*, **39(4)**, 587-611.

- Liu, J., S. Fritz, C. Van Wesenbeeck, M. Fuchs, L. You, M. Obersteiner, and H. Yang, 2008: A spatially explicit
   assessment of current and future hotspots of hunger in sub-Saharan Africa in the context of global change.
   *Global and Planetary Change*, 64(3-4), 222-235.
- Liverman, D.M., 2009: Conventions of climate change: Constructions of danger and the dispossession of the
   atmosphere. *Journal of Historical Geography*, **35**(2), 279-296.
- Lobell, D.B., M.B. Burke, C. Tebaldi, M.D. Mastrandrea, W.P. Falcon, and R.L. Naylor, 2008: Prioritizing climate
   change adaptation needs for food security in 2030. *Science*, 319(5863), 607-610.
- Lovell, H.C., 2010: Governing the carbon offset market. Wiley Interdisciplinary Reviews: Climate Change, 1(3),
   353-362.
- 10 Lusardi, A., D.J. Schneider, and P. Tufano, 2011: *Financially Fragile Households: Evidence and Implications*.
- MacGregor, S., 2010: 'Gender and climate change': From impacts to discourses. *Journal of the Indian Ocean Region*, 6(2), 223-238.
- MacKerron, G.J., C. Egerton, C. Gaskell, A. Parpia, and S. Mourato, 2009: Willingness to pay for carbon offset
   certification and co-benefits among (high-) flying young adults in the UK. *Energy Policy*, 37(4), 1372-1381.
- Mahul, O., N. Belete, and A. Goodland, 2009: *Index-based livestock insurance in Mongolia*. International Food
   Policy Research Institute (IFPRI).
- 17 Manzo, K., 2010: Imaging vulnerability: The iconography of climate change. *Area*, **42(1)**, 96-107.
- Marks, M., 2007: Economic impact of cattle transfers during the CLP's asset transfer programme. *Dhaka: Chars Livelihood Programme*.
- Matsaert, H., J. Kariuki, and A. Mude, 2011: Index-based livestock insurance for Kenyan pastoralists: An
   innovation systems perspective. *Development in Practice*, 21(3), 343-356.
- McCarthy, J.J., M.L. Martello, R. Corell, N.E. Selin, S. Fox, G. Hovelsrud-Broda, S.D. Mathiesen, C. Polsky, H.
   Selin, and N.J.C. Tyler, 2005: Climate change in the context of multiple stressors and lead author. *Methods*.
- McCord, M.J. and C. Churchill, 2005: CGAP Working Group on Microinsurance Good and Bad Practices Case
   Study no. 7, Delta Life, Bangladesh.
- McCright, A.M. and R.E. Dunlap, 2000: Challenging global warming as a social problem: An analysis of the
   conservative movement's counter-claims. *Soc.Probs.*, 47, 499.
- McDermott, C.L., K. Levin, and B. Cashore, 2011: Building the forest-climate bandwagon: REDD and the logic of
   problem amelioration. *Global Environmental Politics*, **11(3)**, 85-103.
- McGranahan, G., D. Balk, and B. Anderson, 2007: The rising tide: Assessing the risks of climate change and human
   settlements in low elevation coastal zones. *Environment and Urbanization*, 19(1), 17-37.
- McGregor, G., M. Cox, Y. Cui, Z. Cui, M. Davey, R. Graham, and A. Brookshaw, 2006: Winter-season climate prediction for the UK health sector. *Journal of Applied Meteorology and Climatology*, **45**(12), 1782-1792.
- McKay, A. and D. Lawson, 2003: Assessing the extent and nature of chronic poverty in low income countries:
   Issues and evidence. *World Development*, **31**(3), 425-439.
- 36 McLeman, R. and B. Smit, 2006: Migration as an adaptation to climate change. *Climatic Change*, **76**(1), 31-53.
- McSweeney, K. and O.T. Coomes, 2011: Climate-related disaster opens a window of opportunity for rural poor in
   northeastern honduras. *Proceedings of the National Academy of Sciences*, 108(13), 5203.
- Mearns, R. and A. Norton, 2010: Social dimensions of climate change: Equity and vulnerability in a warming world.
   World Bank Publications.
- Mechler, R., J. Linnerooth-Bayer, and D. Peppiatt, 2006: Microinsurance for natural disaster risks in developing
   countries. *ProVention Consortium*.
- Meenawat, H. and B.K. Sovacool, 2011a: Adapting to climate change in Laos: Challenges and opportunities. *TERI Information Digest on Energy and Environment*, 10(4), 497-504.
- Meenawat, H. and B.K. Sovacool, 2011b: Improving adaptive capacity and resilience in Bhutan. *Mitigation and Adaptation Strategies for Global Change*, 16(5), 515-533.
- Mendelsohn, R., A. Dinar, and L. Williams, 2006: The distributional impact of climate change on rich and poor
   countries. *Environment and Development Economics*, **11(02)**, 159-178.
- Menon, N., 2009: Rainfall uncertainty and occupational choice in agricultural households of rural Nepal. *The Journal of Development Studies*, 45(6), 864-888.
- Mertz, O., K. Halsnæs, J.E. Olesen, and K. Rasmussen, 2009: Adaptation to climate change in developing countries.
   *Environmental Management*, 43(5), 743-752.
- 53 Meze-Hausken, E., 2000: Migration caused by climate change: How vulnerable are people in dryland areas?
- 54 *Mitigation and Adaptation Strategies for Global Change*, **5**(4), 379-406.

- Michaelowa, A. and K. Michaelowa, 2011: Climate business for poverty reduction? the role of the World Bank. *The Review of International Organizations*, 6(3), 259-286.
- Minang, P.A., M.K. McCall, and H.T.A. Bressers, 2007: Community capacity for implementing clean development
   mechanism projects within community forests in Cameroon. *Environmental Management*, 39(5), 615-630.
- Misselhorn, A.A., 2005: What drives food insecurity in southern Africa? A meta-analysis of household economy
   studies. *Global Environmental Change Part A*, 15(1), 33-43.
- Mitchell, D., 2008: A note on rising food prices. Banque Mondiale, Cité Dans 'Soaring Food Prices: Facts,
   Perspectives, Impacts and Actions Required', FAO.
- Modi, V., S. McDade, D. Lallement, and J. Saghir, 2005: Energy services for the millennium development goals.
   *Energy Services for the Millennium Development Goals.*
- 11 Mol, A.P.J., 2010: Environmental authorities and biofuel controversies. *Environmental Politics*, **19**(1), 61-79.
- Molony, T., 2011: Bioenergy policies in Africa: Mainstreaming gender amid an increasing focus on biofuels.
   *Biofuels, Bioproducts and Biorefining*, 5(3), 330-341.
- Moss, T. and B. Leo, 2011: *IDA at 65: Heading toward retirement or a fragile lease on life?* Center for global
   development (CGDev).
- Müller, C., W. Cramer, W.L. Hare, and H. Lotze-Campen, 2011: Climate change risks for African agriculture.
   *Proceedings of the National Academy of Sciences*, 108(11), 4313.
- Murray, C., 2002: Livelihoods research: Transcending boundaries of time and space. *Journal of Southern African Studies*, 28(3), 489-509.
- Nelson, V. and T. Stathers, 2009: Resilience, power, culture, and climate: A case study from semi-arid Tanzania,
   and new research directions. *Gender & Development*, 17(1), 81-94.
- Neumayer, E. and T. Plümper, 2007: The gendered nature of natural disasters: The impact of catastrophic events on
   the gender gap in life expectancy, 1981–2002. Annals of the Association of American Geographers, 97(3), 551 566.
- Neupane, S. and K. Shrestha, 2012: Sustainable forest governance in a changing climate: Impacts of REDD program
   on the livelihood of poor communities in Nepalese community forestry.
- 27 Neville, K.J. and P. Dauvergne, 2012: Biofuels and the politics of mapmaking. *Political Geography*.
- New, M., D. Liverman, H. Schroder, and K. Anderson, 2011: Four degrees and beyond: The potential for a global
   temperature increase of four degrees and its implications. *Philosophical Transactions of the Royal Society A: Mathematical, Physical and Engineering Sciences*, 369(1934), 6-19.
- Nicholls, R.J., N. Marinova, J.A. Lowe, S. Brown, P. Vellinga, D. de Gusmão, J. Hinkel, and R.S.J. Tol, 2011: Sea level rise and its possible impacts given a 'beyond 4 C world'in the twenty-first century. *Philosophical Transactions of the Royal Society A: Mathematical, Physical and Engineering Sciences*, 369(1934), 161-181.
- Nightingale, A., 2009: Warming up the climate change debate: A challenge to policy based on adaptation. In:
   Proceedings of IOP conference series: Earth and environmental science, pp. 9.
- Nightingale, A.J., 2011: Bounding difference: Intersectionality and the material production of gender, caste, class
   and environment in Nepal. *Geoforum*, 42(2), 153-162.
- Nordhaus, W.D., 2010: Economic aspects of global warming in a post-Copenhagen environment. *Proceedings of the National Academy of Sciences*, 107(26), 11721.
- Norton, C.L., 2009: Ecopsychology and social work: Creating an interdisciplinary framework for redefining person in-environment. *Ecopsychology*, 1(3), 138-145.
- Nuorteva, P., M. Keskinen, and O. Varis, 2010: Water, livelihoods and climate change adaptation in the Tonle Sap
  lake area, Cambodia: Learning from the past to understand the future. *Journal of Water and Climate Change Vol*, 1(1), 87-101.
- 45 Nussbaum, M.C., 2001: Women and human development: The capabilities approach. Cambridge Univ Press.
- 46 Nussbaum, M.C., 2011: Creating capabilities: The human development approach. Belknap Press.
- O'BRIEN, G., P. O'KEEFE, H. Meena, J. Rose, and L. Wilson, 2008: Climate adaptation from a poverty
   perspective. *Climate Policy*, 8(2), 194-201.
- O'Brien, K., A.L.S. Clair, and B. Kristoffersen, 2010: *Climate change, ethics and human security*. Cambridge Univ
   Pr.
- O'Brien, K.L. and R.M. Leichenko, 2000: Double exposure: Assessing the impacts of climate change within the
   context of economic globalization. *Global Environmental Change*, 10(3), 221-232.
- O'Brien, K.L. and R.M. Leichenko, 2003: Winners and losers in the context of global change. *Annals of the Association of American Geographers*, 93(1), 89-103.

- 1 OECD, 2011: Divided we Stand: Why Inequality Keeps Rising.
- O'Laughlin, B., 2002: Proletarianisation, agency and changing rural livelihoods: Forced labour and resistance in
   colonial Mozambique. *Journal of Southern African Studies*, 28(3), 511-530.
- Olesen, J., M. Trnka, K. Kersebaum, A. Skjelvåg, B. Seguin, P. Peltonen-Sainio, F. Rossi, J. Kozyra, and F. Micale,
   2011: Impacts and adaptation of European crop production systems to climate change. *European Journal of Agronomy*, 34(2), 96-112.
- Olsen, K.H., 2007: The clean development mechanism's contribution to sustainable development: A review of the
   literature. *Climatic Change*, 84(1), 59-73.
- 9 Olsson, L., L. Eklundh, and J. Ardö, 2005: A recent greening of the Sahel-trends, patterns and potential causes.
   10 *Journal of Arid Environments*, 63(3), 556-566.
- O'Reilly, C.M., S.R. Alin, P.D. Plisnier, A.S. Cohen, and B.A. McKee, 2003: Climate change decreases aquatic
   ecosystem productivity of Lake Tanganyika, Africa. *Nature*, 424(6950), 766-768.
- Orlove, B., 2009: The past, the present and some possible futures of adaptation. *Environmental Science and Policy*,
   *En: Adger, WN; Lorenzoni, I*, 131-163.
- Ortiz, I. and M. Cummins, 2011: Global inequality: Beyond the bottom billion. A rapid review of income
   distribution in 141 countries. Social and Economic Policy Working Paper.New York: United Nations Children's
   Fund.
- Osbahr, H., C. Twyman, W. Neil Adger, and D.S.G. Thomas, 2008: Effective livelihood adaptation to climate
   change disturbance: Scale dimensions of practice in Mozambique. *Geoforum*, **39(6)**, 1951-1964.
- Osbahr, H., C. Twyman, W.N. Adger, and D.S.G. Thomas, 2010: Evaluating successful livelihood adaptation to
   climate variability and change in southern Africa. *Ecology and Society*, 15(2), 27.
- Osborne, T.M., 2011: Carbon forestry and agrarian change: Access and land control in a Mexican rainforest. *Journal of Peasant Studies*, 38(4), 859-883.
- Osofsky, H.M., 2006: Inuit petition as a bridge-beyond dialectics of climate change and indigenous peoples' rights.
   *Am.Indian L.Rev.*, **31**, 675.
- Paavola, J., 2008: Livelihoods, vulnerability and adaptation to climate change in Morogoro, Tanzania.
   *Environmental Science & Policy*, 11(7), 642-654.
- Palmer, M.A., C.A. Reidy Liermann, C. Nilsson, M. Flörke, J. Alcamo, P.S. Lake, and N. Bond, 2008: Climate
   change and the world's river basins: Anticipating management options. *Frontiers in Ecology and the Environment*, 6(2), 81-89.
- Patz, J.A., D. Campbell-Lendrum, T. Holloway, and J.A. Foley, 2005: Impact of regional climate change on human
   health. *Nature*, 438(17 November), 310-317.
- Pauly, D., 2005: Rebuilding fisheries will add to Asia's problems. *Nature*, **433**(**7025**), 457-457.
- Peraza, S., C. Wesseling, A. Aragon, R. Leiva, R.A. García-Trabanino, C. Torres, K. Jakobsson, C.G. Elinder, and
   C. Hogstedt, 2012: Decreased kidney function among agricultural workers in El Salvador. *American Journal of Kidney Diseases*.
- Perch, L., 2011: Working Paper 79, Brasilia, International Policy Centre for Inclusive Growth. 'Mitigation of what
   and by what? Adaptation by Whom and for Whom? Dilemmas in delivering for the Poor and the Vulnerable in
   International Climate Policy', Brasilia.
- 40 Perch, L., Forthcoming: Policy background paper: A viable framework for a green economy in Caribbean states –
   41 commissioned by the CARICOM secretariat.
- 42 Perch, L. and R. Roy, 2010: Social policy in the post-crisis context of small island developing states: A synthesis.
   43 United Nations Development Programme (UNDP). International policy centre for inclusive growth (IPC-IG).
- Pereira, R.B. and R. Pereira, 2008: Population health needs beyond ratifying the Kyoto protocol: A look at
   occupational deprivation. *Rural and Remote Health*, 8(927).
- Perez, C., C. Roncoli, C. Neely, and J.L. Steiner, 2007: Can carbon sequestration markets benefit low-income
   producers in semi-arid Africa? potentials and challenges. *Agricultural Systems*, 94(1), 2-12.
- 48 Peskett, L. and O.D. Institute, 2007: *Biofuels, agriculture and poverty reduction*. ODI.
- 49 Petheram, L., K. Zander, B. Campbell, C. High, and N. Stacey, 2010: [] Strange changes': Indigenous perspectives
- of climate change and adaptation in NE Arnhem Land (Australia). *Global Environmental Change*, 20(4), 681 692.
- 52 Petrie, B., 2010: Gender and Climate Change: Regional Report. Executive Summary. Heinrich Boll Foundation,
- 53 Cape Town, South Africa.

- Pfaff, A., S. Kerr, L. Lipper, R. Cavatassi, B. Davis, J. Hendy, and G.A. Sanchez-Azofeifa, 2007: Will buying
   tropical forest carbon benefit the poor? evidence from Costa Rica. *Land use Policy*, 24(3), 600-610.
- Phelan, L., R. Taplin, A. Henderson Sellers, and G. Albrecht, 2011: Ecological viability or liability? insurance
- 4 system responses to climate risk. *Environmental Policy and Governance*, 21(2), 112-130.
- Phelps, J., E.L. Webb, and A. Agrawal, 2010: Does REDD threaten to recentralize forest governance? *Science*,
   328(5976), 312.
- 7 Pielke Jr, R., G. Prins, S. Rayner, and D. Sarewitz, 2007: Lifting the taboo on adaptation. *Nature*, **445**, 8.
- Pierro, R. and B. Desai, 2008: Climate insurance for the poor: Challenges for targeting and participation. *IDS Bulletin*, 39(4), 123-129.
- 10 Pogge, T.W., 2009: *Politics as usual: What lies behind the pro-poor rhetoric*. Polity.
- Pouliotte, J., B. Smit, and L. Westerhoff, 2009: Adaptation and development: Livelihoods and climate change in
   Subarnabad, Bangladesh. *Climate and Development*, 1(1), 31-46.
- 13 Practical Action, 2010: *Poor People's Energy Outlook 2010*, Practical Action, Rugby, UK.
- Pradhan, E.K., K.P. West Jr, J. Katz, S.C. LeClerq, S.K. Khatry, and S.R. Shrestha, 2007: Risk of flood related
   mortality in Nepal. *Disasters*, 31(1), 57-70.
- Quinn, C.H., G. Ziervogel, A. Taylor, T. Takama, and F. Thomalla, 2011: Coping with multiple stresses in rural
   South Africa. *Ecology and Society*, 16(3), 2.
- Rahlao, S., B. Mantlana, H. Winkler, and T. Knowles, 2012: South Africa's national REDD initiative: Assessing the
   potential of the forestry sector on climate change mitigation. *Environmental Science & Policy*, 17, 24-32.
- Raju, S. and R. Chand, 2009: Agricultural risk and insurance in India: Problems and prospects. Agricultural Risk
   and Insurance in India: Problems and Prospects.
- Rathmann, R., A. Szklo, and R. Schaeffer, 2010: Land use competition for production of food and liquid biofuels:
   An analysis of the arguments in the current debate. *Renewable Energy*, 35(1), 14-22.
- Rawlani, A.K. and B.K. Sovacool, 2011: Building responsiveness to climate change through community based
   adaptation in Bangladesh. *Mitigation and Adaptation Strategies for Global Change*, 1-19.
- Ray Bennett, N.S., 2009: Multiple disasters and policy responses in pre and post independence Orissa, India.
   *Disasters*, 33(2), 274-290.
- Reid, P. and C. Vogel, 2006: Living and responding to multiple stressors in South Africa--glimpses from KwaZulu natal. *Global Environmental Change*, 16(2), 195-206.
- Reij, C., G. Tappan, M. Smale, D. Spielman, and R. Pandya-Lorch, 2009: Re-greening the Sahel: Farmer-led
   innovation in Burkina Faso and Niger. *Millions Fed: Proven Successes in Agricultural Development*, 53-58.
- Renaudeau, D., A. Collin, S. Yahav, V. de Basilio, J.L. Gourdine, and R.J. Collier, 2010: Adaptation to tropical
   climate and research strategies to alleviate heat stress in livestock production. *Advances in Animal Biosciences*,
   1(02), 378-379.
- 35 Renton, A., 2009: Suffering the science: Climate change, people, and poverty. Oxfam International.
- 36 Resurreccion, B.P., 2011: The gender and climate debate: More of the same or new pathways of thinking and doing?
- 37 Rice, S.E., C. Graff, J. Lewis, and Brookings Institution. Global Economy and Development, 2006: *Poverty and*
- *civil war: What policymakers need to know.* Global Economy and Development, Brookings Institution.
   Robertson, B. and P. Pinstrup-Andersen, 2010: Global land acquisition: Neo-colonialism or development
- 40 opportunity? *Food Security*, **2**(**3**), 271-283.
- Rocheleau, D.E., B. Thomas-Slayter, and E. Wangari (eds.), 1997: *Feminist political ecology: Global issues and local experience*. Routledge, London.
- Rodima-Taylor, D., 2011: Social innovation and climate adaptation: Local collective action in diversifying
   Tanzania. *Applied Geography*.
- 45 Röhr, U., 2006: Gender and climate change. *Tiempo*, **59**, 3-7.
- Rosenstein-Rodan, P.N., 1943: Problems of industrialisation of eastern and south-eastern Europe. *The Economic Journal*, 53(210/211), 202-211.
- Rosset, P., 2011: Food sovereignty and alternative paradigms to confront land grabbing and the food and climate
   crises. *Development*, 54(1), 21-30.
- Ruel, M.T., J.L. Garrett, C. Hawkes, and M.J. Cohen, 2010: The food, fuel, and financial crises affect the urban and
   rural poor disproportionately: A review of the evidence. *The Journal of Nutrition*, 140(1), 170S-176S.
- 52 Runge, C.F. and B. Senauer, 2007: How biofuels could starve the poor. *Foreign Affairs*, 86:3(3).
- Sabates Wheeler, R., T. Mitchell, and F. Ellis, 2008: Avoiding repetition: Time for CBA to engage with the
   livelihoods literature? *IDS Bulletin*, **39**(4), 53-59.

- 1 Sachs, J., 2006: *The end of poverty: Economic possibilities for our time*. Penguin Group USA.
- Salack, S., B. Muller, A.T. Gaye, F. Hourdin, and N. Cisse, 2012: Multi-scale analyses of dry spells across Niger
   and Senegal. *Science Et Changements planétaires/Sécheresse*, 23(1), 3-13.
- Salick, J. and N. Ross, 2009: Special issue: Traditional peoples and climate change. *Global Environmental Change*, 19(2), 137-190.
- Sallu, S.M., C. Twyman, and L.C. Stringer, 2010: Resilient or vulnerable livelihoods? assessing livelihood dynamics
   and trajectories in rural Botswana. *Ecology and Society*, 15(4), 3.
- 8 Sartore, G.M., B. Kelly, H. Stain, G. Albrecht, and N. Higginbotham, 2008: Control, uncertainty, and expectations
   9 for the future: A qualitative study of the impact of drought on a rural Australian community. *Rural and Remote* 10 *Health*, 8(2008), 950.
- Satterthwaite, D., 2011: How can urban centers adapt to climate change with ineffective or unrepresentative local
   governments? *Wiley Interdisciplinary Reviews: Climate Change*.
- Schipper, E.L.F., 2007: Climate change adaptation and development: Exploring the linkages. *Tyndall Centre for Climate Change Research, UK.*
- Schipper, L. and M. Pelling, 2006: Disaster risk, climate change and international development: Scope for, and
   challenges to, integration. *Disasters*, **30**(1), 19-38.
- Schlenker, W. and D.B. Lobell, 2010: Robust negative impacts of climate change on African agriculture.
   *Environmental Research Letters*, 5, 014010.
- Schmidhuber, J. and F.N. Tubiello, 2007: Climate change and food security special feature: Global food security
   under climate change. *Proceedings of the National Academy of Sciences*, **104(50)**, 19703.
- Schroeder, H., 2010: Agency in international climate negotiations: The case of indigenous peoples and avoided
   deforestation. *International Environmental Agreements: Politics, Law and Economics*, **10(4)**, 317-332.
- 23 Schwartz, J., 2007: A billion dollars later, New Orleans still at risk. *The New York Times*, August 17, 2007.
- 24 Scoones, I., 2009: Livelihoods perspectives and rural development. *The Journal of Peasant Studies*, **36(1)**, 171-196.
- Scoones, I. and Institute of Development Studies, 1998: Sustainable rural livelihoods: A framework for analysis.
   Institute of Development Studies Brighton.
- Semenza, J.C., J.E. McCullough, W.D. Flanders, M.A. McGeehin, and J.R. Lumpkin, 1999: Excess hospital
   admissions during the July 1995 heat wave in Chicago. *American Journal of Preventive Medicine*, 16(4), 269 277.
- Sen, A., 1976: Poverty: An ordinal approach to measurement. *Econometrica: Journal of the Econometric Society*,
   219-231.
- Sen, A., 1981: Ingredients of famine analysis: Availability and entitlements. *The Quarterly Journal of Economics*,
   96(3), 433-464.
- 34 Sen, A.K., 1999: *Development as freedom*. Oxford University Press.
- 35 Sen, A.K., 1985: *Commodities and capabilities*. Oxford University Press, Oxford.
- Seo, S.N., 2010: Is an integrated farm more resilient against climate change? A micro-econometric analysis of
   portfolio diversification in African agriculture. *Food Policy*, **35**(1), 32-40.
- Seo, S.N., R. Mendelsohn, A. Dinar, R. Hassan, and P. Kurukulasuriya, 2009: A Ricardian analysis of the
   distribution of climate change impacts on agriculture across agro-ecological zones in Africa. *Environmental and Resource Economics*, 43(3), 313-332.
- Seo, S.N. and R. Mendelsohn, 2008: Measuring impacts and adaptations to climate change: A structural Ricardian
   model of African livestock management1. *Agricultural Economics*, 38(2), 151-165.
- Shackleton, C.M., S.E. Shackleton, E. Buiten, and N. Bird, 2007: The importance of dry woodlands and forests in
   rural livelihoods and poverty alleviation in South Africa. *Forest Policy and Economics*, 9(5), 558-577.
- Sheridan, S.C., M.J. Allen, C.C. Lee, and L.S. Kalkstein, 2012: Future heat vulnerability in California, part II:
   Projecting future heat-related mortality. *Climatic Change*, 1-16.
- Sirohi, S., 2007: CDM: Is it a 'win–win' strategy for rural poverty alleviation in India? *Climatic Change*, 84(1), 91 110.
- Sissoko, K., H. van Keulen, J. Verhagen, V. Tekken, and A. Battaglini, 2011: Agriculture, livelihoods and climate
   change in the West African Sahel. *Regional Environmental Change*, 11, 119-125.
- Skoufias, E., B. Essama-Nssah, and R.S. Katayama, 2011a: *Too little too late: Welfare impacts of rainfall shocks in rural Indonesia*. World Bank.
- Skoufias, E., M. Rabassa, S. Olivieri, and M. Brahmbhatt, 2011b: The poverty impacts of climate change. *Economic Premise*, (51).

- 1 Skoufias, E., K. Vinha, and H. Conroy, 2011c: The impacts of climate variability on welfare in rural Mexico.
- Slater, R., J. Farrington, and R. and Holmes, 2006: *Linking Agricultural Growth and Social Protection. Inception Report*, Overseas Development Institute, London.
- Slater, R., L. Peskett, E. Ludi, and D. Brown, 2007: Climate change, agricultural policy and poverty reduction-how
   much do we know? *Natural Resource Perspectives*, 109, 1-6.
- Smit, B., I. Burton, R.J.T. Klein, and R. Street, 1999: The science of adaptation: A framework for assessment.
   *Mitigation and Adaptation Strategies for Global Change*, 4(3), 199-213.
- Smit, B. and M.W. Skinner, 2002: Adaptation options in agriculture to climate change: A typology. *Mitigation and Adaptation Strategies for Global Change*, 7(1), 85-114.
- Smith, B., I. Burton, R.J.T. Klein, and J. Wandel, 2000: An anatomy of adaptation to climate change and variability.
   *Climatic Change*, 45(1), 223-251.
- Smith, D. and J. Vivekananda, 2009: Climate change, conflict and fragility. *Understanding the Interlinkages,* Shaping Effective Responses.London: International Alert.
- Smith, J.B., T. Dickinson, J.D.B. Donahue, I. Burton, E. Haites, R.J.T. Klein, and A. Patwardhan, 2011:
   Development and climate change adaptation funding: Coordination and integration. *Climate Policy*, 11(3), 987 1000.
- Smithers, J. and A. Blay-Palmer, 2001: Technology innovation as a strategy for climate adaptation in agriculture.
   *Applied Geography*, 21(2), 175-197.
- Smithers, J. and B. Smit, 1997: Human adaptation to climatic variability and change. *Global Environmental Change*, 7(2), 129-146.
- Solomon, S., G.K. Plattner, R. Knutti, and P. Friedlingstein, 2009: Irreversible climate change due to carbon dioxide
   emissions. *Proceedings of the National Academy of Sciences*, **106(6)**, 1704.
- Sovacool, B.K., 2012: Perceptions of climate change risks and resilient island planning in the Maldives. *Mitigation and Adaptation Strategies for Global Change*, 1-22.
- Sovacool, B.K., A.L. D'Agostino, H. Meenawat, and A. Rawlani, 2012: Expert views of climate change adaptation
   in least developed Asia. *Journal of Environmental Management*, 97, 78-88.
- Sowers, J., A. Vengosh, and E. Weinthal, 2011: Climate change, water resources, and the politics of adaptation in
   the Middle East and North Africa. *Climatic Change*, **104(3)**, 599-627.
- Springate-Baginski, O., O.W. Springate-Baginski, and E. Wollenberg, 2010: *REDD*, forest governance and rural
   *livelihoods: The emerging agenda*. Cifor.
- Stain, H.J., B. Kelly, V.J. Carr, T.J. Lewin, M. Fitzgerald, and L. Fragar, 2011: The psychological impact of chronic
   environmental adversity: Responding to prolonged drought in remote Australian communities. *Social Science & Medicine*.
- Stain, H.J., B. Kelly, T.J. Lewin, N. Higginbotham, J.R. Beard, and F. Hourihan, 2008: Social networks and mental
   health among a farming population. *Social Psychiatry and Psychiatric Epidemiology*, 43(10), 843-849.
- Stern, N., 2009: Managing climate change and overcoming poverty: Facing the realities and building a global
   agreement. *Lecture Columbia University, New York*, 21.
- 38 Stern, N.H., 2007: *The economics of climate change: The stern review*. Cambridge Univ Press.
- Stringer, L.C., J.C. Dyer, M.S. Reed, A.J. Dougill, C. Twyman, and D. Mkwambisi, 2009: Adaptations to climate
   change, drought and desertification: Local insights to enhance policy in southern Africa. *Environmental Science* & *Policy*, **12(7)**, 748-765.
- Sulser, T.B., B. Nestorova, M.W. Rosegrant, and T. van Rheenen, 2011: The future role of agriculture in the Arab
   region's food security. *Food Security*, 3, 23-48.
- Sumner, A., 2010: Global poverty and the new bottom billion: What if Three quarters of the world's poor live in
   Middle income countries? *IDS Working Papers*, 2010(349), 01-43.
- Sumner, A., A. Suryahadi, and N. Thang, 2012: POVERTY AND INEQUALITIES IN MIDDLE-INCOME
   SOUTHEAST ASIA.
- Swallow, B. and R. Meinzen-Dick, 2009: Payment for environmental services: Interactions with property rights and
   collective action. *Institutions and Sustainability*, 243-265.
- Syvitski, J.P.M., A.J. Kettner, I. Overeem, E.W.H. Hutton, M.T. Hannon, G.R. Brakenridge, J. Day, C. Vörösmarty,
   Y. Saito, and L. Giosan, 2009: Sinking deltas due to human activities. *Nature Geoscience*, 2(10), 681-686.
- Tacoli, C., 2009: Crisis or adaptation? migration and climate change in a context of high mobility. *Environment and Urbanization*, 21(2), 513-525.

- Tanner, T., A. Hassan, K.M.N. Islam, D. Conway, R. Mechler, A. Ahmed, and M. Alam, 2007: ORCHID: Piloting
   climate risk screening in DFID Bangladesh. *Research Report. Institute of Development Studies, University of Sussex, Brighton.*
- Tennant, W.J. and B.C. Hewitson, 2002: Intra seasonal rainfall characteristics and their importance to the seasonal
   prediction problem. *International Journal of Climatology*, 22(9), 1033-1048.
- Terry, G., 2009: No climate justice without gender justice: An overview of the issues. *Gender & Development*,
   17(1), 5-18.
- 8 Thébaud, B. and S. Batterbury, 2001: Sahel pastoralists: Opportunism, struggle, conflict and negotiation. A case
   9 study from eastern niger. *Global Environmental Change*, 11(1), 69-78.
- Thomas, D.S.G., C. Twyman, H. Osbahr, and B. Hewitson, 2007: Adaptation to climate change and variability:
   Farmer responses to intra-seasonal precipitation trends in South Africa. *Climatic Change*, 83(3), 301-322.
- Thornton, P.K., P.G. Jones, T. Owiyo, R.L. Kruska, M. Herrero, V. Orindi, S. Bhadwal, P. Kristjanson, A.
   Notenbaert, and N. Bekele, 2008: Climate change and poverty in Africa: Mapping hotspots of vulnerability.
   *African Journal of Agriculture and Resource Economics*, 2(1), 24-44.
- Thornton, P., M. Herrero, A. Freeman, O. Mwai, E. Rege, P. Jones, and J. McDermott, 2007: Vulnerability, climate
   change and livestock–research opportunities and challenges for poverty alleviation. *SAT eJournal Ejournal*.
   *Icrisat. Org*, 4(1), 1-23.
- Thurlow, J., T. Zhu, and X. Diao, 2009: *The impact of climate variability and change on economic growth and poverty in Zambia*. International Food Policy Research Institute (IFPRI).
- Tompkins, E.L., M.C. Lemos, and E. Boyd, 2008: A less disastrous disaster: Managing response to climate-driven
   hazards in the Cayman Islands and NE Brazil. *Global Environmental Change*, 18(4), 736-745.
- Trostle, R., D. Marti, S. Rosen, and P. Wescott, 2011: Why have food commodity prices risen again? *ERS*, USDA,
   *June*.
- Tschakert, P., 2007: Views from the vulnerable: Understanding climatic and other stressors in the Sahel. *Global Environmental Change*, **17(3-4)**, 381-396.
- Tschakert, P., R. Tutu, and A. Alcaro, 2011: Embodied experiences of environmental and climatic changes in
   landscapes of everyday life in Ghana. *Emotion, Space and Society,*.
- Tsosie, R., 2007: Indigenous people and environmental justice: The impact of climate change. University of
   Colorado Law Review, Vol.78, p.1625, 2007.
- Tubiello, F., J. Schmidhuber, M. Howden, P.G. Neofotis, S. Park, E. Fernandes, and D. Thapa, 2008: Climate
   change response strategies for agriculture: Challenges and opportunities for the 21st century. *A-Griculture and Rural Development Discussion Paper*, 42.
- UN, 1995: The Copenhagen Declaration and Programme of Action: World Summit for Social Development 6-12
   March 1995, United Nations Department of Publications, New York, N.Y., USA, .
- UN Habitat, 2010: State of the World's Cities 2010/2011 Cities for all: Bridging the Urban Divide, Earthscan,
   London and Sterling, V.A.
- UNCCD, 2011: Desertification: A Visualsynthesis, United Nations Convention to Combat Desertification, Bonn,
   Germany.
- 39 UNDP, 1990: Human Development Report 1990, United Nations Development Program, New York, NY.
- 40 UNDP, 2011a: Human Development Report 2011. Sustainability and Equity: A Better Future for all., UNDP, New
   41 York.
- 42 UNDP, 2011b: Towards an 'Energy Plus' Approach for the Poor: A Review of Good Practices and Lessons Learned,
   43 UNDP.
- UNDP (United Nations Development Programme), 2007: *Human Development Report 2007/08*. Palgrave
   Macmillan, New York.
- 46 UNFPA, 2009: State of World Population, 2009. Facing a Changing World: Women, Population, and Climate',
   47 United Nations Population Fund.
- 48 UNICEF, 2010: UNICEF Humanitarian Action: Partnering for Children in Emergencies, United Nations Children's
   49 Fund, New York, N.Y., USA.
- 50 UNICEF, 2011: The State of the World's Children 2011: Adolescence an Age of Opportunity, United Nation's
   51 Children Fund, New York, N.Y., USA.
- 52 United States. Congress. Office of Technology Assessment, 1986: Continuing the commitment: Agricultural
- 53 development in the Sahel. In:

1	UNRISD, 2010: Combating Poverty and Inequality: Structural Change, Social Policy and Politics, UNRISD/UN
2	Publications, Geneva.
3	Ürge-Vorsatz, D. and S. Tirado Herrero, 2012: Building synergies between climate change mitigation and energy
4	poverty alleviation. Energy Policy.
5	Urwin, K. and A. Jordan, 2008: Does public policy support or undermine climate change adaptation? exploring
6	policy interplay across different scales of governance. <i>Global Environmental Change</i> , <b>18</b> (1), 180-191.
7	Usman, M.T. and C. Reason, 2004: Dry spell frequencies and their variability over southern Africa. <i>CLIMATE</i>
8	<i>RESEARCH.</i> , <b>26</b> ( <b>3</b> ), 199-211.
9	Van Dam, C., 2011: Indigenous territories and REDD in Latin America: Opportunity or threat? Forests, 2(1), 394-
10	414.
11	Van Noordwijk, M., 2010: Climate change, biodiversity, livelihoods and sustainability in Southeast Asia. In Moving
12	Forward: Southeast Asia Perspectives on Climate Change and Biodiversity. Edited by Sajise PE, Ticsay MV,
13	Saguiguit GC.Laguna (Philippines) and Singapore: Southeast Asian Regional Center for Graduate Study and
14	Research in Agriculture and (TRUNCATED), 55-83.
15	Vandemoortele, J., 2009: The MDG conundrum: Meeting the targets without missing the point. <i>Development Policy</i>
16	<i>Review</i> , <b>27</b> (4), 355-371.
17	Vandentorren, S., P. Bretin, A. Zeghnoun, L. Mandereau-Bruno, A. Croisier, C. Cochet, J. Ribéron, I. Siberan, B.
18	Declercq, and M. Ledrans, 2006: August 2003 heat wave in France: Risk factors for death of elderly people
19	living at home. The European Journal of Public Health, <b>16(6)</b> , 583-591.
20	Verchick, R.M., 2010: Facing catastrophe: Pro-environmental action in a post-Katrina world. Harvard University
21	Press, Cambridge, Mass., USA.
22	Von Braun, J. and A. Ahmed, 2008: <i>High food prices: The what, who, and how of proposed policy actions</i> .
23	International Food Policy Research Institute Washington, DC.
24	Von Braun, J., R.S. Meinzen-Dick, and I.F.P.R. Institute, 2009: Land grabbing" by foreign investors in developing
25	countries: Risks and opportunities. International Food Policy Research Institute Washington, DC.
26	Wang, J., R. Mendelsohn, A. Dinar, J. Huang, S. Rozelle, and L. Zhang, 2009: The impact of climate change on
27	china's agriculture. Agricultural Economics, <b>40(3)</b> , 323-337.
28	Wassmann, R., S. Jagadish, K. Sumfleth, H. Pathak, G. Howell, A. Ismail, R. Serraj, E. Redona, R. Singh, and S.
29	Heuer, 2009: Regional vulnerability of climate change impacts on Asian rice production and scope for
30 21	adaptation. Advances in Agronomy, <b>102</b> , 91-133.
31	Wheeler, D., 2011: <i>Quantifying vulnerability to climate change: Implications for adaptation assistance</i> . Center for
32 33	Global Development. White, B. and A. Dasgupta, 2010: Agrofuels capitalism: A view from political economy. <i>The Journal of Peasant</i>
33 34	Studies, <b>37(4)</b> , 593-607.
34 35	WHO (World Health Organization), 2006: Fuel for Life: Household Energy and Health, World Health Organization,
35 36	Geneva.
30 37	WHO (World Health Organization) and UNDP (United Nations Development Programme), 2009: the Energy
38	Access Situation in Developing Countries, UNDP.
39	Williams, M., 2010: Economic development and the triple Crisis—Gender equality betwixt and between: The impact
40	of the economic, climate and food crises on Women's empowerment and wellbeing. Paper prepared for the
41	ninth commonwealth Women's affairs ministers meeting on gender issues in economic crisis, recovery and
42	beyond: Women as agents of transformation. Commonwealth Secretariat, Bridgetown, Barbados.
43	Wolf, J., W.N. Adger, I. Lorenzoni, V. Abrahamson, and R. Raine, 2010: Social capital, individual responses to heat
44	waves and climate change adaptation: An empirical study of two UK cities. <i>Global Environmental Change</i> ,
45	<b>20</b> (1), 44-52.
46	World Bank, 2001: The World Development Report, 2000-01: Attacking Poverty. Oxford University Press;
47	Washington DC: World Bank., New York.
48	World Bank, 2010: World Development Report 2010: Development and Climate Change, World Bank, Washington,
49	D.C., USA.
50	World Bank, 2012: World Development Report 2012: Gender Equality and Development, World Bank, Washington
51	D.C.
52	Xu, J., R.E. Grumbine, A. Shrestha, M. Eriksson, X. Yang, Y. Wang, and A. Wilkes, 2009: The melting Himalayas:
53	Cascading effects of climate change on water, biodiversity, and livelihoods. Conservation Biology, 23(3), 520-
54	530.

- Yohe, G.W., Lasco, R.D., Ahmad, Q.K., Arnell, N.W., Cohen, S.J., Hope, C., Janetos, A.C., and Perez, R.T., 2007:
   Perspectives on climate change and sustainability. Climate change 2007: Impacts, adaptation and vulnerability.
   contribution of working group II to the fourth assessment report of the intergovernmental panel on climate
- change. In: [M.L. Parry, O.F. Canziani, J.P. Palutikof, P.J. van der Linden and C.E. Hanson, (ed.)]. pp. 811-841.
  Zhou, G., N. Minakawa, A.K. Githeko, and G. Yan, 2004: Association between climate variability and malaria
- epidemics in the East African highlands. Proceedings of the National Academy of Sciences of the United States
   of America, 101(8), 2375.
- Ziervogel, G., S. Bharwani, and T.E. Downing, 2006: Adapting to climate variability: Pumpkins, people and policy.
   In: Proceedings of Natural resources forum, pp. 294-305.
- Ziervogel, G., M. Shale, and M. Du, 2010: Climate change adaptation in a developing country context: The case of
   urban water supply in Cape Town. *Climate and Development*, 2(2), 94-110.
- Zoomers, A., 2010: Globalisation and the foreignisation of space: Seven processes driving the current global land
   grab. *The Journal of Peasant Studies*, **37(2)**, 429-447.
- 14

Table 13-1: Progress toward the MDGs,	globally and at the country level.

MDG	GLOBAL MDG PROGRESS				COUNTRY-LEVEL MDG PROGRES			
	Improvement since 1990? *1	Distance progressed to Goal (100% = goal attained) *2	On Track? *1	Faster Progress? (2003-2008 compared to 1990- 2001/12) *3	Percent of countries making progress on targets *4	on track	Percent countries on track *2	Faster Progress? (2003-2008 compared to 1990- 2001/12) *3
Poverty	Y	80	Y	Y	63	49	47	51
Undernourishment	Y	77	Ν	Ν	55	34	25	-
Primary Education	Y	90	Ν	Y	75	46	55	35
Gender Equality **	Y	96	Y	N	61	55	89/82**	46
Child Mortality	Y	69	Ν	Y	95	38	36	32
Maternal Mortality	Y	57	Ν	Y	83	19	30	-
Drinking Water	Y	88	Y	N	73	49	66	34

Source: Kenny and Sumner 2011 (\*1 Kenny and Sumner (2011); \*2 World Bank (year?); \*3 Fukuda-Parr and Greenstein (year?); \*4 Leo and

\*\* Gender equality for primary and secondary education, respectively.

Table 13-2: Types of social protection.

Time frame	Social protection category	Social protection instruments	Role in crises and climate change adaptation
Short-term	Asset protection (social assistance)	<ul> <li>Social service provision</li> <li>Basic social transfers (food/cash)</li> <li>Pension and disability schemes</li> </ul>	<ul> <li>Provides immediate protection and relief from poverty and deprivation</li> <li>Protects the most vulnerable to climate risks</li> </ul>
	Prevention of asset erosion (insurance and diversification mechanisms)	<ul> <li>Safety nets</li> <li>Social transfers</li> <li>Public works programmes</li> <li>Livelihood diversification</li> <li>Weather-indexed crop insurance</li> </ul>	<ul> <li>Prevents damaging coping strategies as a result of risks to weather-dependent and climate- sensitive livelihoods</li> </ul>
Hender Building adaptive capacity	Asset promotion (economic opportunities)	<ul> <li>Access to credit</li> <li>Asset transfers/protection</li> <li>Starter packs (drought/flood-resistant)</li> </ul>	<ul> <li>Promotes resilience through livelihood diversification and security to withstand climate- related shocks</li> <li>Promotes opportunities arising from climate change</li> </ul>
↓ <sup>⊥⊥</sup> Long-term	Transformation (addressing underlying social vulnerabilities)	<ul> <li>Promotion of minority rights</li> <li>Anti-discrimination campaigns</li> <li>Social funds</li> </ul>	<ul> <li>Transforms social relations to combat discrimination underlying social and political vulnerability</li> </ul>

Adapted after Arnall (2010) and Davies (2009).

Figure 13-1: Global distribution of poverty (MPI) as a world map, with other poverty measures (under construction).

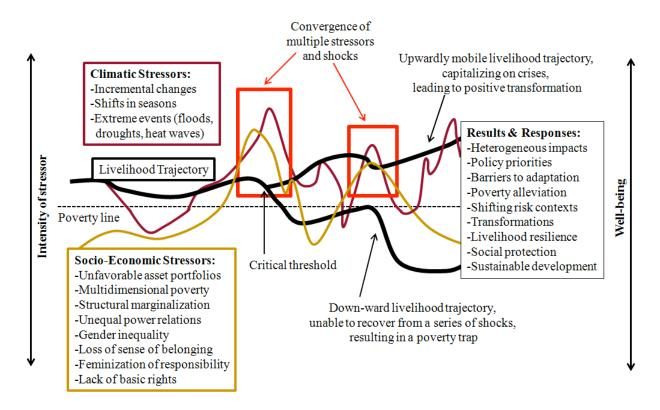


Figure 13-2: Livelihood dynamics under increasing frequency and severity of climatic stressors combined with unequally distributed socio-economic stressors, leading to differential trajectories.

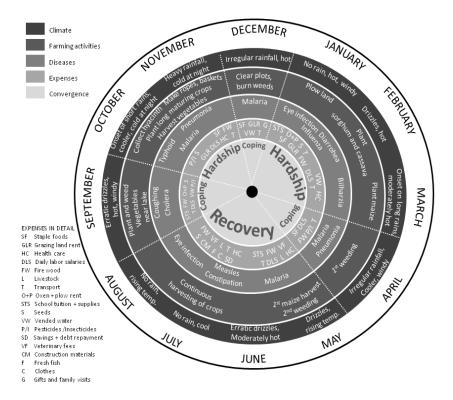
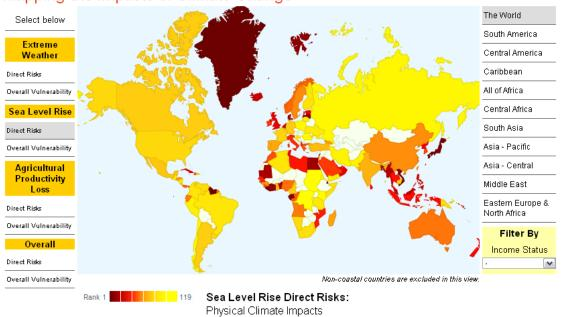


Figure 13-3: Wheel of hardship (in color in later version). Source: Gabrielsson et al. (2012).



## Mapping the Impacts of Climate Change

Figure 13-4: Map from Wheeler's dataset. Direct risks from sea level rise (without adaptive responses). http://www.cgdev.org/section/topics/climate\_change/mapping\_the\_impacts\_of\_climate\_change